# 2022 Biloxi Shuckers MEDIA GUIDE




TABLE OF CONTENTS			
Front Office		Lineups and Streaks	113
Front Office Directory	2	Miscellaneous Stats	114-115
Ownership and Management	3	Awards	115
Sales, Community, Marketing and Retail	4-5	Standings	116
Communications and Creative	6		
Stadium Operations	7	Opponents	
Spectra by Comcast-Spectacor	7	Birmingham Barons	118
Administration/Outreach	8	Chattanooga Lookouts	119
Shuckers Name, Logo, Marks and Mascot	9-10	Mississippi Braves	120
MGM Park	11-12	Montgomery Biscuits	121
Spectra Food Services & Hospitality	13	Pensacola Blue Wahoos	122
. ,		Rocket City Trash Pandas	123
The Shuckers		Tennessee Smokies	124
Manager Mike Guerrero	16	Southern League	125
Coaching Staff	16-17	Southern League Hall of Fame	125
Training Staff	17	· ·	
Players	18-72	Shuckers History	
Photo Roster	73-74	All-Time Roster	126-127
40-Man Roster	75	Numerical Roster	128-129
		Single-Season Highs and Lows	130
Media Information		Single-Season Individual Records	131-134
Credentials	76	The Last Time It Happened	135
Media Regulations	77	Batting Leaders	136
Biloxi Shuckers Radio Network	78	Pitching Leaders	137
Media Outlets	79	Career Batting/Pitching Leaders	138
Social Media	80	Single-Game Records	139
Pre-Game Field Schedule	81	Year-by-Year Results	140
Ground Rules	82	Attendance	140
Baseball Terms of Interest	83-84	Opening Day/Home Opener Lineups	141
Medical Glossary	85-86	Monthly Records	142
Pace of Game Regulations	87-90	All-Time Doubleheaders	143
-		All-Time Complete Games	143
Milwaukee Brewers		All-Time Multi-Home Run Games	143
Milwaukee Brewers Directory	92	Home Run Records	144
Minor League Affiliate History	93	Hitting, On-Base & Scoreless Streaks	145

Milwaukee Brewers Directory	92	Home Run Records	144
Minor League Affiliate History	93	Hitting, On-Base & Scoreless Streaks	145
Nashville Sounds(Triple-A)	94	All-Star Game Appearances	146
Wisconsin Timber Rattlers (High-A)	95	Year-By-Year Awards	147-148
Carolina Mudcats (Single-A)	96	All-Time Robin Yount Winners	148-149
AZL Brewers (Rookie)	97-98	Postseason History	150-155
DSL Brewers (Rookie)	99-100	This Date in Shuckers History	156-182
2021 Minor League Award Winners	101-102	MGM Park Firsts	182-183
Organizational Leaders	103	Shuckers Firsts	183-184
2020-2021 Draft Picks	104	The Inaugural Season	185-188
Single-Season Records	104		
MLB Pipeline Top 30	104	Biloxi Pro Baseball	
		Biloxi/Gulfport Professional Baseball	190-191

2021 In Review Gulfport-Biloxi Sand Crabs 192 Final Statistics 106 Jackie Robinson In Biloxi 193 Day-By-Day 107-108 Biloxi Dodgers (Southern Negro League) 194 Transactions Biloxi/Gulfport Spring Training 109 195 Highs and Lows 110-111

Batting The 2022 Biloxi Shuckers Media and Information Guide was designed, written, and edited by the Shuckers media relations department.

Special thanks to the Albuquerque Isotopes, Milwaukee Brewers front office staff and the 2022 Brewers Media Guide for vital contributions.

Statistical information provided by Major League Baseball Advanced Media, Baseball Reference and the Elias Sports Bureau. Photos provided by Mike Krebs, Brian Pearse, AJ Williams, Stephen Mauthe, Benton Reed, Tim Isbell (Sun Herald), Getty Images, WLOX, Southern League, Southern League teams, ESPN Digital Media, Pensacola News Journal, Blackfoot Media, the Carolina Mudcats and the Wisconsin Timber Rattlers . Archival photos courtesy Gary Higginbotham, Paul Jermyn and Ray Bellande.

The 2022 Shuckers Media and Information Guide was published with all information current through 4/2/2022. For updates and additional information, please contact Garrett Greene at ggreene@biloxishuckers.com.

2021 in Review

	FRONT OFFICE DIRECTOR
Ownership	
President	
General Manager	
Assistant General Manager	Trevor Matife
Sales	T. 11
Ticket Operations Coordinator	
Corporate Partnerships Coordinator	
Membership Services Executive	
Account Executive	
Account Executive	
Sales Trainee	Macon McCarte
Business Operations Retail Manager	Voronica Wrigh
Netali Mariagei	veronica vvrign
COMMUNITY	
Community Relations Manager	Allyson Stato
Communications/Marketing	0 "0
Media Relations Manager and Broadcaster	
Creative Services Manager	
Marketing Coordinator	
Marketing Consultant	
Creative Services/Promotions Trainee	
Creative Services Trainee	
Media Relations and Broadcast Assistant	I homas Zinzarelli
Stadium/Field Operations	Diago Conhag Davesanilla
Stadium Operations Manager	
Head Groundskeeper	
Home Clubhouse Manager	
/isiting Clubhouse Manager	Colby Reve
SPECTRA BY COMCAST SPECTACOR	D. I.I. W II.
General Manager	
Executive Chef	Edwin Medina Mirand
Administration	
Administrative Services Manager	
Accounting Manager	Pam Hendrickso
Dutreach	

### MGM PARK

105 Caillavet Street Biloxi, MS 39530 Hours of Operation: M-F, 9:00 am - 5:00 pm 228-233-3465 info@biloxishuckers.com www.biloxishuckers.com

# SHUCKERS SHOP

105 Caillavet Street Biloxi, MS 39530

Hours of Operation: M-F, 10:00 am - 5:00 pm during offseason (enter through main gate on northeast side of MGM Park). Select Saturdays and open during all Shuckers home games. Call for special holiday hours. 228-271-3471

2

vwright@biloxishuckers.com www.shuckers.milbstore.com

# **MGM PARK**

An MGM Resorts Entertainment Destination

### Box Office

105 Caillavet Street (Northeast corner of MGM Park) Biloxi, MS 39530

Hours of Operation: M-F, 10:00 am - 5:00 pm. Saturdays and Sundays during home games, 11:00 am - first pitch.

Group or Ticket Packages: 228-233-3465 tickets@biloxishuckers.com

tickets@biloxishuckers.com www.biloxishuckers.com/tickets

### KEN YOUNG, OWNER



Ken Young has presided over the Biloxi Shuckers organization since its inception, overseeing their move from Huntsville at the end of the 2014 season and their eventual relocation to MGM Park in 2015

Young has been in the recreation and facility industry for over four decades since graduating from Penn State University in 1972 with a Bachelor of Science in Food Service and Housing Administration. Since 1985, Young has owned a number of food service companies specializing in arena and stadium business. In addition to the Shuckers organization, Young presides over the Norfolk Tides (Orioles Triple-A), Albuquerque Isotopes (Rockies Triple-A), Bowie Baysox (Orioles Double-A), and the Norfolk Admirals, AHL affiliate of the Tampa Bay Lightning.

Young, who is a native of Philadelphia, now resides in Tampa and has been very active in community affairs. He has been Chairman of the licensing committee for the Outback Bowl since its beginning in 1986. He has also been on the Board of Trustees of Minor League Baseball since 1996. In 2002, Penn State University gave him the honor of Alumni Fellow.

# HUNTER REED, GENERAL MANAGER



Hunter enters his sixth season with the Shuckers in 2022 and fifth as the team's General Manager. Prior to joining the Shuckers, he worked 12 seasons for the Appalachian League's Greeneville Astros and ten as the Assistant General Manager. Previously, Hunter served as the Director of Marketing and Media Relations for the Astros during 2006 and worked as an operations assistant during the 2005 season. Hunter's experience also included the classroom, serving as adjunct faculty at East Tennessee State University, teaching sports marketing and public relations courses.

Hunter received his B.S. (2001) and M.A. (2005) in Sport Management from East Tennessee State University in Johnson City, TN. He was active in the community and served as the President of the Kiwanis Club of Greeneville and is a member of the club here in Biloxi. He is also part of the Gulf Coast Business Council and Emerging Executive Initiative. Hunter and his wife Sabrina are both natives of east Tennessee and proud parents to their daughter, Delaney. The Reed family lives in Ocean Springs.

# TREVOR MATIFES, ASSISTANT GENERAL MANAGER



Trevor begins his eighth season with the Shuckers in 2022 and fifth as Assistant General Manager. In his first three seasons with the Shuckers, Trevor served as the Director of Stadium Operations. Prior to the Shuckers, Trevor served as the Stadium Operations Assistant with the Pensacola Blue Wahoos. He also spent a year working for the Kansas City T-Bones of the American Association.

Trevor graduated from the University of Saint Mary with a Sport Management degree and is originally from Alton, Illinois. In his free time, he enjoys watching St. Louis Cardinals baseball and Blues hockey.



### JOHNNY TRIBBETT, TICKET OPERATIONS COORDINATOR



2022 will be Johnny's second with the Shuckers as the Ticket Operations Coordinator. Before coming to Biloxi, Johnny worked for the Fort Myers Miracle (now known as the Fort Myers Mighty Mussels) as a game day box office seller and the Rocky Mountain Vibes as the assistant box office and merchandise manager. He also worked at the Baltimore Orioles Spring Training site as the box office supervisor and Minnesota Twins Spring Training site as the game day operations assistant .

A 2018 graduate of Florida Gulf Coast University with a B.S. in sport management, Johnny studied abroad in Auckland, New Zealand for half a year learning about the differences between how sports are perceived in New Zealand and the U.S. In his free time, Johnny likes to "attempt" to play golf, travel the

world and visit all different sporting events throughout the country.

His favorite teams are the Chicago Cubs, LA Lakers (more specifically whatever team Lebron James is on), and the Denver Broncos

# CHRIS, PHARIS CORPORATE PARTNERSHIPS COORDINATOR



Chris begins his first year with the Shuckers organization as the Corporate Partnerships Coordinator.

Prior to his time on the coast. Pharis served as the Assistant Director of Athletic Communications at West Virginia University. At West Virginia, Pharis was the primary media contact for the WVU women's soccer and wrestling teams. Additionally, he assisted in the communication and promotion efforts of the Mountaineer football program.

Pharis has also served as the Assistant Director of Media Relations at USA Baseball, where he led all communication efforts for the 12U, 15U, and 18U Baseball National Teams. He was the primary media contact for the record-breaking 18U National Team at the 2018 COPABE Pan-American Championships

and the 12U National Team at the 2019 WBSC U-12 World Cup. Pharis also oversaw all publicity efforts for USA Baseball's identification events, including the National Team Championships in Arizona and Florida and the Futures Invitational.

The Mill Creek, West Virginia, native graduated from WVU in 2016 with a Bachelors degree in sport management and minors in business administration and communication studies. He obtained his master's degree in communication studies with an emphasis in corporate and organizational communication from West Virginia University in 2018.

### JOSHUA HOOK, MEMBERSHIP SERVICES COORDINATOR



Josh joins the Shuckers organization in 2022 as the Membership Services executive. He spent the previous 10 years in sales and as an account manager in the medical field and auto industry.

A native of Indiana, Josh grew up in Tennessee and served six years as a Combat Medic with the 101st Airborne Division and Tennessee National Guard with a deployment to Afghanistan. Josh holds a Bachelors and Masters degree in history from Southern New Hampshire University with a background in baseball history and military history.

In his free time, Josh loves spending time with his wife and two boys and cheering on the Tennessee Titans and Boston Red Sox.

# ZACH CARDENEZ, ACCOUNT EXECUTIVE



2022 is Zachary's first season with the Shuckers. He graduated from the University of Southern Mississippi with a B.A. in Communications and a minor in Spanish in December 2021.

Born and raised in Biloxi, Mississippi, Zachary has spent time in New York City working for multiple fashion houses as a design intern.

His favorite sports teams are the Atlanta Braves, the New Orleans Saints, and whoever Odell Beckham Jr. is playing for. In his free time, he enjoys designing clothes, painting, watching sports, and going to concerts with his friends

2022 Bil OXI SHUCKERS 4

Opponents

20:

### MASON FITZPATRICK, ACCOUNT EXECUTIVE



Mason joins the Shuckers for his first year as an Account Executive for the 2022 season.

Mason recently graduated from Central Michigan University with a B.A. in Sports Management and a minor in Business Administration. Originally from Fowler, Michigan, Mason enjoys watching sports and spending time outdoors in his free time. He's a fan of the Michigan Wolverines, Detroit Tigers and Detroit Lions.

# MACON McCarter, Sales Trainee



Macon joins the Shuckers staff in 2022 as a Sales Trainee. Macon will be graduating from The University of West Florida in May 2022 with a B.A. in Sport Management and a minor in Finance.

Originally from Dallas, he enjoys watching sports, the outdoors, and trying new foods. He's a fan of the 2019 Division II National Champion West Florida Argonauts, Dallas Cowboys, Dallas Mavericks, Dallas Stars, and Texas Rangers.

# ALLYSON STATON, COMMUNITY RELATIONS MANAGER

### COMMUNITY RELATIONS



Allyson begins her first season with the Shuckers as the new Community Relations Manager. Prior to coming to Biloxi, Allyson worked for VisitHattiesburg as the Communications Coordinator and Communications Intern, assisting with community programs and initiatives while maintaining relationships with local partners.

Originally from Springfield, Illinois, Allyson graduated from The University of Southern Mississippi in 2020 with a Bachelor's degree in Public Relations. She also received her Master's degree in Public Relations and Advertising, specializing in entertainment and sports, from the University of Southern California in December.

In her free time, Allyson likes to travel and experience different places and cultures. You can find her cheering for the Boston Red Sox, Los Angeles Dodgers, and whoever is playing the Dallas Cowboys.

### PAIGE BELL, MARKETING COORDINATOR





Paige starts her first year with the Shuckers as the new Marketing Coordinator. Prior to her job with the Shuckers, Paige managed the Ole Miss Hockey Clubs Social Media and also provided marketing strategies.

Although Paige is a Louisiana native, she was always a Rebel at heart. She followed her fathers footsteps and attended The University of Mississippi where she received a B.S in Integrated Marketing Communications, with a specialization in Social Media. While at Ole Miss, Paige served as a Diamond Girl for the baseball team.

In her free time, Paige enjoys traveling, singing and playing guitar. Her favorite sports teams are the New Orleans Saints, anything Ole Miss, and the Nashville Predators.

# VERONICA WRIGHT, RETAIL MANAGER

RETAIL



2022 will be Veronica's first season with the Shuckers. Prior to coming to the Shuckers she interned at Roger Dean Chevrolet Stadium (Spring Training site for the Miami Marlins and St. Louis Cardinals) and Coca-Cola Park (home of the Triple-A affiliate for the Philadelphia Phillies) as part of their merchandise team. She then moved on to become the Team Store Manager for the Kansas City Mavericks, the ECHL affiliate of the Calgary Flames.

Veronica graduated from East Stroudsburg University of Pennsylvania with a B.S in Sport Management and minor in Business Management in 2019 and an M.S. in Sport Management in 2021. In her free time she enjoys reading, cooking, and watching Whelen Modified races. Her favorite sports teams to follow

are the New York Mets, Washington Capitals, Cincinnati Bengals, Boston Celtics, and the Philadelphia Union.

# SALES, COMMUNITY RELATIONS, MARKETING, PROMOTIONS & RETAIL

# GARRETT GREENE, MEDIA RELATIONS MANAGER AND BROADCASTER



Garrett begins his fifth season as 'The Voice of the Shuckers' after joining Biloxi in 2018. He has previous experience in the Brewers system, working as the Director of Broadcasting and Media Relations for the Advanced-Rookie Helena Brewers of the Pioneer League in 2017. His first experience with professional baseball came with the St. Paul Saints of the American Association.

Garrett graduated from the University of Texas at Austin in 2013 with a Bachelor of Journalism. He began calling games for the University of Texas softball team as a sophomore and transitioned to calling high school and D-III baseball. Following graduation he stayed in the Austin area, working for 104.9 The Horn as a host, producer and audio engineer while calling Texas high school football, baseball and basketball.

In his free time, he enjoys hiking, playing golf and disc golf and watching sports. His favorite sports teams are the Texas Longhorns, Dallas Cowboys, Dallas Mavericks and, across the pond, Manchester United.

# THOMAS ZINZARELLA, BROADCASTING AND MEDIA RELATIONS ASSISTANT



Thomas Zinzarella begins his first season with the Shuckers' organization as the Media Relations and Broadcast Assistant. He was previously the Director of Broadcasting and Media Relations for the Billings Mustangs in the Pioneer League. Before Biloxi, Thomas was a freelance sports broadcaster calling various sports in New England for College of the Holy Cross, UMass-Lowell, and Merrimack College.

Thomas graduated from Providence College in 2021 with a Bachelor of Arts in Sports Media. During his four years in college, Thomas covered high profiles events such as the Big East Tournament, the NCAA Frozen Four, the New England Patriots, and other college and high school sports in the area. He got his start in baseball as a broadcast intern for two summers in the prestigious Cape Cod Baseball League.

Thomas is a devout Boston Red Sox and New York Giants fan. In his free time, he loves to play golf, visit Cape Cod and watch his beloved Friars basketball team.

# DANIEL CLAPPER, CREATIVE SERVICES MANAGER



Daniel starts this year with the Shuckers as the Ballpark Entertainment Manager. He has previous experience at the Double-A level in baseball at the Altoona Curve, where he worked in production for six seasons. He also worked with television stations in Pennsylvania producing live sports, like football and basketball.

Daniel graduated from Full Sail University in 2017 with a Bachelors of Science in the field of Graphic Design. He attributes his choice in career path and education to the Altoona Curve for giving him his start in sports in 2014.

# ANNA KATE LEBOLD, CREATIVE SERVICES/PROMOTIONS TRAINEE



This will be Anna's first season with the Biloxi Shuckers. In May of 2021, Anna graduated with a B.A. in graphic design from Wittenberg University. She spent the following summer interning for the Champion City Kings, a summer collegiate baseball team based in Springfield, OH that competes in the Prospect League. She enjoys watching baseball and is passionate about sports design. In her free time, Anna likes to oil paint and is working to build a strong portfolio for graduate school.

# DAVID MARCUS, CREATIVE SERVICES AND PROMOTIONS ASSISTANT



David is entering his first season with the Biloxi Shuckers. David graduated from the University of Central Florida in 2016 after studying Broadcast Journalism and Business. In 2017, he received his M.B.A from Florida Atlantic University with a Sport Concentration. He has worked for the Miami Marlins, Miami Dolphins, Houston Astros, and Florida Panthers. David enjoys sports, movies, pop culture, trivia, and reality television competitions.

6 2022 Bil OXI SHUCKERS

# DIANA GRABER DOVENSPIKE, STADIUM OPERATIONS MANAGER



Diana begins her first season with the Shuckers in 2022 as the Stadium Operations Manager. Her prior experience includes working for the Iowa Cubs in Stadium Operations, the Iowa Events Center in Facility Operations and the YMCA of Greater Des Moines in Aquatics. She graduated from the University of Iowa in 2016 and 2019 with a B.S. and Masters, both in Sport and Recreation Management.

Diana originally hails from lowa but definitely prefers the sand to the snow. In her free time she loves traveling, eating good food, and re-watching her favorite movies and TV shows. Her favorite sports teams to follow are the lowa Hawkeyes, the New England Patriots, and the Panamá national soccer team.

# DEBBIE WOODHAM, SPECTRA GENERAL MANAGER

# SPECTRA BY COMCAST SPECTACOR



Debbie has worked alongside the Shuckers front office staff since 2019 in a new role as the Spectra General Manager. She spent the previous seven years as Office Manager for Spectra Food Services at the Birmingham Jefferson Convention Center and has spent the summer months at MGM Park each of the prior four years. Overall, she has 30 years of experience as a Regional Human Resource Manager and General Manager in the Hotel, Food and Hospitality Industry.

She was born in Atlanta, GA and graduated from the University of Alabama in Birmingham. Debbie has two sons, Jeremy and Jason, and a beautiful granddaughter, Alanna, who live in Birmingham.

# EDWIN MEDINA MIRANDA, EXECUTIVE CHEF



Chef Edwin Medina Miranda begins his first full season with the Shuckers and second overall in 2022. He was born and raised in San Juan, Puerto Rico and started in the restaurant industry at 17 as a dishwasher. He worked his way up the ranks until he was promoted to Sous Chef. He ultimately moved to Florida and started in the hotel industry while in the meantime studying to complete a culinary degree.

Chef Edwin graduated with honors from the Orlando Culinary Academy and worked with Master Chef Russell Scott at Ilseworth Country Club. He was a Junior Sous Chef for celebrity chef Todd English at his fine dining restaurant, Blue Zoo, at the Swan and Dolphin Hotel in Disney World Orlando. Chef Edwin has also worked various food and wine events with celebrity chef Michael Mina from Miami.

He became the Executive chef for Spectra in 2021 and has worked throughout his career in fine dining restaurants, banquet kitchens, private functions and helped with Catered events. He is the proud father of two wonderful kids, one boy and one girl.

2022 Biloxi Shuckers 7

Media Information

# LISA TURNER, ADMINISTRATIVE SERVICES MANAGER



Lisa begins her eighth season with the Shuckers in 2022. Prior to the Shuckers, Lisa spent 19 years in Healthcare Administration. Lisa graduated from Mississippi Gulf Coast Junior College with an Associate's Degree in Science and is originally from Gulfport (Orange Grove Area).

In her free time Lisa enjoys spending time with her husband Bobby, her new grandson Huxsyn Gray, and soaking up the sun with family and friends. She enjoys watching fastpitch softball, hockey, and of course, the Brew Crew. Lisa would like to give a shout out to her two children, Katelyn Turner and Matthew Turner, both of whom serve in the National Guard with the 1108th TASMG.

# PAM HENDRICKSON, ADMINISTRATIVE SERVICES MANAGER



Pam comes to Biloxi from Sarasota, FL where she worked as the VP of Accounting in the Property Management business. Pam graduated from Vincennes University in Indiana with a degree in Accounting and Business Administration. Her love of baseball started with being a Chicago White Sox fan from a young age, and her three daughters played fast pitch softball for the Sarasota Obsessed that her and her husband, Carl, coached and managed. Pam's children are grown now and she is blessed to be the grandparent of Wesley, Jade, Bella and Camden, which are now her obsession.

OUTREACH

# BARRY LYONS, BILOXI SHUCKERS AMBASSADOR



The Biloxi Shuckers announced in January of 2017 that Biloxi native Barry Lyons, former Major League Baseball Player for the Dodgers, Angels, White Sox and member of the 1986 World Champion New

York Mets was joining the organization as the team ambassador. Lyons makes appearances on behalf of the organization and serve as a team representative in the community and throughout baseball.

Lyons was born and raised in Biloxi, MS - a 1978 graduate of Biloxi High School and a

1984 graduate of Delta State University. Lyons was drafted by the Mets in 1982 and enjoyed a fourteen-year professional baseball career as a catcher and first baseman. He played a total of seven seasons in Major League Baseball.

After retiring in 1996, Lyons was a manager for three years in Minor League Baseball, two of which were with the Charleston Alley Cats, a Cincinnati Reds Class-A affiliate in Charleston, WV. He later served as a television and radio broadcaster for three years with the Nashville Sounds, Triple-A affiliate of the Pittsburgh Pirates in Nashville, TN.

Lyons moved back to Biloxi in 2002 and began an effort to bring Minor League Baseball to his beloved hometown of Biloxi and the Mississippi Gulf Coast. Lyons also assisted the club in the organizing of Shuckers' Youth Baseball Camps in the summer. Over the past thirty years, he has organized, coached, and directed numerous instructional clinics, camps, teams, and leagues, as well as taught individual private hitting and catching lessons.







8

Front Office

We're Coming!

The Biloxi professional baseball team revealed their identity on November 24, 2014, as the Biloxi Shuckers took center stage during a ceremony inside Biloxi's historic Saenger Theatre.

The team name was selected after nearly 60,000 votes were cast during a month-long "Name the Team" contest yielded six finalists.

A tenacious oyster is the centerpiece of the identity, seen in the club's primary logo and home and alternate caps. The letters "BS" make up the road cap designation. The batting practice cap features the historic Biloxi Lighthouse

resiliently rising above storm waters. Gulf Blue, Sand, Coral and Black make up the club's official colors, paying tribute to the Gulf Coast. The Shuckers are the first professional sports team to use this color combination. The logos and color scheme are seen throughout the home of the Shuckers, MGM Park.




### LOGO CREATORS

The Shuckers' look was brought to life by Brandiose, an industry leader in team identity creation. The development process began in March 2014 when Brandiose's partners Jason Klein and Casey

White met in Biloxi with fans, staff and community members to learn about the stories, history, and personality of Biloxi.

"Biloxi is one of the most resilient cities in America," said Klein. "Our goal is to integrate Biloxi folklore in the Shuckers brand, and to create the most legendary entertainment experience on the Gulf Coast."





Primary Logo



Home Hat Logo



Road Hat Logo



Batting Practice Cap Logo



Alternate Cap Logo

MGM PARK Featured by Southern Living and Forbes as one of the top ballbarks in the country, MGM Park opened its gates for the first time on June 6, 2015. The newest jewel in the Mississippi Gulf Coast's crown combines sports and entertainment perfectly.

providing fans with the ultimate hospitality experience. After more than a decade of efforts, the Mississippi Gulf Coast finally had its Minor League Baseball facility. Located just across Highway 90 from the Gulf of Mexico, MGM Park's capacity is 6,067 and features a boomerang-shaped grandstand, allowing fans to be closer to the action than at most parks. MGM Park's suite level contains eight suites on the first base side and four suites on the third base side. Each suite has outdoor seating for 12 guests and an overall capacity of 20. Party Decks are at each end of the suite level, offering capacity for up to 55 guests. Guests can enjoy the game from patio tables or stadium seating. The Kloud 7 Sky-Box is located between suites 10 and 11, featuring an indoor-outdoor experience, fully stocked cash bar and all-you-can eat buffets. The blue waters of the Mississippi Sound, the inlet of the Gulf in Biloxi, can



also be glimpsed on the horizon from the third base side of the suite level. The backdrop is the majestic Beau Rivage, which has been the state of Mississippi's tallest building since the casino opened on March 16, 1999. MGM Resorts International, the parent company of Beau Rivage and owner of the land on which the ballpark stands holds the naming rights of the ballpark. The name of the ballpark was officially announced on September 24, 2014.

The exact plot of ground designated for the ballpark has a storied history. Biloxi's original resort hotel, the Buena Vista, was located where MGM Park now stands. It had five stories and 200 rooms and was constructed in 1924. Hurricane Camile in 1969 dealt massive damage to the structure and the grand facility never recovered. To commemorate the fact that MGM Park was built on the very site of this grand hotel, the beer garden down the ballpark's third-base line is dubbed the Buena Vista Beer Garden.

MGM Park is the fourth ballpark to ever host professional baseball games in Biloxi. The first was Point Comfort Park, although it was used for just part of the 1908 season by the Gulfport-Biloxi Sand Crabs of the Cotton State League. Biloxi Stadium, which opened in 1928, was the spring training home of the Washington Senators from 1930-1935 and the Philladelphia Phillies in 1938. In 2003, two games were played at Hollis Field, a high school facility, between the Pensacola Pelicans and Baton Rouge River Bats of the independent Southeastern League. None of the three ballparks that hosted professional baseball in the past in Biloxi still stand.

ABOUT BILOXI: Founded in the late 17th century by French explorers, Biloxi has a population of 44 578 and is the home of Keesler Air Force Base. With many wonderful beaches, aolf courses. fishing charters. museums and the iconic Biloxi Lighthouse, Biloxi is the perfect place for friends and families to get away and take a much-needed vacation.



The Shuckers

# **MGM PARK FACTS AND FIGURES**

Owner	City of Biloxi
Tenant	
Groundbreaking	January 24, 2014
Opened	June 6, 2015
Architect	
Builder	Yates Construction
Square Feet	455,000
Home Plate Above Sea Level	21'
Capacity (Baseball)	6,067
Capacity (Concerts)	
Dimensions	LF- 325', GAP - 350', CF- 401', GAP- 350', RF- 325
Plate to backstop	45 feet
Surface	Tifway 419 Bermuda Grass (sand-based with subsurface drainage)

Stadium Features: Located off of Highway 90 and Interstate 110, adjacent to Beau Rivage Resort & Casino, MGM Park is within walking distance of downtown Biloxi and beaches of the Gulf Coast. There are 2,500 hotel rooms in a two-block radius and MGM Park is located three miles from I-10. MGM Park is home to the Biloxi Shuckers, Double-A affiliate of the Milwaukee Brewers, and hosts concerts, festivals, and other outdoor events.

MGM Park Amenities: MGM Park features a tiered Party Patio (The Left Field Terrace) with 4Topps tables and premium seating for up to 100 persons or groups, 12 luxury suites, The Kloud 7 SkyBox with capacity of 75 to 100, two party decks (first base and third base) located on the suite level with capacity of up to 50-75, a grass berm in right center field, one main gate located down the third base line, a center field gate and two entrances on the concourse level. There are two elevators located in MGM Park that are serviceable to all levels.

MGM Park Video Board: The new full color LED right field board was installed in 2021 and is 46' x 32'.

**Box Office:** The Biloxi Shuckers box office is located on the northeast side of MGM Park off of Caillavet Street. There are five ticket windows available in the main box office (North Entrance) located on ground level on the Caillavet Street side.

Seating Arrangement: Section 116 (157 Total Seats), Section 114 (330 Total Seats), Section 112 (330 Total Seats), Section 110 (291 Total Seats), Section 108 (260 Total Seats), Section 106 (224 Total Seats), Section 104 (126 Total Seats), Section 102 (160 Total Seats), Section 100 (148 Total Seats), Section 101 (152 Total Seats), Section 103 (124 Total Seats), Section 105 (225 Total Seats), Section 107 (261 Total Seats), Section 109 (291 Total Seats), Section 111 (330 Total Seats), Section 115 (330 Total Seats), Section 117 (330 Total Seats), Section 119 (163 Total Seats).

Parking: There are two parking garages within approximately 500 feet of the stadium (Beau Rivage garage south of US Highway 90 and hospital garage between Thomas and Reynior Street), along with a third parking garage at the Hard Rock Hotel and Casino. Limited media parking will be available on a first-come, first-served basis on the north side of MGM Park off of Howard Avenue. Media will enter the ballpark on the north entrance.

### **Shuckers Individual Tickets:**

(Game Day Price / Advanced Purchase Price)

\$27 / \$24 Sparklight Club Level \$23 / \$20 Dugout Club Level \$18 / \$15 Home Plate Box Level \$17 / \$14 Dugout Box Level \$15 / \$12 Reserved Level \$8 / \$8 Berm

### **Getting To MGM Park**

From I-10: Exit 46-A to I-110/MS-15 South, then Exit 1-A to merge onto US 90 East/Beach Boulevard. Turn left at Caillayet Street. MGM Park is on the left

12

### Shuckers Ticket Outlets:

MGM Park Box Office - Single Game Tickets (228) 233-3465 (groups and ticket package purchases) www.biloxishuckers.com

Single Game Tickets - www.milb.com/biloxi/tickets

### Physical Address:

MGM Park 105 Caillavet St. Biloxi, MS 39530

# SPECTRA FOOD SERVICES & HOSPITALITY

Concessions and Catering: All food and drinks that are served at MGM Park are provided exclusively by Spectra Food Services, the concessionaire at MGM Park, and no other food distributor, restaurant, etc. is authorized to distribute or sell food and drinks on MGM Park property without the written permission of the Biloxi Shuckers.

A nationally-ranked food service company, Spectra Food Services & Hospitality (www.spectraexperiences.com) is an subsidiary of Comcast-Spectacor, delivering fresh menus, fresh management and fresh ideas to public assembly venues, hotels and casinos throughout the United States and Canada. Spectra by Comcast-Spectacor specializes in food, beverage, merchandise and hospitality services for stadiums, arenas, convention centers, fairgrounds, expo-centers, racetracks, zoos, performing arts centers, amphitheaters, casinos and hotels.

Considered by many as the best-managed and most innovative company in the industry, Spectra by Comcast-Spectacor's results-oriented senior management team has been involved in managing almost every major public assembly facility throughout the United States and Canada, including MGM Park. They are recognized for their attention to outstanding quality service, consistently creating fresh food and concepts, and dedication to providing the finest food services and amenities for all guests.

# Spectra Food Services & Hospitality at MGM Park

Main Phone: (228) 271-3490









### MIKE GUERRERO, MANAGER



Guerrero begins his sixth season as Shuckers manager in 2022. Previously, he spent two seasons as the Brewers First Base Coach and Infield Coach from 2014 to 2015.

Guerrero has managed at every level in the Minor Leagues, going 1313-1153 (.532) over 23 seasons, with all but one season coming with the Milwaukee Brewers organization. Heading into the 2022 season, Mike's 1,313 regular-season wins are the 11th most among active Minor League Managers. He earned his 1,000th career victory on July 14, 2016. Mike was named the 2018 Southern League Manager of the Year, his third overall Manager of Year honor. The skipper led the Shuckers to a franchise best regular-season record of 82-57 in 2019, earning a trip to the Southern League Championship Series for the second consecutive year. Overall, Guerrero has compiled a 315-258 record with the Shuckers, leading the team to a winning record in his first four seasons in charge.

Mike served as Manager for two seasons at Triple-A Nashville in 2012-13 prior to joining the Major League coaching staff. In 2013, he earned the Mike Coolbaugh Award, presented to an individual who

has shown an outstanding baseball work ethic, knowledge of the game and skill in mentoring young players on the field.

Guerrero began his managing career in the Blue Jays organization in 1995 in the Dominican Summer League. He won the 2001 Dominican Summer League championship and qualified for the playoffs five times (1995, 2000, 2001, 2007, 2009). He also gained additional managerial experience in 2008 with the Oahu CaneFires of the Hawaiian Winter League and in 2010 with the Surprise Rafters of the Arizona Fall League. He has also managed in the Dominican Winter League.

The former Minor League infielder spent nine seasons with Milwaukee (1987-92, '94-95) and Kansas City (1993) organizations. He collected a .242 career batting average over nine seasons as a middle infielder.

Mike and his brother, Sandy Guerrero, were born into a baseball family. His father, Epy, was a renowned scout in the Dominican Republic who unearthed over 50 Major League players for the Astros, Yankees, Blue Jays and Brewers. Mike was named after former Major League pitcher Mike Torrez, who was a friend of his father. His uncle, Mario Guerrero, was a Major League infielder with Boston (1973-74), St. Louis (1975), California (1976-77) and Oakland (1978-80).

Mike and his wife Larissa reside in Melbourne, Fla and the couple have two sons, Michael and Daniel. Mike was born in Santo Domingo, DR.

Managing Career Team	Year	Lg Lev	Aff	G	w	L	W-L%
DSL Blue Jays	1995	DSL Rk	TOR	68	44	24	.647
DSL Brewers	1996	DSL Rk	MIL	70	32	38	.457
DSL Brewers	1997	DSL Rk	MIL				
DSL Brewers	1998	DSL Rk	MIL				
DSL Brewers	1999	DSL Rk	MIL				
DSL Brewers	2000	DSL Rk	MIL				
DSL Brewers	2001	DSL Rk	MIL				
DSL Brewers	2002	DSL Rk	MIL				
AZL Brewers	2004	ARIZ Rk	MIL	56	24	32	.429
AZL Brewers	2005	ARIZ Rk	MIL	56	22	34	.393
West Virginia	2006	SALL A	MIL	136	74	62	.544
West Virginia	2007	SALL A	MIL	136	82	54	.603
Brevard County	2008	FLOR A+	MIL	138	66	72	.478
Brevard County	2009	FLOR A+	MIL	127	79	48	.622
Huntsville <sup>*</sup>	2010	SOUL AA	MIL	140	67	73	.479
Huntsville	2011	SOUL AA	MIL	136	64	72	.471
Nashville	2012	PCL AAA	MIL	144	67	77	.465
Nashville	2013	PCL AAA	MIL	144	57	87	.396
Biloxi	2016	SOUL AA	MIL	139	72	67	.518
Biloxi	2017	SOUL AA	MIL	137	71	66	.518
Biloxi	2018	SOUL AA	MIL	148	85*	63	.574
Biloxi	2019	SOUL AA	MIL	149	87*	62	.584
Biloxi	2020	DNP					
Biloxi	2021	AAS AA	MIL	114	45	69	.395
22 Seasons				2466		1153	.532
AA (6 seasons)	- 0040	4.4 0040		963	446	472	.463



Guerrero spent two seasons as a coach with the Brewers in 2014-15.





### CHUCKIE CAUFIELD. HITTING COACH

Caufield begins his fifth season with the Shuckers and his second in the role of hitting coach. Before his time in Biloxi, the 35-year-old spent four seasons as a coach for the Brewers Class-A affiliate, the Wisconsin Timber Rattlers. He served in the same role with the Rookie-level Helena Brewers in 2013.

Caufield was drafted by the Brewers in the 39th round of the 2006 draft out of the University of Oklahoma. He was an outfielder for six seasons in the Brewers system (2006-2011) and finished his career with Fort Worth of the independent North American League in 2012, During his career, he accumulated a .266 batting average with 28 home runs and a .335 career on-base percentage. He spent three of his professional seasons (2009-11) with the Brewers' Double-A affiliate in Huntsville.

2022 Bil OXI SHUCKERS

16

### NICK CHILDS, PITCHING COACH



Childs enters his second full season both with the Shuckers and third in the Brewers organization as the pitching coach. A native of Cherry Creek, Colorado, Childs' coaching resume includes stints with the University of Northern Colorado (2019), Regis University (2017-2018), the University of Science and Arts of Oklahoma (2015-2016) and Colorado State University (2011-2014).

While at UNC, Childs served as the teams associate head coach and pitching coordinator. During his time at Regis University, Childs guided the Rangers to top three rankings in the Rocky Mountain Athletic Conference in strikeouts (2nd), ERA (2nd), opponent batting average (3rd) and walks (3rd) during the 2018 season. He also coached RMAC Pitcher of the Year Brad Thoutt and had three pitchers named to the RMAC First Team All Conference. Additionally, the Rangers posted back-to-back seasons above .500 in 2017 and 2018, the first time Regis had been above .500 in consecutive seasons in 20 years.

As the pitching coach at USAO, Childs' pitching staff led the NAIA in strikeouts (603) and opponent batting average (.200) while ranking second in the NAIA in ERA (2.56). In his one season at USAO, the program set a record for wins in a season, won their first conference championship in school history and qualified for the NAIA World Series for the first time in school history.

Childs holds a Master's degree in Sports Administration from the University of Northern Colorado after first obtaining his Bachelor of Arts degree in Journalism and Technical Communication from Colorado State University.

# MICHAEL O'NEAL, COACH



O'Neal enters his third season in the Brewers' organization and first as a coach with Biloxi. The Columbus, GA native was previously a development coach with the Class-AAdvanced Wisconsin for the previous two seasons, 2020-21. Prior to joining the Brewers, O'Neal was an assistant coach at Southern Illinois University-Edwardsville from 2019-2020 and also worked as a pitching trainer for Driveline Baseball.

After pitching at Auburn University, O'Neal played professionally from 2014-2018, including spending the 2016 season in the Atlanta Braves system with Class-A Carolina and Double-A Mississippi.

### J.J. REIMER, DEVELOPMENT COACH



Reimer joins the Shuckers coaching staff for 2022 as a development coach, primarily working with catchers.

# MATT DEAL, ATHLETIC TRAINER



Matt Deal joins the Shuckers for the 2022 season for his first season with the club and eighth overall as an athletic trainer in the Milwaukee system. His first season in the organization came in 2015 with the Dominican Summer League Brewers and continued with the Arizona League Brewers in 2016.

Deal then went on to join the Pioneer League's Helena Brewers in 2017 and 2018, and spent the last two seasons with the Carolina Mudcats in 2019 and 2021.

# GRANT KASTELAN, STRENGTH AND CONDITIONING SPECIALIST



2022 will be Kastelan's first season with Biloxi. He joins the Brewers' after spending four years at Appalachian State University working as a strength coach for baseball, women's basketball, and women's tennis. He completed a graduate assistant position at Lindenwood University where he worked with multiple sports including baseball.

He has completed internships with the University of Notre Dame football program, The Ohio State University Olympic strength and conditioning, and Pepperdine University.



IP (START): 6.0 IP (5/29/21 vs PNS) IP (RELIEF): 5.0 IP (6/10/21 vs MIS) RUNS ALLOWED: 6 (6/4/21 @ MTG) STRIKEOUTS: 8 (6/23/21 vs MTG) WALKS: 6 (7/22/21 @ MIS) MOST HITS: 8 (5/22/21 vs WM)

### SHUCK FACTS:

- -Went to the same high school as Ken Griffey Jr (HOF), Barry Larkin (HOF), Brent Suter (MIL) and David Bell.
- -Was college teammates with Henry Davis, 1st overall pick in 2021 MLB Draft, Reid Detmers (LAA) and Brendan
- -Dad, Mike, played college football at the University of Cincinatti
- -Hobbies: Fishing, video games, basketball, and watching sports on TV
- -Favorite athletes: Michael Jordan and Madison Bumgarner
- -Played three years at Moeller HS.
- -Ranked No. 402 player nationally, fourth best player in Ohio, No. 1 left handed pitcher in Ohio class of 2016 by Perfect Game.
- -Helped Moeller HS win 2015 Ohio State Baseball Championship.
- -Favorite teams: Cincinnati Reds, Cincinnati Bengals
- -Majored in Sports Administration

### **CAREER TRANSACTIONS:**

Selected by the Milwaukee Brewers in the 6th round (193rd overall) of the 2019 MLB Draft.

Selected by the San Francisco Giants in the 40th round of 2016 MLB Draft

### 2021:

- -Split time between Wisconsin (A+) and Biloxi (AA). -Started season with Timber Rattlers. Promoted to Shuckers on 5/29. Made 10 appearances, 6 starts in rotiation.
- -Sent back down to Wisconsin on 8/1.
- -Finished season strong in Wisconsin. In his final 3 starts in Septemeber, sported a 2.76 ERA, striking out 20 and walking just 5 in 16.1 IP.
- -Set career highs in games, innings pitched, strikeouts.

### 2019:

- -Spent first month with Rocky Mountain (7/3)
- -In his final start with Rocky Mountain, career high 7 strikeouts in 3.2 innings on 8/3 vs Ogden.
- -Did not allow an earned run through his final three appearances with the Vibes.
- -Promoted to Wisconsin on 8/7
- -Picked up first professional win vs Quad City in second outing in Wisconsin on 8/12

### College:

- -Attended the University of Louisville
- -Chose Louisville over Vanderbilt, Mississippi, North Carolina, Kentucky and TCU
- -2017: Held 5-1 record with a 3.18 ERA in 65 innings pitched. Made 15 appearances, 13 games started. Seven shutout innings, 5 strikeouts vs Duke (4/23)
- -2017 Freshman All-American (1st Team NCBWA, 2nd Team Baseball America, D1Baseball and Perfect Game), 2017 All-ACC Freshman Team and All-ACC Third Team.
- -2018: Finished with 8-2 record, 2.84 ERA in 73 innings thrown. 14 appearances, 11 games started. 2018 All-ACC Second Team
- -2019: Made 16 starts, went 7-3, 4.40 ERA in 77.2 innings. Moved to 8th all-time with 40 games started and 9th with 20 career wins.
- -Played for the Bourne Braves of the Cape Cod Baseball League in 2017

YEAR	TEAM	W	L	ERA	G	GS	CG	SHO	sv	IP	Н	R	ER	HR	НВ	BB	SO	AVG
2019	Rocky Mtn. (RK)	0	0	1.42	6	3	0	0	0	12.2	13	4	2	0	0	6	19	.220
2019	Wisconsin (A+)	1	0	2.21	5	3	0	0	0	20.1	15	7	5	1	0	4	24	.192
2021	Wisconsin (A+)	3	4	4.31	12	11	0	0	0	56.1	59	32	27	7	4	19	72	.263
2021	Biloxi (AA)	1	4	4.66	10	6	0	0	0	46.1	37	29	24	10	7	24	43	.223
MiLB T	otals (2 seasons)	5	8	3.85	33	23	0	0	0	135.2	124	72	58	18	11	53	158	.240



HITS: 4 (9/19/21 @ FAY) RUNS: 2 (5x, LAST: 9/11/21 vs DE) HOME RUNS: 1 (8/21/21 @ BRWG) RBI: 1 (8x, LAST: 9/19/21 @ FAY) STOLEN BASES: 2 (2x, LAST: 9/19/21 @ FAY) HITTING STREAK: 4-games 8/29/21-9/2/21

### **SHUCK FACTS:**

- -Selected 33rd overall in the 2021 Draft, becoming the second highest player selected in Wright State's program history. (Only behind Brian Anderson, 3rd overall pick in the 1993 draft by the California Angels)
- -Competed in the 2016 Canada Cup for Team Ontario
- -Played two years at Tournament 12, a tournament held at the Rogers Centre (home of the Blue Jays) which invites the top 160 players in Canada
- -Also played three years of football and AAA hockey

### **CAREER TRANSACTIONS:**

Selected by the Milwaukee Brewers in the Competitive Balance Round A (33rd overall) of the 2021 MLB Draft


# 2021:

- -Spent most of the season in Carolina (A)
- -After signing, assigned to ACL Brewers Blue Played in three games, hit first professional home run 8/21 vs Brewers Gold
- -Assigned to Carolina on 8/23
- -Final game of season @ Fayetteville on 9/19, career high
- 4 hits and 2 stolen bases

# College:

- -Attended Wright State University
- -2019: Hit .353 as a freshman with 7 HR, 41 RBI and 23 extra base hits. Tallied 38 walks in 170 at-bats for a season on-base percentage of 1.069. Struck out just 18 times on the season. Named 2019 Horizon League Freshman of the Year and Horizon League First Team member, Horizon League All-Freshman Team
- $\mbox{-}\textbf{2020}$ : In covid shortened season, .239 batting average-Season high three hits vs Tennessee on 3/8
- -2021: Started all 48 games, .383 average with 14 doubles and 13 home runs. On-base percentage of .496 while driving in 59 runs and 64 runs. In NCAA tournament, went 4-for-5, 2 HR, 3 RBI vs Tennessee (6/4). Next day vs Duke, finished 1-for-4 with a solo-home run

Awards: Named to Knoxville All-Regional Team, East-ABCA/Rawlings All-Region First Team, DI Baseball Top 100 Hitters (No. 7), Third Team All American (Perfect Game, ABCA/Rawlings, DI Baseball) and Horizon League First Team member



YEAR	TEAM	AVG.	OBP	SLG	OPS	G	AB	R	Н	TB	2B	3B	HR	RBI	BB	SO	SB	CS
2021	Brewers (RK)	.500	.750	1.000	1.750	3	6	4	3	6	0	0	1	2	6	2	2	0
2021	Carolina (A)	.222	.388	.272	.660	23	81	11	18	22	4	0	0	6	20	29	3	2
MiLB To	otals (1 season)	.241	.426	.322	.748	26	87	15	21	28	4	0	1	8	26	31	5	2



# CAREER HIGHS

IP (START): 7.0 IP (6/27/21 vs PEO) IP (RELIEF): 3.2 IP (4/8/19 @ PEO)

**RUNS ALLOWED:** 8 (2x, LAST: 9/2/21 vs MIS)

STRIKEOUTS: 12 (5/14/21 @ DE) WALKS: 6 (5/3/19 @ GL) MOST HITS: 11 (4/23/19 vs CR)

# 2019:

-Made last appearance of season on 5/9 vs Lake County

# AWARDS & ACCOLADES:

Low-A East Pitcher of Week (5/16/21)

### SHUCK FACTS:

- -Pitched for Team USA 15U Team, played alongside Royce Lewis (MIN) and Hunter Greene (CIN)
- -Named No. 113 overall player by Perfect Game. No. 5 player in North Carolina, No. 1 RHP in the state
- -Was committed to play baseball at NC State. Was their highest recruit in the 2017 class
- -Second-highest recruit in NC States 2017 class was 2020 1st round pick by the San Francisco Giants, C Patrick Bailey
- -Named to 2017 1st Team MaxPreps Small Schools All-American Baseball Team (as an OF)
- -Notables on list: Mackenzie Gore (No. 3 overall pick in 2017 MLB Draft), Ryan Weather (SD)

### CAREER TRANSACTIONS:

Selected by the Milwaukee Brewers in the 16th round (474th overall pick) of the 2017 MI.B Droft

### 2021:

- -Played in three different levels (Carolina, Wisconsin, Biloxi)
- -Started season with Carolina (2/18)
- -Allowed just three earned runs in four starts (19 innings) in Carolina
- -Finished stint in Carolina on a 15 inning scoreless streak.
- -Called up to Wisconsin on 6/8
- -First start in High-A, struck out 10 men in five innings of work, didn't allow a hit in the win (6/10 @ South Bend)

### 2018:

- -Spent year in Helena (RK)
- -Struck out a career high 9 batters in his last start of the year on 9/1 vs Missoula

### 2017:

- -Spent the season with the AZL Brewers
- -Six appearances on the season, longest outing 3 innings (8/15) vs AZL Giants
- -Allowed one run in his final three outings of the season



YEAR	TEAM	W	L	ERA	G	GS	CG	SHO	sv	IP	Н	R	ER	HR	НВ	ВВ	SO	AVG
2017	Brewers (RK)	0	0	3.09	6	1	0	0	0	11.2	13	4	4	0	0	3	11	.289
2018	Helena (RK)	2	5	5.68	13	13	0	0	0	58.2	68	39	37	9	4	23	66	.294
2019	Wisconsin (A+)	2	2	7.78	7	3	0	0	0	19.2	21	19	17	5	1	14	20	.266
2021	Carolina (A)	1	1	1.42	4	4	0	0	0	19.0	9	3	3	0	0	5	27	.141
2021	Wisconsin (A+)	5	2	3.65	8	8	1	0	0	44.1	34	21	18	5	1	9	43	.206
2021	Biloxi (AA)	2	5	6.55	8	8	0	0	0	34.1	41	30	25	8	3	12	30	.293
MiLB T	otals (4 seasons)	13	15	4.99	46	37	1	0	0	187.2	186	116	104	27	9	66	197	.257



**HITS:** 3 (3x, Last: 9/19/21 vs TNS) **RUNS:** 3 (2x, Last: 7/14/21 @ PEO) **HOME RUNS:** 2 (7/4/21 @ BEL)

**RBI:** 4 (7/4/21 @ BEL)

**STOLEN BASES:** 4 (6/11/21 @ SB)

HITTING STREAK: 7-games 7/13/21-7/21/21

### **SHUCK FACTS:**

- -Former NFL QB Jake Delhomme is an alumnus of Teurlings Catholic  $\ensuremath{\mathsf{HS}}$  as well
- -Became the first-ever player from Teurlings Catholic player to be drafted out of high school
- -Named Class 4A most valuable player
- -Selected by the New York Yankees (1,202th overall) in the 40th round of the 2017 MLB Draft
- -Dad, Kevin, played baseball for Ragin' Cajuns from 1995-1998. Uncle, Lee Cantrelle was also a member of Ragin' Cajuns from 1991-1994
- -Perfect Game placed Cantrelle as No. 251 player overall, No. 4 in Louisiana in the class of 2017
- -Named No. 38 on DI Baseball Top Prospect List in 2020

### **CAREER TRANSACTIONS:**

Selected by the Milwaukee Brewers in the 5th round (151st overall pick) of the 2020 MLB Draft

### 2021:

- -Started season in Wisconsin on 5/3
- -First minor league game vs Beloit (5/4), finished 2-for-3  $\,$  2B, RBI and BB
- -Promoted to Biloxi (AA) on 8/17
- -Final game of season, went 3-for-5 3B, 2 RBI,  $\,$  R, SB vs Smokies
- -Tied for the High-A Central lead in walks (77) and ranked fourth in OBP (.376)

### College:

- -Attended the University of Lousiana-Lafayette -Finished college career 22nd on NCAA Career Leaders in SB (50), 37th in walks (90)
- -2020: Named 3rd Team Pre-Season All-American by Perfect Game. Only player to start all 17 games
- -2019: Became one of six DI players to tally 25-extra base hits and 25 steals during the 2019 season. Slashed .309/.426/.504, led team with .930 OPS. Ranked third on the squad in average, fourth in slugging, and second in on-base percentage. Led team and Sun Belt with 28 stolen bases. Held a 14-game hitting streak mid-season. Had a 3 HR, 5 R, 5 RBI game vs Little Rock. Became 10th player in program history with a three-home run game. 4th Ragin' Cajun all-time to Hit for the Cycle
- -2018: One of three Ragin' Cajuns to start all 59 games...third on team in average (.287), clubbed four home runs, 13 doubles, 22 RBI...produced a 13-game hitting streak and totaled 16 multi-hit games. Walked team-high 40 times in 209 at-bats. Homered in final three games of regular season, including a 10th inning walk-off home run vs ULM (5/17)
- -Played for the Falmouth Commodores in the Cape Cod Baseball League in 2018 and 2019. Was named an All-Star in 2019
- -Played for the Gaithersburg Giants in the Cal Ripken League during the summer of 2017



YEAR	TEAM	AVG.	OBP	SLG	OPS	G	AB	R	Н	TB	2B	3B	HR	RBI	ВВ	SO	SB	CS
2020	Herd - IND	.264	.393	.345	.737	24	107	14	23	30	5	1	0	8	17	25	8	4
2021	Wisconsin (A+	.175	.376	.313	.689	77	252	44	44	79	12	1	7	32	77	90	28	8
2021	Biloxi (AA)	.143	.302	.257	.559	13	35	9	5	9	0	2	0	2	5	12	1	1_
MiLB T	otals (1 seasons	.171	.368	.307	.675	90	287	53	49	88	12	3	7	34	82	102	29	9



# **CAREER HIGHS**

IP (START): 7.0 IP (6/20/21 @ QC) IP (RELIEF): 5.0 IP (8/20/18 vs ORM) RUNS ALLOWED: 8 (8/18/21 @ CR)

**STRIKEOUTS:** 9 (2x, Last: 9/7/21 vs CR) **WALKS:** 4 (3x, Last: 10/3/21 @ IND) MOST HITS: 10 (8/31/21 vs BEL)

### AWARDS & ACCOLADES:

Pioneer League Pitcher of the Week (7/29/18) AFL Pitcher of the Week (09/24/19) AFL Rising Stars (2019)

High-A Central Pitcher of the Week (5/30/21)

### SHUCK FACTS:

- -Was teammates with Aaron Ashby in Helena (RK) -Ranked the Brewers No. 25 prospect in 2022 by
- Baseball America
- -Signed by the Milwaukee Brewers on the 4th of July

### **CAREER TRANSACTIONS:**

Signed as a free agent by the Milwaukee Brewers on 7/4/17.

# 2021:

- -Spent most of the year with Wisconsin (A+)
- -Sported a 2.45 ERA in the month of June. Struck out 36 and walked 11 across 25.2 innings
- -Called up to Nashville (AAA) on 9/19, made 3 appearances and started two games
- -Earned Brewers Co-Minor League Pitcher of the Month honors for July after going 2-2 with a 2.45 ERA in 5 starts (25.2 IP, 36 K)...6.2 scoreless innings with 8 strikeouts on 5/28 at Cedar Rapids

# 2019:

- -Played the whole season with the Wisconsin Timber Rattlers (A)
- -Made 20 scoreless relief appearances
- -Pitched for the Glendale Desert Dogs in the Arizona Fall League...went 3-1 with a 1.99 ERA and 29 strikeouts in 6 appearances...also made 5 starts

### 2018:

-Played the whole season with the Helena Brewers (RK) -Tied a career-high on 8/20 vs Orem with 6 strikeouts.... Named Pioneer League Pitcher of the Week on 7/23-29... Aaron Ashby had won the previous Pioneer League Pitcher of the Week...Picked up his first career win on 7/27 @ Great Falls, throwing a career high 6.0 innings...set a career high with 6 strikeouts on 7/6 @ Billings

	Ш
HINTER 2	

YEAR	TEAM	W	L	ERA	G	GS	CG	SHO	sv	IP	Н	R	ER	HR	НВ	ВВ	so	AVG
2017	Tijuana (MX)	3	1	3.00	9	4	0	0	0	24.0	24	14	8	0	1	8	17	.258
2018	Helena (RK)	2	6	5.13	14	8	0	0	0	47.1	59	40	27	10	2	15	40	.298
2019	Wisconsin (A+)	4	2	4.50	32	1	0	0	6	44.0	44	22	22	4	0	14	53	.262
2021	Wisconsin (A+)	5	7	5.20	20	20	1	0	0	92.0	90	58	56	18	3	37	114	.243
2021	Biloxi (AA)	1	1	2.25	3	2	0	0	0	12.0	9	3	3	0	0	8	17	.205
MiLB To	otals (4 seasons)	15	17	4.65	78	35	1	0	6	224.1	226	137	116	32	6	82	241	.259



HITS: 3 (13x, Last: 9/16/21 @ GL)

**RUNS:** 3 (8/11/18 @ GJ)

**HOME RUNS:** 1 (18x, Last: 9/16/21 @ GL)

**RBI:** 4 (2x, 9/16/21 @ GL)

STOLEN BASES: 1 (16x, Last: 8/13/21 vs GL)

HITTING STREAK: 15-games 6/16/21-7/10/21

### **AWARDS & ACCOLADES:**

2018 Pioneer League Mid-Season All-Star

# **SHUCK FACTS:**

- -Baseball coach when he was 7 years old gave him the nickname "LG"
- -Garrett Whitlock (BOS) was drafted 18th round (542nd overall pick) by the NYY out of the University of Alabama-Birmingham a round later than Castillo
- -Played against Joey Bart (SF) in the 2018 NWL-Pioneer League All Star Game
- -Three-sport athlete at Lancaster HS (football, basketball, baseball)
- -Was committed to Oklahoma before he was drafted. Chose Sooners over University of Florida, Miami (FL), and LSU
- -Hit .588 with 9 home runs, 26 RBI, 10 SB and 9 IBB in 2017
- -Averaged 11.6 points and 10 rebounds per game. Tallied 70 steals and 74 assists in 2017
- -Earned First-Team All-Western New York in Football as a WR, helped Lancaster HS capture the Section VI Class AA Title in 2016, reached semifinals in 2017 -Had 39 receptions for 850 yards (school record) in
- -Reached Section VI finals in all three sports
- -Ran a 4.3 40-yard dash in high school

### **CAREER TRANSACTIONS:**

Selected by the Milwaukee Brewers in the 17th round (504th overall pick) of the 2017 MLB Draft.

### 2019:

- -Promoted to Carolina (A+) on 8/17 from Wisconsin (A)
- -Homered on 8/23 vs Lynchburg and 8/27 vs Fayetteville...picked up two hits on 8/30 and 9/2 at Salem
- -In Wisconsin, had a season-best three hits on 5/23 vs Peoria, doubling and driving in two runs

# 2018:

- -Spent full year with Helena Brewers (RK)
- -Recorded a hit in first 5 games of season
- -Named a Mid-Season Pioneer League All Star... homered 3 times in a 4-game stretch from 7/14-7/18...all 5 triples came in the month of July...Slashed .344/.355/.633/.988 during the month of July...ended season going 5-for-9 in Helena's final two games at Missoula

# 2017:

-Played with AZL Brewers...triple and scored two runs on 8/9 at AZL Indians



YEAR	TEAM	AVG.	OBP	SLG	OPS	G	AB	R	Н	ТВ	2B	3B	HR	RBI	ВВ	so	SB	CS
2017	Brewers (RK)	.178	.213	.222	.435	12	45	4	8	10	0	1	0	2	2	19	1	1
2018	Helena (RK)	.285	.307	.400	.707	65	260	28	74	104	5	5	5	39	8	61	5	7
2019	Wisconsin (A+	.198	.233	.266	.499	67	222	17	44	59	7	1	2	21	9	73	3	0
2019	Carolina (A)	.204	.204	.347	.551	13	49	4	10	17	1	0	2	3	0	19	0	0
2021	Wisconsin (A+	.280	.316	.444	.760	69	243	35	68	108	13	0	9	39	11	86	7	2
MiLB To	otals (4 seasons)	.249	.279	.364	.643	362	819	88	204	298	26	7	18	104	30	258	16	10

2022 BILOXI SHUCKERS

23



# CAREER HIGHS

IP (START): 8 IP (2x, Last: 8/23/16 @ DSL Rock) STRIKEOUTS: 8 (8/23/16 @ DSL ROCK) IP (RELIEF): 3.1 IP (7/5/17 @ BIL

RUNS ALLOWED: 8 (8/2/16 @ DSL CAR)

**WALKS:** 7 (6/20/17 vs GTF)

MOST HITS: 8 (2x, Last: 9/6/17 @ BIL)

### **SHUCK FACTS:**

-Appeared in 9 games for the Caribes de Anzoategui of the Venezuelan Winter League...struck out six batters in 8.0 innings of work

-Was teammates with Oswaldo Arcia (Orlando Arcia's brother) and Asdrubal Cabrera (2x All-Star and 2019 World Series Champion)

### **CAREER TRANSACTIONS:**

Signed as a free agent by the Milwaukee Brewers on 11/11/2015

### 2021:

- -Spent the whole season in Wisconsin
- -Allowed just 1 earned run in first six outings (4.2 innings) on the mound
- -Threw 2 innings or more in 13 of his 35 appearances
- -Owned a 3.13 ERA at home in 15 games
- -2.0 innings, 3 strikeouts on 5/4 vs Beloit...1.2 innings 5 strikeouts @ Beloit
- Pitched for the Venezuelan National Team in WBSC Olympic Qualifiers

### 2019:

- -Assigned to AZL Brewers on 6/17
- -Struck out 5 across 2.0 innings on three different occasions in July...logged 13.2 innings across 7 games in July, sported a 2.63 ERA and 1.10 WHIP
- -Promoted to Rocky Mountain (RK) on 8/27...tossed 6.0 scoreless innings across three appearances... finished season firing 2.0 innings and punching out 2 batters vs Grand Junction

### 2018:

-Did not pitch due to injury

### 2017:

- -Spent year with the Helena Brewers (RK)
- -Best start of season came in second to last appearance on 9/1 vs Great Falls. Tossed 4.0 scoreless innings and struck out five.

### 2016:

-Started 11 games for the DSL Brewers



YEAR	TEAM	W	L	ERA	G	GS	CG	SHO	sv	IP	Н	R	ER	HR	НВ	ВВ	so	AVG
2016	DSL Brew.	4	4	3.12	11	11	0	0	0	57.2	58	25	20	1	8	14	40	.269
2017	Helena (RK)	1	6	6.94	16	11	0	0	0	46.2	54	39	36	6	6	29	44	.283
2019	Rocky Mtn. (RK)	0	0	0.00	3	0	0	0	0	6.0	2	1	0	0	0	3	6	.105
2019	AZ BRB (AZL)	2	0	3.74	19	0	0	0	0	33.2	32	15	14	0	4	15	41	.250
2021	Wisconsin (A+)	6	5	3.88	35	0	0	0	7	51.0	51	30	22	9	8	23	75	.254
MiLB T	otals (4 seasons)	13	15	4.25	84	22	0	0	7	195.0	197	110	92	16	26	84	206	.261



**HITS:** 4 (2x, Last: 4/8/19 @ PEO) **RUNS:** 3 (3x, Last: 8/8/21 @ BEL) **HOME RUNS:** 2 (5/13/19 vs KC)

RBI: 4 (2x, 8/11/21 vs GL) STOLEN BASES: 3 (6/24/18 vs BIL)

HITTING STREAK: 14-games 7/27/18-8/20/18

### SHUCK FACTS:

-At the time of trade, was named Red Sox No. 25 prospect per Baseball America  $\,$ 

Where are they now? 3B Travis Shaw recently signed a Minor League deal with the Red Sox...RHP Tyler Thornburg signed as a free agent with the Atlanta Braves this offseason...INF Mauricio Dubon was traded to SF Giants in exchange for for LHP Drew Pomeranz and RHP Ray Black on 7/31/19...RHP Josh Pennington retired on 5/21/18
-This past winter, appeared in one game for the Leones del Escogido of the Dominican Winter League

### **CAREER TRANSACTIONS:**

-Acquired from the Boston Red Sox on 6/5/17 to complete the 12/6/16 trade for Tyler Thornburg. Brewers also acquired 3B Travis Shaw, INF Mauricio Dubon, and RHP Josh Pennington

-Signed by the Boston Red Sox as a free agent on 7/2/15

### 2021:

- -Played at three different levels in 2021, mostly in High-A -Perfect 3-for-3 vs Great Lakes (8/12)...held a season long 7-game hitting streak in Biloxi (7/8-7/15)
- 7-yunte muniy streuk in biloxi (//o-// 15
- -Promoted to Nashville (AAA) on 7/7...played in four games and held two multi-hit games
- -Reassigned to Biloxi on 7/7...appeared in 5 games, collected hits in 4 of 5  $\,$
- -Shuffled back to Wisconsin on 7/13 before promoted to Nashville on 8/24
- -Played in 9 games to end year...hits in first 4 with Nashville. 7 of his 9 games, came in as a pinch hitter
- -Moved around the infield playing SS, 3B, 2B during 2021 season

### 2019:

- -Spent the whole year in Wisconsin (A)
- -Played in 130 of 139 games during the season -Started the 2019 campaign hitting .293 in the month
- of April...recorded 9 stolen bases and 12 RBI -Collected 3 RBI and 5 walks in final two games @ Quad City (9/1-9/2)
- -Finished 2nd in Midwest League in games (130, and T-2nd in triples (8)

### 2018:

-Played for the Helena Brewers (RK)

-Appeared in 68 of 76 games...career-high 3 stolen bases vs Billings (6/24)...slashed .316/.339/.487 in the month of July...career high 14-game hitting streak -Led the Pioneer League in at-bats (281) and ranked among league leaders in triples (2nd, 7), games (3rd, 68) and stolen bases (T-4th, 16)

### 2017:

-Played in 34 games for the AZL Brewers...season high 4 hits @ AZL Indians (8/9)

### 2016:

-Ranked among the Dominican Summer League leaders in triples (T-3rd, 9) and hits (5th, 80) -Named Red Sox Minor League Baserunner of the Month for August & September

YEAR	TEAM	AVG.	OBP	SLG	OPS	G	AB	R	Н	TB	2B	3B	HR	RBI	BB	SO	SB	CS
2016	DSL Red Sox 2	.308	.372	.408	.779	63	260	41	80	106	5	9	1	26	26	42	12	5
2017	AZL Brewers	.238	.281	.262	.543	34	126	14	30	33	3	0	0	15	8	36	6	2
2018	Helena (RK)	.281	.315	.413	.728	68	281	49	79	116	14	7	3	21	13	66	16	9
2019	Wisconsin (A)	.203	.280	.309	.589	30	443	44	90	137	13	8	6	41	47	148	25	12
2021	Wisconsin (A+)	.204	.281	.275	.556	50	167	21	34	46	6	0	2	18	16	60	6	4
2021	Biloxi (AA)	.211	.250	.368	.618	5	19	4	4	7	3	0	0	0	1	5	0	0
2021	Nashville (AAA)	.296	.321	.333	.654	13	27	6	8	9	1	0	0	2	1	7	0	1
MiLB T	otals (5 seasons)	.246	.306	.343	.649	543	1323	179	325	454	45	24	12	123	112	364	65	33

2022 BILOXI SHUCKERS

25

Biloxi Pro Basebal



# CAREER HIGHS

IP (START): 6.0 IP (8/21/19 vs BUR) **STRIKEOUTS:** 11 (5/16/21 vs MIS) **IP (RELIEF):** 4.0 IP (7/12/19 vs SD2) WALKS: 3 (3x, Last: 8/27/19 @ CLI) RUNS ALLOWED: 5 (8/27/19@CLI) MOST HITS: 8 (8/27/19 @ CLI)

# SHUCK FACTS:

- -Initially signed with the Chicago Cubs in 2015, but did not appear in a game due to an injury
- -Moved from Venezuela to Florida but was unable to play high school or college baseball since he signed a pro contract
- -At the time he was picked up by the Brewers, was the 29th player to be signed out of the United Shore League since 2016
- -Was leading league with 39 strikeouts in 23.0 innings
- -Pitched for the Japan Islanders of the Empire League in 2018...struck out 84 in 57.0 IP...appeared in 11 games, starting 7 of them, totaled a 1.74 ERA
- -Can hold up to seven baseballs with one hand

### **CAREER TRANSACTIONS:**

Signed as a free agent by the Milwaukee Brewers on 11/11/2015

Previously signed with the Chicago Cubs on 4/4/15

### 2021:

-Missed majority of the season due to injury -Started 3 games for the Shuckers...struck out 7 and allowed just one earned run across 3.2 IP at Birmingham (5/8)

### 2019:

- -Began the sesaon with the East Side Diamond Hoppers of the independent United Shore League -Best start of the season for East Side came against the Utica Unicorns...fired 7.0 scoreless innings and allowed just one walk and hit, struck out 11 batters Named USPBL Player of the Week (5/13)...tossed 5.0 scoreless innings, striking out 10 and allowing iust five hits
- -Joined the Shuckers for the last game of the season...pitched 3.0 scoreless innings against Birmingham to record his first career save and help the Shuckers win their franchise-record 82nd game



YEAR	TEAM	W	L	ERA	G	GS	CG	SHO	sv	IP	Н	R	ER	HR	НВ	ВВ	so	AVG
2019	East Side - IND	2	2	4.70	5	4	0	0	0	23.0	21	12	12	4	1	7	39	
2019	AZL BRG	2	1	2.01	9	0	0	0	0	22.1	12	7	5	0	2	9	39	.160
2019	Wisconsin (A)	2	3	3.96	6	4	0	0	0	25.0	20	11	11	3	3	11	32	.225
2019	Biloxi (AA)	0	0	0.00	1	0	0	0	1	3.0	3	0	0	0	0	2	2	.273
2021	Biloxi (AA)	0	1	5.19	3	3	0	0	0	8.2	39	7	5	2	1	3	19	.250
MiLB To	otals (2 seasons)	4	5	3.20	19	7	0	0	1	59.0	44	25	21	5	6	25	92	.209



HITS: 3 (8x, Last: 8/15/21 @ MIS) RUNS: 3 (3x, Last: 6/26/21 vs MTG) HOME RUNS: 1 (5x, Last: 9/9/21 @ PNS) **RBI:** 4 (2x, Last: 8/15/21 @ MIS) **STOLEN BASES:** 3 (7/2/19 vs ASGO) **HITTING STREAK:** 7-games (8/29/19-9/4/19)

# SHUCK FACTS:

- -In 2021, Devanney played three different infield positions for the Shuckers. Played 48 games at 2B, 32 at 3B, and 9 at SS
- -Was college teammates at Elon with George Kirby (Baseball America pre-season No. 12 prospect) -Played high school baseball at Central Catholic (Lawrence, MA)...same high school that also produced

### **CAREER TRANSACTIONS:**

Selected by the Milwaukee Brewers in the 15th round (463rd overall pick) of the 2019 MLB Draft

Dominic Keegan (currently at Vanderbilt)

# 2021:

- -Spent whole season in Biloxi (AA)
- -Appeared in 87 games for the Shuckers, most by any player in Biloxi last year
- -Season high 3 hits and 4 RBI @ Mississippi (8/15)...hit 3 of 5 home runs in Montgomery

### 2019


- -Split season between AZL Brewers and Rocky Mountain (RK)
- -In AZL, reached base safely in his first 7 games and hit safely in 6 of 7...stole a base in each of his first two pro games on 6/17 and 6/18...stole a career-high 3 bases on 7/2, also went 3-for-3 with 2 runs scored
- -Promoted to Rocky Mountain on 7/26...would play in 33 games for the Vibes
- -Hit safely in 8 straight games from 7/30-8/9... hit 3 doubles on 8/23 vs Orem...career-high 4 RBI on 8/21 vs Orem...drew a career-high 3 walks on 8/22 vs Orem...had first mult-home run game on 9/2 @ Grand Junction



# College:

- -Played college baseball at Elon University
  -2019: Named Second Team All-CAA, CAA
  All-Tournament Team...started all 57 games,
  batting .335...second on team in home runs (10)
  and totaled 17 doubles, three triples...drove in 52
  runs and recorded 22 mult-hit games...also had
  18 multi-RBI games, a 20-game hit streak and a
  30-game on-base streak
- -Went 2-for-5 with a walk in the CAA Championship game
- -Ranked 24th in the country in sacrifice flies -**2018**: Named Second Team All-CAA in 2018, batted .287 with 5 HR and 23 RBI in 45 games
- -2017: Named team captain....Started 46 of 51 games...Went 3-for-3 with 3 RBI and fell a HR shy of the cycle against Georgia Southern....hit Elon's first walk-off home run since 2012 with a threerun shot as a pinch hitter vs Bowling Green
  - -2016: Red-shirt season
  - -Played summer baseball for the Winnipesaukee Muskrats in the NECBL in 2016...played in 6 games.
- -Played in the NECBL again in 2017, this time for the Danbury Westerners...34 games, hit 4 HR and drove in 13 runs

YEAR	TEAM	AVG.	OBP	SLG	OPS	G	AB	R	Н	TB	2B	3B	HR	RBI	BB	SO	SB	CS
2019	AZ Brewers	.330	.424	.472	.896	28	106	23	35	50	5	2	2	14	13	11	13	4
2019	Rocky Mountain	.246	.348	.456	.804	33	114	20	28	52	7	1	5	20	15	30	4	4
2021	Biloxi (AA)	.175	.269	.261	.530	87	291	23	51	76	10	0	5	30	31	94	1	2
MiLB To	otals (3 seasons)	.223	.320	.348	.668	148	511	66	114	178	22	3	12	64	59	135	18	10



# **CAREER HIGHS**

HITS: 3 (3x, Last: 8/9/17 @ IND)

**RUNS:** 3 (8/20/17 @ RAN)

**HOME RUNS:** 1 (12x, Last: 9/2/21 vs MS)

RBI: 5 (5/23/21@TNS)

STOLEN BASES: 2 (7/18/19 vs SB)

HITTING STREAK: 9-games (7/30/19-8/14/19)

### **SHUCK FACTS:**

- -Cade Cavalli (1st round pick in 2020 Draft out of Oklahoma) was selected four spots ahead of Diaz
- -Was named one of three finalists for the Johnny Bench Award in 2017, is awarded to the nation's top collegiate catcher
- -Played at Gulliver Prep in Miami, FL...hit the first home run in the new Marlins Park on March 5, 2012...Named a 2013 Under Armour Pre-Season All-American
- -In high school, was a member of the Yoga Club, Drama Club, Business Club, Best Buddies Club, and the Film Club

### **CAREER TRANSACTIONS:**

Selected by the Milwaukee Brewers in the 29th round (864th overall pick) of the 2017 MLB Draft

### 2021:

- -Started season in Nashville (AAA), spent most of the year with Shuckers
- -Appeared in two games for the Sounds..1-for-3 RBI in opener @ Toledo
- -Assigned to Shuckers on 5/14...career high 5 RBI @ Tennessee (5/23)

### 2019:

- -Spent the season in Wisconsin (A)
- -Collected hits in 9 of 14 games played in the month of May...including four multi-hit games
- -Drew a career-high 3 walks on 6/5 @ Kane County... stole 2 bases on 7/18-19 vs South Bend

28

# 2018:

- -Spent the year in Wisconsin (A)
- -First professional home run came against Peoria (4/29)
- -Season high 4-game hitting streak (7/9-8/1)

### 2017:

- -Spent time in Helena (RK) and AZL Brewers
- -In first minor league game...went 2-for-4 with 2 2B, RBI and 2 runs...season high 3 hits vs Billings (7/6)
- -Assigned to AZL Brewers on 7/24
- -Slashed .348/.474/.478/.952 in the month of August with the AZL Brewers
- -Ended season on a 7-game hitting streak

### COLLEGE:

- -Played college baseball at Louisiana Tech University -2017: Earned First Team All-Conference USA and Third Team All-American by Collegiate Baseball Newspaper, hitting .332 with 9 HR and 48 RBI in 56 games in 2017...
- -2016: Played in 60 games, started 59...had a season high 4 hits vs Rice in Conference USA Tournament, also homered as well...
- -2015: Started 44 of 46 games as a true freshman... named to Conference USA All-Freshman Team...ranked third in the conference with 15 caught stealing (2nd in C-USA games with 11 CS)...batted .233 with 4 home runs and 24 (4th on team)...had nine multi-hit games and held a 14-game on-base streak

YEAR	TEAM	AVG.	OBP	SLG	OPS	G	AB	R	Н	TB	2B	3B	HR	RBI	BB	SO	SB	CS
2017	AZ Brewers	.368	.478	.509	.987	18	57	15	21	29	6	1	0	9	9	11	4	0
2017	Helena (RK)	.267	.353	.333	.686	12	45	5	12	15	3	0	0	3	4	13	0	1
2018	Wisconsin (A)	.194	.310	.347	.658	26	72	9	14	25	2	0	3	13	12	22	0	0
2019	Wisconsin (A)	.245	.361	.385	.746	70	200	26	49	77	12	2	4	24	32	55	7	4
2021	Biloxi (AA)	.208	.307	.331	.638	58	178	21	37	59	7	0	5	24	15	68	2	2
2021	Nashville (AAA	.250	.250	.250	.500	2	4	0	1	1	0	0	0	0	0	1	0	0
MiLB To	otals (4 seasons)	.241	.348	.371	.719	186	556	76	134	206	30	3	12	74	72	170	13	7



HITS: 4 (8/9/19 @ BUR) RUNS: 3 (7/26/19 @ CR)

HOME RUNS: 2 (6/27/21 vs PEO)

RBI: 4 (2x, Last: 7/21/21 vs SB)

**STOLEN BASES:** 1 (13x, Last: 9/3/21 vs MIS) HITTING STREAK: 7-games (8/19/19-8/25/19)

### **AWARDS & ACCOLADES**

MiLB.com Organization All-Star (2021) MID Player of the Week (07/28/19) MID Player of the Week (08/25/19)

### **SHUCK FACTS:**

- -Was one of nine players selected in 2019 Draft out of Ole Miss
- -Attended Briarcrest Christian High School in Cordova, Tennessee before moving to Oxford, Mississippi for his senior season
- -Briarcrest is same school attended by former Ole Miss OT Michael Oher and portrayed in the movie, The Blind
- -Tabbed a Top 500 HS player by Perfect Game
- -Also lettered in football and bowling in high school -Grandfather, Wilson Dillard, played halfback at Ole Miss from 1949-52
- -Wants to become a sports agent after his playing career

### **CAREER TRANSACTIONS:**

Selected by the Milwaukee Brewers in the 5th round (163rd overall pick) of the 2019 MLB Draft

### 2021:

- -Earned Brewers Co-Minor League Player of the Month for July (27g. .267, 9 HR, 26 RBI)
- -Back-to-back 3-hit games vs Mississippi (9/3-9/4)...hit .286 in the month of September with 2 HR and 7 RBI

### 2020:

-Spent the season at the Alternate Training Site in Appleton, Wisconsin

### 2019:

-Named Midwest League Player of the Week for 7/22-7/28. batting .350 (7-for-20) with 3 HR and 7 RBI in 6 games and from 8/19-8/25. batting .440 (11-for-25) with 2 HR and 7 RBI in 7 games

### **COLLEGE:**

- -Played at the University of Mississippi
- -2019: Pre-season All-American 2nd Team (DI Baseball) Started all 68 games (62 in LF, 6 at C)...Hit .310 with 14 HR, 10 2B, 61 RBI... Held team high .450 on-base percentage... opened season on 15-game hitting sreak...hit walk-off home run vs Long Beach State (3/2)...had a hit in every SEC Tournament game, named to All-Tournament team for second straight season...went 5-for-11 with 9 RBI, 6 runs in the NCAA Oxford Regional
- -2018: Hit .310 and led team with 13 home runs, 59 RBI and 67 runs scored..Led Rebels with .563 slugging percentage and .439 on-base percentage for an OPS of 1.002. Led Ole Miss with 17 stolen bases on 20 attempts. Selected and competed in the 2018 College Home Run Derby (finished 3rd, lost in second round)
- -2017: Started 45 games (35 in left field, 10 at DH) Ranked third on the team in walks (25)...Hit first home run of career vs UNCW (2/24)...started three games vs No. 6 East Carolina, hit .500 in three starts in series sweep
- -Established a single-season program record with 61 walks as a junior and finished his collegiate career tied for the program record with 135 walks
- -Played for the Cotuit Kettleers in the Cape Cod Baseball League in the summers of 2017 and 2018

YEAR	TEAM	AVG.	OBP	SLG	OPS	G	AB	R	Н	TB	2B	3B	HR	RBI	BB	SO	SB	CS
2019	AZ Brewers	.278	.316	.611	.927	4	18	2	5	11	3	0	1	4	1	3	1	0
2019	Wisconsin (A+	.246	.398	.386	.784	51	171	27	42	66	6	0	6	24	43	50	7	0
2021	Wisconsin (A+	.245	.359	.472	.831	78	282	44	69	133	12	2	16	67	49	112	4	2
2021	Biloxi (AA)	.256	.385	.356	.741	27	90	9	23	32	3	0	2	8	18	34	1	0
MiLB To	otals (2 seasons	.248	.374	.431	.805	289	561	82	139	242	24	2	25	103	111	199	13	2

The Shuckers

Opponents



# **CAREER HIGHS**

HITS: 4 (4x, Last: 8/7/19 @ ABQ) RUNS: 3 (5x, Last: 8/7/19 @ ABQ) HOME RUNS: 2 (4/9/19 vs MEM) RBI: 5 (2x, Last: 7/27/18 @ JXN) STOLEN BASES: 1 (19x, Last: 6/5/21 @ MTG) HITTING STREAK: 9-games (6/22/18-7/1/18)

### **AWARDS & ACCOLADES**

MiLB.com Organization All-Star (2016) MiLB.com Organization All-Star (2018) CAR Player of the Week (07/30/17) CAR Player of the Week (8/27/17) CAR Post-Season All-Star (2017)

### SHUCK FACTS:

- -Attended Menlo College (NAIA) in Atherton, CA
- -Was the highest ever draft pick out of Menlo College -Started baseball career at Cal. Named All-Pac 12 First Team selection in 2015
- -Made 15 appearances on the mound at Cal in 2014 (7) and 2015 (8)...26.2 IP, 2.19 ERA, 6 ER, 9 BB, 16 K -Started 2015 season on an 18-game hitting streak... ranked second in the Pac-12 in home runs (11)..and second on team in RBI (42)...ranked eighth in Pac-12 in slugging percentage (.502)
- -Made 11 appearances on the mound at Menlo in 2016 with one start...1-1 0.78 ERA, 6 saves, 23.0 IP, 2 ER, 8 BB, and 32 K

### **CAREER TRANSACTIONS:**

Selected by the Milwaukee Brewers in the 2nd round (46th overall pick) of the 2016 MLB Draft

# 2021:

- -Became a two-way player, making 22 appearances on the mound and playing 28 games as a position player in
- -Compiled a strong month of June on the hill... allowed just two earned runs across 7.1 IP, compiling a 2.45 ERA and striking out seven

### 2020:

-Played for the Sugar Land Lightning Sloths of the independent Constellation Energy League

### 2019:

- -Spent whole season in San Antonio (AAA)
- -Clubbed 15 HR and drove in 51 in 115 games
- -Entered the season as the eighth-best prospect in the organization, according to Baseball America

### 2018:

- -Entered the season as the sixth-best prospect in the organization, according to Baseball America
- -Hit the game-tying HR in the 8th inning on 9/5 vs PNS in Game 1 of SDCS...had 5 RBI on 7/27 @ JXN

### 2017:

-Carolina League Postseason All-Star...1st in CL in RBI (81), 2nd in Total Bases (207), T-2nd in XBH (49) and 4th in Doubles (33)...led Brewers organization with 83 RBI...Carolina League Player of the Week, 7/24-30 (7G, .478, 3 HR, 12 RBI) and 8/21-27 (6G, .500, HR, 7 RBI)

YEAR_	TEAM	W	L	ERA	G	GS	CG	SHO	SV	_ IP	H	R	ER	HR	HB	BB	SO	AVG
2021	Biloxi (AA)	2	6	5.29	22	13	0	0	0	47.2	38	35	28	5	4	35	45	.218
YEAR	TEAM	AVG.	OBP	SLG	OPS	G	AB	R	Н	ТВ	2B	3B	HR	RBI	ВВ	so	SB	CS
2016	Helena (RK)	.400	.452	.552	1.005	26	105	17	42	58	8	1	2	22	8	16	8	1
2016	Wisconsin (A)	.281	.328	.497	.825	42	167	17	47	83	9	3	7	29	12	38	1	3
2017	Carolina (A+)	.256	.307	.417	.724	127	496	66	127	207	33	1	15	81	35	95	2	3
2017	Col. Springs (AA/	A).400	.455	.600	1.055	3	10	2	4	6	2	0	0	2	1	1	0	0
2018	Biloxi (AA)	.248	.306	.382	.688	123	463	52	115	177	21	1	13	51	37	82	3	1
2019	San Antonio (AA	A).218	.305	.398	.703	116	357	55	78	142	17	1	15	52	44	102	2	2
2020	Sugar Land - IN	D.180	.245	.202	.447	28	89	8	16	18	2	0	0	7	8	24	4	0
2021	Biloxi (AA)	.223	.270	.379	.649	50	103	11	23	39	7	0	2	12	7	22	3	0
MiLB T	otals (5 seasons)	.256	.316	.419	.735	487	1701	220	436	712	97	7	55	249	144	356	19	10

30



 IP (START): N/A
 STRIKEOUTS: 7 (7/16/21 @ PEO)

 IP (RELIEF): 3.1 IP (5/8/21 vs BEL)
 WALKS: 3 (7/28/21 vs CR)

 RUNS ALLOWED: 4 (2x, Last: 7/28/21 vs CR)
 MOST HITS: 5 (6/5/21 vs PEO)

### **SHUCK FACTS:**

- -Started playing at Grayson Community College before transferring to Texas Tech
- -Red Raiders fell to Michigan in the 2019 CWS, Michigan advanced to CWS Final with the victory  $\,$
- -Grayson CC famous baseball alumni list include former Major Leaguers John Lackey and Andy Laroche
- -Participated in the Arizona Fall League with the Salt River Rafters...posted a 7.27 ERA in 9 relief appearances (8.2 IP, 11 H, 9 R, 7 ER, 6 BB, 10 K)
- -Played pitcher, catcher, and shortstop for Centennial HS in Frisco, TX...was the 2015 Pitcher of the Year for District 9-5A...compiled 103 strikeouts and a 0.96 ERA

# **CAREER TRANSACTIONS:**

Selected by the Milwaukee Brewers in the 10th round (313th overall) of the 2019 MLB Draft



### 2021:

- -Spent most of the season in Wisconsin (A+) before being promoted to Biloxi on 8/17
- -Earned Brewers Minor League Co-Pitcher of the Month honors for May after going 2-0 with a 1.93 ERA and a save in 8 relief appearances (14:p, 20K)
- -Held Double-A South batters to a .160 average...last five outings in Biloxi, allowed just one baserunner spanning 5.0 innings
- -Longest appearance of season came on 5/8 vs Beloit... worked 3.1 IP and striking out four without allowing a run

### College:

- -Finished college baseball career at Texas Tech
  -**2019**: Named All-Big 12 First Team...going 5-3 with a
  2.51 ERA, 88 strikeouts and 5 saves in 31
  appearances...led Big-12 with a 13.81 strikeout per
  nine inning ratio
- -Opposing lefties hit just .216 off him...lefty hitters in CWS were just 1-for-13 (.077)...tossed 4.0 scoreless innings, punched out eight in elimination game vs Florida State (6/19)
- -Made 11 appearances and recorded a 1.00 ERA with two runs allowed over 18.0 IP vs ranked teams in 2019 -Transferred from Grayson CC...earned North Texas Junior College Athletic Conference Co-Pitcher of the Year in 2018

YEAR	TEAM	W	L	ERA	G	GS	CG	SHO	sv	IP	Н	R	ER	HR	НВ	BB	SO	AVG
2019	Rocky Mtn. (RK)	0	1	6.10	11	0	0	0	1	10.1	13	7	7	3	3	7	14	.295
2021	Wisconsin (A+)	4	2	3.33	33	0	0	0	8	48.2	34	18	18	4	2	22	72	.193
2021	Biloxi (AA)	1	0	0.00	7	0	0	0	2	7.1	4	0	0	0	0	2	12	.160
MiLB To	otals (2 seasons)	5	3	3.39	51	0	0	0	11	66.1	51	25	25	7	5	31	98	.208



# CAREER HIGHS

HITS: 5 (8/17/21 vs AUG) RUNS: 3 (8/21/21 vs AUG)

**HOME RUNS:** 1 (2x, Last: 9/11/21 vs CR)

RBI: 4 (8/13/21@DE)

STOLEN BASES: 2 (2x, Last: 9/11/21 vs CR) HITTING STREAK: 11-games (8/11/21-8/25/21)

### SHUCK FACTS:

- -Totaled 12 varisty letters in in three different sports at Lexington High School (football, ice hockey, and baseball) -Took home Gatorade Football Player of the Year in Massachusetts his senior vear
- -Two-time Middlesex League MVP in football and onetime MVP in baseball
- -Never played outfield in high school (played second base) until his freshman year at BC.
- -Tabbed Brewers No. 1 prospect by MLB Pipeline
- -Also named "Best Hitter for Average" and "Best Athlete" in the organization as well by Baseball America -Became the 6th Eagle ever to be drafted in the first round of the MLB Draft. Tony Sanchez was the highest ever. selected No. 4 overall by the Pittsburgh Pirates in the 2009 MLB Draft
- -Also received an offer by Boston College to play football -Brother, Nico, played baseball at Northeastern...dad, Jeff, played football at the University of Pittsburgh...sister, Francesca, plays softball at Duke
- -Northeastern-Boston College are a part of the Baseball Beanpot held at Fenway Park

### **CAREER TRANSACTIONS:**

Selected in the 1st round (15th overall pick) of the 2021 MLB Draft by the Milwaukee Brewers

- -Split time between Carolina (A) and Wisconsin (A+)
- -Reached base in first 4 games in Carolina...first minor league home run @ Down East...finished game 3-for-6 2B, HR, 4 RBI BB 3 R
- -Finished time in Carolina with a hit in 14 of last 15 aames
- -Promoted to Wisconsin on 8/30
- -Final game of season vs Beloit...went 2-for-4 2B, 3 RBI (9/3)

32

# College:

- -Played 3 seasons at Boston College
- -2021: Name All-ACC 1st Team and Third Team All-American by Baseball America
- -Career high 70 hits on the season...fastest BC Eagle ever to reach 100 career hits (did it in 72 games) Batted .359 with 6 HR and 27 RBI in 48 games... started season on an 8-game hitting streak...in his college career, struck out 50 times in 403 at-bats
- -Won Rawlings/ABCA Gold Glove (first in program history) and was named ACC Defensive Player of the Year in 2021...semi-finalist for the 2021 Golden Spikes Award
- -2020: Started all 15 games, went 2-for-5 with a double at No. 8 Arizona State (2/21)...slugged .441 and held a .380 on-base percentage...scored 17 runs and stale seven bases
- -2019: Earned All-ACC 2nd Team, ACC All-Freshman Honors and Freshman All-American (D1Baseball, Collegiate Baseball News, and PG)
- -Hit .367 with 4 HR and 32 RBI in 39 games...went 1-for-3 2 BB, 2 SB and 2 R at Fenway Park vs Northeastern (4/17)
- -Played for the North Shore Navigators of the Futures League in the summer of 2018...named FCBL Top Pro Prospect and a Futures League All-Star as a .361 hitter with 7 HR, 36 RBI and 22 steals

2022 Bil OXI SHUCKERS

-Played for Navigators again in 2020...slashed .398/.473/592/1.065 in 24 games

YEAR	TEAM	AVG.	OBP	SLG	OPS	G	AB	R	Н	ТВ	2B	3B	HR	RBI	ВВ	so	SB	CS
2021	AZ Brewers	.467	.529	.466	.880	4	15	4	7	10	1	1	0	4	2	2	3	0
2021	Carolina (A)	.437	.494	.592	1.086	16	71	17	31	42	6	1	1	12	9	10	6	2
2021	Wisconsin (A+	.167	.296	.267	.563	15	60	7	10	16	1	1	1	5	10	13	3	0
MiLB To	otals (1 season)	.329	.414	.466	.880	35	146	28	48	68	8	3	2	21	21	25	12	2



 IP (START): N/A
 STRIKEOUTS: 4 (4x, Last: 7/31/19 vs CLI)

 IP (RELIEF): 3.0 IP (4/27/19 vs BUR)
 WALKS: 3 (2x, Last: 5/20/19 vs PEO)

 RUNS ALLOWED: 3 (4x, Last: 7/15/19 @ BG)
 MOST HITS: 6 (7/15/19 @ BG)

### SHUCK FACTS:

- -Did not play last year due to being diagnosed with Hodgkins Lymphoma
- -Has the words "Never Give In" stitched onto the inside of his glove
- -Pitched for the Quebec Capitales in 2017...sported a 5.73 ERA in 8 games
- -Also pitched for the Brantford Red Sox of the Intercountry Baseball League (IBL). In 2018, totaled six saves across 20 innings, punching out 28 batters in 17 appearances...held a 3.60 ERA
- -Appeared at a Driveline Pro Day in 2019...his bullpen was tweeted by Rob Friedman's (Pitching Ninja) other account "Flatground Pitching"

### **CAREER TRANSACTIONS:**

Purchased from the Canadian-American Association on 3/3/19



### 2021:

-Did not play due to battle with Hodgkins Lymphoma

### 2019:

- -Assigned to the Wisconsin Timber Rattlers (A)
  -Had eight consecutive scoreless outings covering 10.1
  innings from 6/8-6/30...struck out a season-best 4
  batters four times
- -Ranked 5th in the Midwest League in appearances (42)

# College:

- -Pitched at the University of British Columbia (NAIA)
  -2017: 12 appearances...held a 3.03 ERA, struck out 56 across 65.1 IP. Pitched two complete games including his last start of season
- -Last start vs Oregon Tech (5/6), 9 IP 6 H BB 4 K in a 5-0 win
- **-2016**: Worked primarily out of the bullpen...1.26 ERA in 35.2 IP, including 32 strikeouts and 7 walks
- -2015: Tallied a 3.40 ERA in 22 appearances. Longest outing of season came in last game...4.2 scoreless innings, punching out seven batters...held a 12 inning scoreless streak mid-season...then a 13 inning scoreless streak right after
- -2014: 14 appearances...allowed just 5 earned runs in first 10 games...pitched 2+ innings in 6 appearances
- -Majored in Kinesiology

YEAR	TEAM	W	L	ERA	G	GS	CG	SHO	sv	IP	Н	R	ER	HR	НВ	ВВ	so	AVG
2017	Quebec - IND	0	1	5.73	8	2	0	0	0	11.0	16	7	7	2	0	4	10	
2018	Pitched :	for the	Brantford	Res Sox	in the O	ntario	Interco	untry Le	ague									
2019	Wisconsin (A)	5	2	3.17	42	0	0	0	4	54.0	42	22	19	2	4	20	65	.215
MiLB To	otals (2 seasons)	5	3	3.39	51	0	0	0	11	66.1	51	25	25	7	5	31	98	.208

Biloxi Pro Basebal



# CAREER HIGHS

**IP (START):** 5.1 IP (7/12/17 @ BUR) IP (RELIEF): 6.1 IP (9/1/16 @ RAY)

**STRIKEOUTS:** 9 (7/24/17 @ PUL) WALKS: 4 (4x, Last: 5/11/19 @ WM)

**RUNS ALLOWED:** 6 (3x, Last: 5/27/18 vs CLI) **MOST HITS:** 7 (7/28/14 vs DSL DIA)

### SHUCK FACTS:

- -Has played for three different organizations...initially signed by the Minnesota Twins, then Seattle Mariners and now the Brewers
- -Competed in the Arizona Fall League in 2019 for the Salt River Rafters
- -Played for the Brayos de Margarita in the Venezuelan Winter League in 2020-21...appeared in 8 games, totaled 8.2 innings

### **CAREER TRANSACTIONS:**

Signed by the Milwaukee Brewers as a free agent on December 15, 2021

Signed by the Seattle Mariners as a free agent on November 6, 2020

Signed by the Minnesota Twins as a free agent on April 9, 2014....elected free agency on November 2, 2020

### 2021:

- -Played for Arkansas (AA) and Tacoma (AAA) last season -Allowed one earned run in first 7.1 innings out of the bullpen...1.23 ERA and 0.95 WHIP in May
- -Before promotion to Tacoma, tossed a lights out July... tallied an ERA of 0.84 and WHIP of 1.03...struck out 14 in 10.2 innings
- -Promoted to AAA on 8/12
- -Last appearance of season...threw 2.0 scoreless frames, struck out 1 vs Salt Lake (10/3)

### 2019:

- -Pitched in Cedar Rapids (A) and Fort Myers (A+)
- -Held a WHIP of 0.93 between both levels...walked just one batter in June in 15.2 innings
- -First save of season in first appearance on 5/2...faced the minimum in a scoreless inning vs Clearwater
- -Notched 3 saves in June...started month with a 4.2 innings scoreless streak (6/1-6/7)
- -Punched out season-high 6 batters in 3.0 innings vs Wisconsin (6/27)
- -Pitched in two games vs Timber Rattlers
- -Promoted to Fort Myers on 7/11

### 2018:

- -Pitched in Elizabethton Twins (RK) and Cedar Rapids (A)...promoted to Cedar Rapids on 5/26
- -Made one appearance @ Wisconsin (8/19)...tossed 2.2 innings, struck out two, earned save

YEAR	TEAM	W	L	ERA	G	GS	CG	SHO	sv	ΙP	Н	R	ER	HR	НВ	BB	SO	AVG
2014	DSL Twins	1	2	2.03	9	5	0	0	0	26.2	26	11	6	1	1	10	30	.252
2015	GCL Twins	0	2	3.00	15	0	0	0	0	24.0	17	10	8	1	1	14	12	.210
2016	GCL Twins	4	0	1.19	14	1	0	0	0	37.2	34	7	5	0	3	12	27	.246
2017	Elizabethton Twins	4	1	4.99	12	6	0	0	0	48.2	49	34	27	6	9	25	51	.261
2018	Elizabethton Twins	2	0	3.48	9	0	0	0	0	20.2	17	16	8	4	0	10	26	.215
2018	Cedar Rapids (A)	0	1	3.77	15	0	0	0	0	28.2	26	15	12	2	5	9	24	.271
2019	Cedar Rapids (A)	1	2	2.84	19	0	0	0	6	31.2	17	12	10	2	0	12	48	.155
2019	Fort Myers (A+)	0	2	3.00	13	0	0	0	4	21.0	11	9	7	3	3	9	30	.155
2021	Arkansas (AA)	2	1	1.23	23	0	0	0	0	29.1	22	7	4	2	6	7	25	.216
2021	Tacoma (AAA)	0	2	5.94	13	1	0	0	0	16.2	22	13	11	2	1	4	18	.319
MiLB 1	Totals (7 seasons)	14	13	3.09	142	13	0	0	12	285.0	241	134	98	23	29	112	291	.232



**HITS:** 4 (8/13/21 vs GL) **RUNS:** 4 (5/25/21 vs KAN) **HOME RUNS:** 2 (8/25/21 @ QC) **RBI:** 6 (5/25/21 vs KAN)

**STOLEN BASES:** 2 (4x, Last: 8/13/21 vs GL) **HITTING STREAK:** 7-games (7/17/21-7/25/21)

### **AWARDS & ACCOLADES**

Mil.B.com Organization All-Star (2021) Low-A East Player of the Week (05/30/21) Low-A East Player of the Week (06/06/21)

### **SHUCK FACTS:**

- -Participated with the Salt River Rafters in the Arizona Fall League.
- -Was teammates with Taylor Floyd in 2019 with the Rocky Mountain Vibes (RK)
- -Grew up in Carson, Mississippi (just outside Hattiesburg)
- -In his youth, used to ride sheep (mutton busting)
- -Outside of baseball, loves fishing and hunting in free time  $\,$
- -Didn't start playing baseball until he was 10 years old.
  Football was his first sport
  -Committed to play baseball at Ole Miss...No. 20 overall HS
- player by Perfect Game...competed in 2017 All American Classic...No.3 OF in country, No.1 overall player in Mississippi
- -Part of same draft class as INF Brice Turang (MIL)...who was seven spots ahead of Gray in Perfect Game rankings -Same recruiting class at Ole Miss as LHP Doug Nikhazy (2nd round pick in 2021 by CLE) and RHP Gunnar Hoglund (1st round pick in 2021 by TOR)
- -Worked with his father Joe Gray Sr., who owns Gray Builders, to construct a new batting cage facility at Vernon Dahmer Park in Hattiesburg

# **CAREER TRANSACTIONS:**

Selected by the Milwaukee Brewers in the 2nd round (60th overall pick) of the 2018 MLB Draft

### 2021:

- -Started season with the Carolina Mudcats (A)
  -Began the year hot...Mashed 7 home runs in the
- first 23 games...also drove in 29 runs
- -Month of May earned him Brewers
- Co-Minor League Player of the Month...slashed .273/.360/.580/940...collected 7 HR and 29 RBI...was
- 6-for-6 on SB...reached base in 19 of 23 games
- -T-2nd in Low-A East in triples (7)
- -Promoted to Wisconsin (A+) on 7/6
- -Set career-highs with 4 hits vs Great Lakes (8/13), 2 HR @ Quad City (8/25) and a 7-game hitting streak (7/17-7/25)

### 2019:

- -Played with the Rocky Mountain Vibes...missed some time due to injury
- -Had a season-high 3 RBI on 6/19 @ Orem...went 3-for-5 3 R @ Great Falls (8/13)...hit all 3 HR in the month of July

# 2018:

-Assigned to the AZL Brewers...hit first professional home run on 7/4 @ AZL Giants in his 4th professional game



YEAR	TEAM	AVG.	OBP	SLG	OPS	G	AB	R	Н	TB	2B	3B	HR	RBI	BB	SO	SB	CS
2018	AZL Brewers	.182	.347	.325	.672	24	77	14	14	25	5	0	2	9	18	25	6	0
2019	Rocky Mtn. (RK)	.164	.279	.300	.579	31	110	19	18	33	4	1	3	9	13	36	3	2
2021	Carolina (A)	.289	.407	.632	1.039	51	190	40	55	120	15	7	12	53	33	61	12	0
2021	Wisconsin (A+)	.219	.306	.381	.687	59	215	32	47	82	7	2	8	37	20	70	11	3
MiLB To	otals (3 seasons)	.226	.340	.439	.779	165	592	105	134	260	31	10	25	108	84	192	32	5



**IP (START):** 5.0 IP (5/30/21 vs PNS) **IP (RELIEF)**: 4.0 IP (5/27/19 vs DE)

**RUNS ALLOWED:** 10 (9/4/17 vs MIS)

STRIKEOUTS: 7 (2x, Last: 5/5/21 @ BIR)

**WALKS:** 3 (5/27/19 vs DE)

MOST HITS: 8 (2x, Last: 7/20/18 vs DAY)

### AWARDS & ACCOLADES

CAR Mid-Season All-Star (2019)

### SHUCK FACTS:

- -Attended West Broward HS (Just north of Miami, FL)
- -Played baseball for four years, and ran track/cross country for three years
- -Finished senior season, with a 0.79 WHIP, 1.07 ERA and 56 strikeouts
- -Played for Elite Squad Baseball Team...was teammates with Luis Guillorme (NYM)...team played against Pete Alonso (NYM), Kyle Tucker (HOU) and Michael Chavis (PIT)
- -Was 1 of 6 Nova Southeastern players to either be drafted or signed as free agents in 2017
- -Nova Southeastern Alumni: Miles Mikolas (STL), JD Martinez (BOS) and Mike Fiers (OAK)

### **CAREER TRANSACTIONS:**

Signed by the Milwaukee Brewers as free agent on June 19th 2017

- -Spent the full season in Biloxi (AA)
- -Led the Shuckers with 6 saves...5 saves in the month of July...made a spot start vs PNS (5/30), tossed 5.0 IP and allowed just one run on four hits and struck out four...opponents hit just .230 off Hardy for the season

### 2020:

-Pitched for the Brisbane Bandits of the Australian Baseball League...made 7 appearances, 3 as a starter -One of five Brewers Minor Leaguers assigned to Brisbane...managed by former Brewers C Dave Nilson

### 2019:

- -Played a full year in Carolina (A+)
- -Named a Carolina League Mid-Season All-Star... worked 3.1 IP scoreless out of the bullpen with 7 strikeouts on 5/16 @ Lynchburg...threw 4 shutout IP of relief on 7/18 vs Myrtle Beach
- -Made 3rd most appearances on the team...3rd in holds

### 2018:

- -Spent the season in Wisconsin (A)
- -After 7/20, made 12 appearances and allowed just three earned runs

### COLLEGE:

- -Attended Nova Southeastern University (DII)
- -2017: Held a 4.39 ERA across 82.0 IP...81 strikeouts and an 8-2 record...season high 8.0 scoreless innings, 7 strikeouts vs Palm Beach Atlantic (4/7)
- -2016: Team captured NCAA Division II National Championship...Made 14 appearances, starting 12 of them in weekend rotation...had an 0.95 ERA through the end of February...finished season with an 8-2 record, 4.55 ERA in 65.1 IP
- -2015: 11 appearances, 5 starts...mid-week starter in second half of the season...3.86 ERA across 32.2 IP. 24 strikeouts
- -Majored in Finance

YEAR	TEAM	W	L	ERA	G	GS	CG	SHO	sv	IP	Н	R	ER	HR	НВ	BB	SO	AVG
2017	AZL Brewers	1	0	0.00	3	0	0	0	1	7.0	6	1	0	0	0	4	5	.222
2017	Helena (RK)	1	0	7.53	15	0	0	0	1	28.2	37	27	24	5	3	6	27	.314
2018	Wisconsin (A)	5	1	5.72	36	0	0	0	0	50.1	49	33	32	5	5	17	45	.257
2019	Carolina (A+)	7	4	3.32	39	4	0	0	0	78.2	79	37	29	5	9	19	87	.261
2021	Biloxi (AA)	1	3	3.83	27	1	0	0	6	42.1	35	21	18	8	1	19	52	.230
MiLB Totals (4 seasons)		15	8	4.48	120	5	0	0	8	207.0	206	119	103	23	18	65	216	.260



 IP (START): N/A
 STRIKEOUTS: 8 (8/7/21 vs KAN)

 IP (RELIEF): 3.0 IP (2x, Last: 8/7/21 vs KAN)
 WALKS: 3 (2x, Last: 6/24/21@ DE)

 RUNS ALLOWED: 4 (8/13/21@ DE)
 MOST HITS: 3 (5x, Last: 9/11/21 vs CR)

#### **SHUCK FACTS:**

- -Started college career at Mesa Community College
- -Was college teammates with Brent Diaz at Lousiana Tech
- -Was teammates with former Major Leaguers Travis Hafner (2018) and Coco Crisp (2019) in Lake Erie
- -Was serving as the Graduate Manager for LA Tech before he was signed by the Diamondbacks  $\,$
- -Started high school career as a catcher...transitioned to pitching his sophomore year...was the staff ace his junior season, struck out 57 in 57.0 IP and a school record 1.94 ERA
- -During senior season, broke his own record, recorded a 1.48 ERA...named First Team All-State

# **CAREER TRANSACTIONS:**

Signed by the Milwaukee Brewers as a free agent on May, 10th 2021

Was originally signed by the Arizona Diamondbacks on February 26, 2020



#### 2020:

- -Pitched for the Winnipeg Goldeyes of the American Association
- -Compiled a 3-2 record with a 1.84 ERA in 22 games... pitched 29.1 innings, struck out 41 and walked just 8 men

#### 2019:

- -Pitched for the Lake Erie Crushers of the Frontier League
- -Struck out 89 batters across 67.0 IP...earned a 7-4 record in 38 games, all from the bullpen

# 2018:

- -Pitched for the Lake Erie Crushers of the Frontier League
- -Made 32 appearances, 44 strikeouts in 38.0 IP...3.08 ERA in first professional season

#### COLLEGE:

- -Started college career at Mesa CC...was an NJCAA All-American..9-1 record and a 1.93 ERA in 102.1 IP as a sophomore
- -Played last two years of college baseball at Louisiana Tech
- -2018: Was Tech's primary closer for the season...appeared in 18 games, led team with seven saves (T-3rd in C-USA)...posted a 2.89 ERA in 28.0 IP... allowed just one run in his final six appearances of
- allowed just one run in his final six appearances of the year (14.0 IP)...allowed just three of 13 inherited runners to score
- -2017: Made 18 appearances, started seven and worked 56.1 IP (3rd on team)..earned a 5-3 record with a 3.99 ERA...earned four saves...Moved to the bullpen halfway through the year

YEAR	TEAM	W	L	ERA	G	GS	CG	SHO	sv	IP	Н	R	ER	HR	НВ	BB	SO	AVG
2021	Carolina (A)	3	2	2.86	24	0	0	0	2	34.2	26	18	11	3	2	20	64	.197
2021	Wisconsin (A+)	1	1	3.86	6	0	0	0	0	9.1	10	6	4	3	1	4	16	.256
MiLB To	otals (1 season)	4	3	3.07	30	0	0	0	2	44.0	36	24	15	6	3	24	80	.211



**IP (START):** 3 IP (8/5/18 @ CLI) **STRIKEOUTS:** 8 (8/15/18 @ BUR) IP (RELIEF): 4.0 IP (3x, Last: 8/25/21 vs RCT) WALKS: 3 (4x, Last: 9/5/21 vs MIS) RUNS ALLOWED: 5 (2x, Last: 7/13/21 @ MTG) MOST HITS: 6 (6/30/18 vs CLI)

#### **SHUCK FACTS:**

- -During the summer of 2017 with the Orleans Firebirds (Cape Cod), Hintzen was teammates with Major Leaguers Lars Nootbar (STL), Daniel Lynch (KC), and Logan Gilbert
- -Played in the Arizona Fall League this past fall with the Salt River Rafters...went 0-1 with a 5.02 ERA in 11 relief appearances (14.1 IP, 9 h, 9r, 8er, 5bb, 16k)
- -Was also a varsity swimmer for three years at Greenwich High School
- -Recipient of the 2018 Brett Tomko Award (given to a college pitcher whose on-field performance is deemed the most outstanding at the Division II level)
- -Throws a knuckleball in his pitching arsenal...dad didn't want him throwing a breaking ball growing up in danger of arm problems...calls it a "glorified splitter"

#### CAREER TRANSACTIONS:

Selected by the Milwaukee Brewers in the 10th round (305th overall) of the 2018 MLB Draft

#### 2021:

- -Spent full season in Biloxi (AA)
- -T-5th in Double-A South in appearances (36)
- -Sported a scoreless streak of 9.0 innings from 8/15-8/25
- -Allowed just four earned runs in the month of August...held a 2.12 ERA in 17.0 IP....walked just five batters and struck out 23
- -Made spot start vs TNS (9/16)...2.0 IP and 2 strikeouts
- -Batters hit a mere .213 againt Hintzen with RISP

#### 2019:

- -Spent year with the Carolina Mudcats (A+)
- -T-3rd in appearances (42)...struck out side in 8th inning of season debut on 4/5 @ Down East

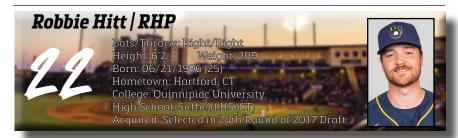
#### 2018:

- -Split time between Helena and Wisconsin
- -Promoted from Helena on 6/23
- -Went five outings in a row without giving up a run from 7/18-8/5 spanning 10.0 IP...fanned eight batters in 4.0 shutout innings on 8/15 @ Burlington



- -Started playing career at The University of the South -Transferred to Florida Southern College for junior
- -2018: Posted a 14-0 record with a 1.77 ERA in 32 appearances...punched out 114 in 96.0 IP and held the lowest WHIP (0.78) in the Sunshine State Conference... only walked 12 batters on the season
- -Played for the Orleans Firebirds of the Cape Cod Baseball League in the summer of 2017

YEAR	TEAM	W	L	ERA	G	GS	CG	SHO	SV	IP	Н	R	ER	HR	НВ	BB	SO	AVG
2018	Helena (RK)	0	0	0.00	2	0	0	0	1	3.1	1	0	0	0	0	1	7	.100
2018	Wisconsin (A)	3	1	1.22	15	1	0	0	1	36.1	32	16	13	2	2	10	41	.230
2019	Carolina (A+)	1	2	3.20	42	0	0	0	1	64.2	59	23	23	5	5	24	77	.241
2021	Biloxi (AA)	5	3	3.88	36	1	0	0	3	58.0	50	31	25	11	1	18	79	.230
MiLB To	otals (3 seasons)	9	6	3.38	95	2	0	0	6	162.1	142	70	61	18	8	53	204	.232



**IP (START):** N/A **STRIKEOUTS:** 5 (2x, Last: 8/10/19 vs SAL)

**IP (RELIEF)**: 3 IP (6x, Last: 8/23/18 vs QC) **WALKS**: 4 (8/23/19 vs LYN) **RUNS ALLOWED**: 6 (2x, Last: 5/21/19 vs PEO) **MOST HITS**: 9 (7/16/18 @ SB)

# **SHUCK FACTS:**

- -Earned All-State and All-Conference honors as a senior at Suffield High School
- -Was a two-sport athlete in baseball and basketball
- -Owns high school team records in ERA, strikeouts, wins, and batting average  $\,$

### **CAREER TRANSACTIONS:**

Selected by the Milwaukee Brewers in the 24th round (714th overall) of the 2017 MLB Draft

#### 2021:

- -Was with the Biloxi Shuckers all season
- -T-5th (with JT Hintzen) in Double-A South with 36 appearances  $\,$
- -In 8 appearances, didn't allow a run in the month of May...across 9.1 IP, struck out 9, allowed just 3 hits
- -13.0 inning scoreless streak (5/27-7/4)
- -Opponents hit just .208 off Hitt

#### 2019:

- -Started the year in Wisconsin, was later promoted to Carolina on 7/26
- -In Wisconsin, did not allow a run from 6/7-7/12...scoreless streak spanned 13 outings and 16.1  $\mbox{IP}$
- -Promoted on 7/26...struck out 5 batters over 2.0 scoreless innings of relief on 8/10 @ Winston Salem
- -Pitched for the Glendale Desert Dogs in the Arizona Fall League...went 1-0 with a 5.73 ERA in 8 relief appearances (11 IP, 8 H, 8 R, 7 ER, 6 BB, 14 K)

## 2018:

- -In Wisconsin (A)
- -Struck out season-best 5 over 2.1 IP of scroreless baseball on 6/21 @ Cedar Rapids...earned save in consecutive games 7/21-26



#### 2017

- -Spent the year in Helena (RK)
- -Retired all 8 hitters faced out of the bullpen on 7/7 vs Billings

### **COLLEGE:**

- -Played at Quinnipiac University
- **-2017**: 11 appearances, 10 starts...2-5 record with a 5.37 ERA in 58.2 IP (most on team)...first start vs Wake Forest... tossed 3.0 scoreless innings (3/3)
- -2016: Set the single-season program record with eight saves...is ranked second in program history with 10 saves...finished year 2-4 with a 6.18 ERA in 24 appearances and five starts
- -2015: T-2nd on team in appearances...made five starts, including postseason start...tied for team lead with 6 wins, 2nd with 49 strikeouts and 3rd with a 4.10 ERA
- -Played for the Ocean State Waves of the New England Collegiate Baseball League in the summer of 2016
- -Late call up to the Bourne Braves of the Cape Cod Baseball League in 2016
- -Majored in Business

YEAR	TEAM	W	L	ERA	G	GS	CG	SHO	sv	IP	Н	R	ER	HR	НВ	ВВ	so	AVG
2017	Helena (RK)	0	0	4.88	13	0	0	0	0	24.0	30	17	13	2	3	10	24	.306
2018	Wisconsin (A)	2	4	4.04	39	0	0	0	9	62.1	69	30	28	0	4	23	58	.286
2019	Wisconsin (A)	1	3	2.89	32	0	0	0	2	43.2	43	18	14	1	0	17	39	.261
2019	Carolina (A+)	0	0	2.93	12	0	0	0	0	15.1	18	5	5	1	0	11	16	.295
2021	Biloxi (AA)	4	1	2.98	36	0	0	0	1	42.1	33	18	14	4	5	20	47	.208
MiLB To	otals (4 seasons)	7	8	3.55	132	0	0	0	12	187.2	193	88	74	8	12	81	184	.267



# CAREER HIGHS

**HITS:** 4 (3x, Last: 8/11/21 @ DE)

**RUNS:** 5 (5/25/21 vs KAN)

HOME RUNS: 1 (3x, Last: 8/5/21 vs KAN)

**RBI:** 3 (2x, Last: 6/30/21 vs FAY)

STOLEN BASES: 2 (2x, Last: 8/10/21 @ DE)

HITTING STREAK: 13-games (5/19/21-6/6/21)

#### **SHUCK FACTS:**

- -Signing bonus of \$450,000 (3rd highest handed out by MIL in 2019 Draft)
- -Was one of seven Red Raiders selected in the 2019 draft. Was one of four chosen in the first 10 rounds
- -Played two seasons at Texas Tech, made it to the College World Series in Omaha both years
- -Had a 93% success rate on the basepaths (57-61) in his two years at Texas Tech
- -In 2019, 41 hits in Big 12 play ranked fourth among Red Raiders in program history...tied for eighth with 57 career
- -Holt was drafted with the 223rd pick of the 2019 Draft. Other famous 223rd overall picks? Dontrelle Willis in 2000 by the Chicago Cubs
- -Named All-Region Player of the Year and Houston County Player of the Year as a senior at Veterans HS -Highly touted recruited in high school...tabbed No. 126 overall by Perfect Game...No. 10 high school prospect in

# **CAREER TRANSACTIONS:**

Selected by the Milwaukee Brewers in the 7th round (223rd overall pick) of the 2019 MLB Draft

#### 2021:

Georgia

- -Started the season with Carolina (A) and ended with-Biloxi (AA)
- -Collected H in 17 of 22 games in May...career high 13game hitting streak started in May
- -Ranked among Low-A East leaders in OBP (4th, .403) and walks (T-4th, 62)...named best strike zone judgement in the Low-A East by Baseball America, as voted on by the league managers
- -Promoted to Biloxi on 8/17...started just 1-for-12 in first five games in August
- -Ended the season hitting .423 in the final 10 games in September

#### 2020:

-Spent the season at the Brewers Alternate Training Site in Appleton, WI

#### 2019:

-Started with the AZL Brewers, played in 2 games before being added to Rocky Mountain (RK)

- -Promoted to Vibes on 8/27
- -Appeared in 9 games...2 of 7 hits were home runs, both came in Grand Junction (8/31 and 9/2)

- -Played two seasons at Texas Tech University
- -2019: Hit .318 in 60 starts. was primary RF and leadoff hitter...missed four of the five last games after suffering injury in Super Regional vs Oklahoma St...2nd in Big 12 with 83 hits, led conference with 28 SB...compiled a streak of 31 straight games to reach base safely, longest on the team...
- -2018: Started all 65 games, 47 at 2B...hit leadoff the entire season. Batted .348 with 13 doubles, 3 triples and 6 home runs...drove in 44, .440 OBP...earned Honorable Mention PG All-American and first unanimous Freshman All-American in school history, Big-12 Freshman of the Year
- -Led the Red Raiders with 28 SB, 2nd on team with 30 multi-hit games...hit .393 at home...held team best 17-game hitting streak, reached base safely in first 29 games



YEAR	TEAM	AVG.	OBP	SLG	OPS	G	AB	R	Н	ТВ	2B	3B	HR	RBI	BB	SO	SB	CS
2019	AZL Brewers	.500	.571	.500	1.071	2	6	0	3	3	0	0	0	1	1	0	0	0
2019	Rocky Mtn. (Rk	() .219	.265	.438	.702	9	32	4	7	14	1	0	2	4	1	2	0	0
2021	Carolina (A)	.279	.403	.337	.740	82	323	70	90	109	14	1	1	36	62	47	17	2
2021	Biloxi (AA)	.316	.409	.368	.777	15	38	3	12	14	2	0	0	4	6	5	0	0
MiLB To	otals (2 seasons)	.281	.396	.351	.747	108	399	77	112	140	17	1	3	45	70	54	17	2

The Shuckers



# **CAREER HIGHS**

**HITS:** 5 (8/26/18 @ IND1) **RUNS:** 4 (5/7/21 vs BEL)

HOME RUNS: 1 (18x, Last: 9/10/21 @ PNS)

RBI: 3 (6/2/21 vs PEO)

**STOLEN BASES:** 2 (10x, Last: 7/25/21 vs SB) **HITTING STREAK:** 9-games (7/10/19-7/21/19)

#### **AWARDS & ACCOLADES**

High-A Central Player of the Month (May 2021) MiLB.com Organization All-Star (2021)

# **SHUCK FACTS:**

- -Was going to transfer to the University of Iowa prior to signing with the Brewers
- -Was previously drafted by the Kansas City Royals in the 19th round of the 2017 MLB Draft
- -Was a shortstop in college, starting playing outfield in 2019 with Wisconsin
- -While in Biloxi last year, played six different positions (LF, CF, RF,  $\,$  3B, SS, 2B)
- -In 2021, Played 43 of 69 games in CF for Wisconsin

#### **CAREER TRANSACTIONS:**

Selected by the Milwaukee Brewers in the 12th round (365th overall) of the 2018 MLB Draft.

#### 2021:

- -Started seaason in Wisconsin (A+), promoted to Biloxi on 8/9
- -Earned Brewers Co-Minor League Player of the Month and High-A Central Player of the Month honors for May (23 G, 326, 6 HR, 17 RBI, 9 SB)
- -Hit a home run in back-to-back games vs Rocket City (8/26, 8/27) and @ Pensacola (9/9 and 9/10)
- -Stole 9 bases in May and July
- -Named MiLB.com Organizational All-Star

#### **ZUZU**

-Played for the Joliet Slammers in the City of Champions  $\operatorname{\mathsf{Cup}}$ 

#### 2019:

- -Spent full season in Wisconsin (A)
- -Season long 8-game hitting streak (7/10-7/19)
- -First career home run @ Cedar Rapids (6/26)

#### 2018:

- -Played 2018 season with the AZL Brewers
- -Career high 5-for-5 with 2 RBI and 2 runs @ AZL Indians1 (8/26), final game of season
- -Reach base in 12 of 17 games played



# COLLEGE:

- -Played at Kirkwood CC
- **-2018**: Slashed .401/.483/.572...hit 22 doubles, five triples, two home runs, and drove in 45 runs...collected 40 stolen bases in 60 games...served as the leadoff hitter
- -Named Second Team All-Region
- -Helped Eagles to NJCAA Division II World Series
- -Played for the Waterloo Bucks of the Northwoods League in 2017

YEAR	TEAM	AVG.	OBP	SLG	OPS	G	AB	R	Н	TB	2B	3B	HR	RBI	BB	SO	SB	CS
2018	AZL Brewers	.311	.398	.350	.748	28	103	15	32	36	4	0	0	6	14	24	12	4
2019	Wisconsin (A)	.235	.329	.317	.647	91	293	35	69	93	12	3	2	22	37	94	19	8
2020	Joliet - IND	.214	.357	.268	.624	20	56	12	12	15	1	1	0	5	10	9	9	4
2021	Wisonsin (A+)	.248	.361	.465	.826	69	258	65	64	120	12	4	12	36	34	88	20	3
2021	Biloxi (AA)	.235	.318	.429	.747	28	98	18	23	42	5	1	4	15	12	44	4	3
MiLB To	otals (3 seasons)	.250	.348	.287	.735	376	752	133	188	291	33	8	18	79	97	250	55	18



HITS: 3 (2x, Last: 8/23/19 vs ORM)

**RUNS:** 4 (8/23/19 vs ORM)

**HOME RUNS:** 1 (10x, Last: 9/14/21 @ GL)

**RBI:** 4 (3x, Last: 7/3/21 @ BEL)

**STOLEN BASES:** 1 (4x, Last: 9/8/21 vs CR)

HITTING STREAK: 4-games (6/22/21-6/29/21)

#### SHUCK FACTS:

-Was a semifinalist for the Buster Posey National Catcher of the Year award in 2019...Adley Rutschman (1st overall pick by BAL in 2019 Draft) and Maverick Handley (6th round pick by BAL in 2019 Draft) took home Co-Defensive Players of the Year Award in Pac-12

- -Just the second catcher in program history to be named All-Pac-12 in back-to-back seasons (Joey Morgan, 16-17)
- -Wants to be a physical therapist or a baseball agent after baseball career
- -Named Mission League MVP, First Team All-State, First Team CIF as a senior in high school
- -Was 119th overall high school prospect by Perfect Game
- -Named to California Area Code Team
- -Played for USA Baseball 17U National Team Development Program

#### **CAREER TRANSACTIONS:**

Selected by the Milwaukee Brewers in the 4th round (133rd overall) of the 2019 MLB Draft

# 2021:

- -Played the full year in Wisconsin (A+)
- -Hit .278 in July...included four multi-hit games,
- included season high 4 RBI @ Beloit (7/3)
- -Finished season with a hit in final three games... 2 of those 3 hits were home runs

#### 2020:

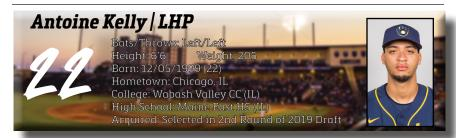
-Played for the Fargo-Moorhead RedHawks of the independent American Association...also played in the Australian Baseball League for the Brisbane Bandits

#### 2019:

- -Played most of the year in Rocky Mountain (RK), late season call up to Carolina (A+)
- -Promoted to Carolina on 8/29
- -First professional home run @ Grand Junction (7/2)
- -Crushed 5 home runs in July...9 of 21 hits in the month went for extra bases

- -Played 3 seasons at the University of Washington
- -2019: Named All-Pac-12, All-Pac-12 Defensive Honorable Mention...led team with .339 average, .532 slugging percentage, .506 on-base percentage, and 50 RBI...broke UW's single-season record with 59 walks... reached base in 49 of 52 games...17 multi-walk games -2018: Named All-Pac-12...hitting .293 with 6 HR and 37 RBI...only Husky to play and start all 61 games...led team with 20 doubles and 31 walks...hit .336 in Pac-12 play (7th in conference)
- -2017: Led all UW freshman with 29 starts (13 at DH, 6 at C, 10 in LF)...voted Newcomer of the Year by his teammates...slashed .237/.325/330 2 HR and 20 RBI... in college debut, went 2-for-4 with a double, 3-run HR and 5 RBI at Santa Clara (2/19)
- -Played for the Chatham Anglers of the Cape Cod Baseball League in 2018
- -Played for the La Crosse Loggers in the Northwoods League in 2017
- -Played for the Corvallis Knights of the West Coast League in 2016

YEAR	TEAM	AVG.	OBP	SLG	OPS	G	AB	R	Н	TB	2B	3B	HR	RBI	BB	SO	SB	CS
2019	Rocky Mtn. (R	K) .255	.350	.475	.825	40	141	25	36	67	11	1	6	25	20	36	2	1
2019	Carolina (A+	.000	.167	.000	.167	2	5	0	0	0	0	0	0	0	1	2	0	0
2020	Fargo-Moorhea	ad .232	.279	.339	.618	21	56	6	13	19	3	0	1	2	4	16	0	1
2021	Wisconsin (A-	+) .186	.279	.286	.565	70	231	23	43	66	11	0	4	26	26	81	2	0
MiLB 7	Totals (2 seasons	s) .210	.304	.353	.657	112	377	48	79	133	22	1	10	51	47	119	4	1



IP (START): 5 IP (8/17/19 @RAN) IP (RELIEF): 1 IP (7/13/21 vs ATH)

**RUNS ALLOWED:** 8 (9/9/21 vs CR)

**STRIKEOUTS**: 8 (8/10/19 @ BRG)

**WALKS:** 5 (8/13/21 @ DE)

MOST HITS: 5 (3x, Last: 8/7/21 vs KAN)

#### SHUCK FACTS:

- -Was travel teammates at the 2017 WWBA World Championship with Alex Binelas (3rd round pick by the Brewers in the 2021 MLB Draft)
- -Was one of five players from Wabash Valley CC selected in the draft
- -Was also drafted by the San Diego Padres in the 13th round of the 2018 MLB Draft...opted not to sign
- -Tabbed a Top 500 player out of high school by Perfect Game...No. 24 in Illinois, No. 6 LHP
- -Named Brewers' No. 15 prospect by MLB Pipeline

# **CAREER TRANSACTIONS:**

Selected by the Milwaukee Brewers in the 2nd round (65th overall) of the 2019 MLB Draft

# 2021:

- -Entered the season as the fourth-best prospect in the organization, according to Baseball America  $\,$
- -Played at three different levels, recovering from thorasic outlet surgery  $\,$
- -Made one appearance with the AZL Brewers before promoted to Carolina on 7/18...fired 4.1 innings, allowing just one run on five hits and punching out 7 vs Kannapolis (8/7)
- -Assigned to Wisconsin on 9/3...made one start vs Cedar Rapids

### 2020:

- -Spent the season at the Brewers Alternate Training Site...underwent pectoralis minor releases surgery and first rib resection surgery on 11/15
- -Entered the season as the eighth-best prospect in the organization, according to Baseball America

# 2019:

- -Pitched for both AZL Brewers and Wisconsin (A)
  -In the AZL, did not allow a run in first 10.1 IP...struck
  out a season best eight in 4.0 innings on 7/27 @ AZL
  Mariners
- -Promoted to Wisconsin on 8/29...made Midwest League debut that night vs Kane County

#### COLLEGE:

- -Played at Wabash Valley CC (IL)
- -2019: Went 9-0 with a 1.88 ERA in 13 starts. Struck out 112 over 52.2 IP...WCC finished the season 55-4 and was ranked No. 1 in the country



YEAR	TEAM	W	L	ERA	G	GS	CG	SHO	sv	IP	Н	R	ER	HR	НВ	ВВ	so	AVG
2019	AZL Brewers	0	0	1.29	9	9	0	0	0	28.1	21	4	4	0	0	5	41	.208
2019	Wisconsin (A)	0	1	18.00	1	1	0	0	0	3.0	5	6	6	2	0	4	4	.417
2021	AZL Brewers	0	0	0.00	1	0	0	0	0	1.0	0	0	0	0	0	0	0	.000
2021	Carolina (A)	0	1	6.88	7	7	0	0	0	17.0	13	13	13	0	1	16	24	.213
2021	Wisconsin (A+)	0	1	54.00	1	1	0	0	0	1.1	3	8	8	0	2	3	3	.500
MiLB To	otals (2 seasons)	0	3	5.47	19	18	0	0	0	51.0	42	31	31	2	3	28	72	.230



# CAREER HIGHS

IP (START): 6.2 IP (7/31/21 @ LYN) **IP (RELIEF):** 5.2 IP (7/24/21 vs DE) RUNS ALLOWED: 6 (9/8/21 vs CR)

STRIKEOUTS: 11 (2x, Last: 7/31/21 @ LYN)

WALKS: 6 (8/19/21 @ CR)

MOST HITS: 6 (4x, Last: 9/8/21 vs CR)

#### SHUCK FACTS:

- -Ranked second in Division II in strikeouts (64) in 2020 -Pitched at the University of Notre Dame in 2018, and the College of Central Florida in 2019
- -Holds Eastern York HS record for strikeouts (289)
- -Credits Zach Bove, pitching coach at College of Central Florida, with his turnaround. Bove is now the Assistant Pitching Coordinator with the Minnesota Twins -Tabbed Top 500 player out of high school by Perfect
- Game...No. 21 overall in PA, No. 3 LHP in PA
- -Famous University of Tampa Alumni: Lou Piniella, Tino Martinez

#### CAREER TRANSACTIONS:

Signed by the Milwaukee Brewers as a free agent on July 17, 2020

#### **COLLEGE:**

- -Played one year at the University of Tampa
- -Started college career at Notre Dame...pitched in 12 games in 2018...pitched for the College of Central Florida in 2019
- -2020: Started 6 games...finished 4-1 in 35.1 IP with a 2.55 ERA...picked up the win against No. 5 Florida Southern. Fired 7.0 innings, allowed just 1 run on 2 hits and struck out 15 (2/21)
- -2019: Appeared in 16 games, started 13...finished with a 6-1 record and 4.66 ERA in 65.2 IP...struck out 86 batters
- -2018: Logged 5.2 IP in 12 appearances for the Irish... struck out four batters
- -Majored in Sports Management

### 2021:

- -Spent time in Carolina (A) and Wisconsin (A+)
- -Earned Brewers Co-Minor League Pitcher of the Month honors for July after going 3-1 with a 3.10 ERA in 5 games, 4 starts (29 IP, 45 K)
- -In July, struck out 11 batters in each of his first and last start of the month
- -Promoted to Wisconsin (A+) on 8/14
- -First start in High-A...allowed just one hit across 3.2 IP...struck out 5



YEAR	TEAM	W	L	ERA	G	GS	CG	SHO	SV	IP	Н	R	ER	HR	HB	BB	SO	AVG
2021	Carolina (A)	7	2	3.84	16	13	0	0	0	75.0	61	35	32	8	6	35	103	.223
2021	Wisconsin (A+)	1	1	6.04	5	5	0	0	0	22.1	21	18	15	4	0	14	25	.233
MiLB T	otals (1 season)	8	3	4.35	21	18	0	0	0	97.1	82	53	47	12	6	49	128	.225
			4.4										000	0 D				



**HITS:** 4 (3x, Last: 7/4/21 @ PNS) **RUNS:** 4 (7/12/16 vs DSL NYY2) **HOME RUNS:** 2 (5/14/21 @ PEO)

**RBI:** 3 (6x, Last: 7/31/21 vs CR) **STOLEN BASES:** 3 (8/6/17 @ CUB)

**HITTING STREAK:** 10-games (7/25/17-8/6-17)

#### **AWARDS & ACCOLADES**

MID Mid-Season All-Star (2019)

#### SHUCK FACTS:

- -Played in the Venezuelan Winter League for the Tiburones de La Guaira this past offseason...hit .250 in 27 games
- -Was teammates with former Milwaukee Brewer Junior Guerra (played for Brewers from 2016-2019)
- -Was signed by the Brewers for \$450,000

# **CAREER TRANSACTIONS:**

Signed by the Milwaukee Brewers on July 2, 2015

## 2021:

- -Shuffled between three different levels
- -Played the first four games in Biloxi...got at-bats in 3 of the 4...hits in all three games
- -Assigned to Wisconsin (A+) on 5/11...finished May with 12 hits in Wisconsin, 5 of 12 went for extra bases, including 3 HR
- -Promoted to Nashville (AAA) on 6/22...appeared in six games
- -Reassigned to Biloxi on 7/2...went 4-for-12 in five games
- -Reassigned to Wisconsin on  $7/13\dots$
- -Promoted back to Biloxi on 8/9

### 2019:

- -Played in Wisconsin (A+)
- -Named a Mid-Season MWL All-Star...went 4-for-4 on 4/17 at Beloit...had back-to-back three-hit games on 5/13-14 vs Kane County...then went 4-for-5 the next night against the Cougars...doubled twice on 8/23 vs Burlingon and 8/30 vs Kane County

#### 2018:

- -Played in Helena (RK)
- -Went 3-for-4 with a triple on 7/20 vs Idaho Falls and again on 7/28 at Great Falls...drove in final ever Helena Brewers run with a 7th inning groundout on 9/6 at Missoula

#### 2017:

- -Played with AZL Brewers
- -Led the Arizona League in runs (50) and at-bats (216) and ranked second in steals (29)
- -Sported a 10-game hitting streak from 7/25-8/6... belted first pro home run on 8/11 vs AZL D'Backs...had a trio of three-hit games from 8/5-8/11

#### 2016:

- -Suited up for the DSL Brewers
- -Had a combined five hits in his first two pro games on 6/4 and 6/6 against DSL Angels...scored 4 runs without a hit on 7/12 vs DSL Yankees 2

YEAR	TEAM	AVG.	OBP	SLG	OPS	G	AB	R	Н	TB	2B	3B	HR	RBI	BB	SO	SB	CS
2016	DSL Brewers	.232	.342	.276	.618	60	203	34	47	56	7	1	0	21	30	28	12	6
2017	AZL Brewers	.255	.321	.324	.645	50	216	50	55	70	6	3	1	21	20	38	29	5
2018	Helena (RK)	.281	.338	.372	.710	60	196	34	55	73	9	3	1	22	16	32	8	6
2019	Wisconsin (A)	.240	.292	.297	.589	122	445	55	107	132	14	4	1	37	30	83	23	5
2021	Wisconsin (A+)	.252	.357	.374	.731	36	123	19	31	46	6	0	3	18	15	42	4	1
2021	Biloxi (AA)	.304	.333	.391	.724	17	46	2	14	18	4	0	0	3	2	11	0	1
2021	Nashville (AAA	.143	.250	.143	.393	6	7	2	1	1	0	0	0	0	1	3	1	0
MiLB T	otals (5 seasons	.251	.321	.320	.641	509	1236	196	310	396	46	11	6	122	114	237	77	24



**IP (START):** 6.1 IP (7/16/19 vs GTF) **IP (RELIEF):** 6.0 IP (6/13/15 vs DSL PIR) RUNS ALLOWED: 7 (7/3/14 vs DSL TIG)

**STRIKEOUTS:** 11 (2x, Last: 8/13/19 @ GTF)

WALKS: 3 (5x, Last: 7/8/21 vs QC) MOST HITS: 9 (7/13/14 vs DSL TIG)

#### **AWARDS & ACCOLADES**

Pioneer League Pitcher of the Year (2019)

#### SHUCK FACTS:

- -Pitched the final 4.0 innings of a no-hitter in Wisconsin... Justin Bullock started the first 5.0 innings
- -Was the second no-hitter the Timber Rattlers threw last year (6/10/21)

### **CAREER TRANSACTIONS:**

Signed by the Milwaukee Brewers as a free agent on July 11, 2013

Released by the Brewers on 5/31/20

Signed by the Brewers as a free agent on 5/18/21

#### 2021:

- -Spent parts of season in Wisconsin (A+) and Biloxi (AA) -Last four apperances with Timber Rattlers were out of the rotation...allowed three earned runs in first 29.1 IP... sported an ERA of 0.92 and a WHIP of 0.58
- -Promoted to Biloxi on 7/27
- -In 6 starts in Biloxi, fired 6.0+ IP in 3 of them
- -Assigned to the 7-day IL on 8/27...activated on 9/28



- -Played Primarily with Rocky Mtn. (RK)...made one start with San Antonio (AAA)
- -Led the Pioneer League with a 3.58 ERA. 2nd in WHIP (1.14), 3rd in IP (70.1), 4th in opponent average (.254), and T-4th in strikeouts (70)...named Pioneer League Pitcher of the Week 8/12-8/18 after working 6.0 scoreless innings with 11 strikeouts on 8/13 @ Great Falls (2h, 1bb)
- -Promoted to San Antonio (AAA) on 8/31...allowed just one run on four hits, struck out five and walked one in 5.0 innings (9/2)
- -Reassigned back to Vibes on 9/3...allowed just four earned runs in last 5 starts of season (26.1 IP, 34 K, 2 BB)

#### 2017:

-Did not pitch due to injury

#### 2016:

-Did not pitch due to injury

YEAR	TEAM	w	L	ERA	G	GS	CG	SHO	sv	IP	Н	R	ER	HR	НВ	ВВ	so	AVG
2014	DSL Brewers	1	2	3.51	12	0	0	0	3	33.1	39	16	13	0	1	10	16	.302
2015	DSL Brewers	4	2	1.46	9	8	1	0	0	55.2	46	18	9	1	3	10	49	.220
2018	AZL Brewers	2	2	3.38	11	4	0	0	0	29.1	21	13	11	2	4	7	22	.196
2019	Rocky Mtn.(RK)	3	4	3.58	14	14	0	0	0	70.1	70	33	28	9	1	10	70	.254
2019	San Antonio (AAA)	0	0	1.80	1	1	0	0	0	5.0	4	1	1	0	0	1	5	.235
2021	Wisconsin (A+)	3	1	1.79	9	5	0	0	2	40.1	22	9	8	5	1	6	48	.155
2021	Biloxi (AA)	1	3	3.07	6	6	0	0	0	29.1	27	10	10	4	0	4	26	.241
MiLB T	Totals (5 seasons)	14	14	2.73	62	38	1	0	5	263.1	229	100	80	21	10	48	236	.231



HITS: 4 (2x, Last: 8/1/19 vs DE)

RUNS: 4 (5/11/19 vs MB)

HOME RUNS: 2 (3x, Last: 6/4/19 vs FRE)

RBI: 5 (7/10/17 @ WSX)

STOLEN BASES: 2 (8/25/18 @ CLI)

HITTING STREAK: 10-games (6/12/18-6/26/18)

#### SHUCK FACTS:

- -Was committed to the University of Texas before signing with the Brewers
- -Signed for \$2,352,000 (\$1,983,600 slot value)
- -Perfect Game rated Lutz as the No. 39 player overall... No. 4 in TX, No. 2 OF in the state
- -Was the highest rated player in the Longhorns recruiting class
- -Travel ball teammates with Asa Lacy (1st round pick by KC in 2017 MLB Draft), Zach DeLoach (2nd round pick by SEA in 2020) and Justin Bullock (16th round pick by MIL in 2017)

# **CAREER TRANSACTIONS:**

Selected by the Milwaukee Brewers in the Competitive Balance Round A (34th overall) in the 2017 MLB Draft

#### 2021:

- -Played full season in Biloxi (AA)
- -Hit 3 HR in a 4-game stretch from 5/8-5/13...three straight multi-hit games...6 of 7 hits in the 4-game span were XBH
- -Placed on the 7-day IL on 7/2 with a broken bone in his hand...activated on 8/19
- -After return, hit .286 to end the month (8 games)

#### 2020:

- -Spent the season at the Alternate Training Site in Appleton, WI
- -Entered the season as the second-best prospect in the organization, according to Baseball America
- -Was added to the 60-player pool in the 2020 season... along with INF Brice Turang, C/OF Thomas Dillard, LHP Antoine Kelly, LHP Ethan Small, and OF Corey Ray

#### 2019:

- -Played the full year in Carolina (A+)
- -Entered the season as the seventh-best prospect in the organization, according to Baseball America
- -Finished T-5th in Carolina League with 13 HR, T-7th in 2B (24)...homered twice and drove in 4 runs on 6/4 vs Frederick...went 4-for-5 with a HR on 8/1 vs Down East...had a three-hit game the next night at Winston Salem...had back-to-back three-hit games on 8/6-8 @ Down East

### 2018:

- Played in Wisconsin (A)
- -T-2nd in Midwest League in 2B (33) and 3rd in XBH (49)...10-game hitting streak from 6/12-6/26...had 3 consecutive three-hit games from 6/29-7/2...doubled twice and drove in three runs on 7/15 @ South Bend and 8/17 @ Burlington
- -Entered the sesaon as the eighth-best prospect in the organization, according to Baseball America

#### 2017:

- -Split time in AZL Brewers and Rocky Mountain (RK) -In AZL, homered twice and drove in 5 runs in pro debut on 7/10 @ AZL White Sox...had three hits in his next game on 7/12 vs AZL Angels with a triple...also went 3-for-5 with a triple on 7/19 vs AZL Padres 1
- -Promoted to Helena on 8/3...had 2 hits in each of his first three Helena contests...homered twice on 8/8 @ Orem...had 12-multi-hit games out of 24 total games in the Pioneer League

YEAR	TEAM	AVG.	OBP	SLG	OPS	G	AB	R	Н	TB	2B	3B	HR	RBI	BB	SO	SB	CS
2017	AZL Brewers	.279	.347	.559	.905	16	68	12	19	38	4	3	3	11	4	21	1	0
2017	Helena (RK)	.333	.432	.559	.992	24	93	23	31	52	1	1	6	16	12	21	2	4
2018	Wisconsin (A)	.245	.321	.421	.742	119	444	63	109	187	33	3	13	63	46	139	9	3
2019	Carolina (A+)	.255	.335	.419	.754	112	420	62	107	176	24	3	13	54	46	137	3	2
2021	Biloxi (AA)	.217	.291	.363	.654	64	240	25	52	82	12	1	7	31	20	86	2	5
MiLB To	tals (4 seasons)	.251	.330	.427	.757	335	1265	185	318	540	74	11	42	175	128	404	17	14



# CAREER HIGHS

**IP (START):** 5.0 IP (3x, Last: 9/2/21 vs BEL) **IP (RELIEF):** 5.0 IP (9/9/21 vs CR)

RUNS ALLOWED: 7 (9/16/21 @ GL)

STRIKEOUTS: 10 (8/21/18 vs ORM) **WALKS:** 4 (2x, Last: 6/29/21 @ FAY)

MOST HITS: 7 (9/16/21@GL)

#### SHUCK FACTS:

-Was summer ball teammates with fellow Brewers Minor Leaguer Noah Zavolas and Red Sox OF Jarren Duran while with the Wareham Gatemen (2017)

- -In 2018, was teammates with Cade Cavalli (1st round pick by WAS in 2020) and Bryson Stott (Phillies No. 3 prospect by BA)
- -College teammates with OF/1B Andrew Vaughn (CWS)
- -Was one of five players from Cal selected in 2018 MLB
- -In high school, was an All-State selection in 2015 as a senior...also named League MVP...went 9-1 with 110 strikeouts

#### CAREER TRANSACTIONS:

Selected by the Milwaukee Brewers in the 20th round (605th overall) of the 2018 MLB Draft

#### 2021:

- -Split time between Carolina (A) and Wisconsin (A+)
- -Worked primarily out of the bullpen for the Mudcats... started two games
- -Allowed just one earned run in 14.1 IP in June... included a 9.2 scoreless innings streak
- -Promoted to Timber Rattlers on 7/27
- -Started vs Cedar Rapids on 7/29...struck out four, allowed five hits in 5.0 scoreless frames

### 2019:

- -Started in AZL, promoted to Wisconsin on 8/1
- -In 2019 debut, struck out the side in scoreless inning on 6/25 vs AZL WSX
- -Allowed just one earned run in Wisconsin in final four appearances

#### 2018:

-Spent full season with Rocky Mountain Vibes (2019)

-Moved to the rotation in mid-August...3 starts in August, went 6.0+ innings in two of them...overall, sported a 2.08 ERA in 21.1 IP in August, collected 33 strikeouts

- -Played 3 seasons at the University of California, Berkeley
- -2018: 19 appearances, 5 starts on the season...finished 1-1 with a 3.47 ERA in 46.2 IP...recorded 45 strikeouts and help opponents to a .233 average
- -2017: Appeared in 17 games, made 12 starts...compiled a 4-3 record with a 4.76 ERA...second on team in wins and 73.2 IP...finished season with 45 strikeouts...tossed only Cal complete game of the season, struck out 10 (Cal season high) in a 3-1 win @ Pepperdine (3/12)
- -2016: Appeared in 21 games, started 2...finished season with a 2.49 ERA, held opposing hitters to a .221 batting average (3rd lowest on team)...threw a career-high 6.0 innings @ Northwestern (5/15)...punched out 6 @ Arizona State (4/15)
- -Played for the Bellingham Bells of the West Coast League in 2016
- -Played for the Wareham Gatemen of the Cape Cod Baseball League in 2017 and 2018

YEAR	TEAM	W	L	ERA	G	GS	CG	SHO	SV	IP	Н	R	ER	HR	HB	BB	SO	AVG
2018	Rocky Mtn. (RK)	3	2	2.75	12	2	0	0	0	36.0	27	14	11	1	2	14	49	.209
2019	AZL Brewers	0	3	4.19	8	6	0	0	0	19.1	19	12	9	1	1	12	30	.257
2019	Wisconsin (A)	1	2	7.62	9	0	0	0	0	13.0	20	16	11	4	1	7	15	.333
2021	Carolina (A)	2	0	1.80	16	2	0	0	1	40.0	25	9	8	4	3	21	56	.235
2021	Wisconsin (A+)	1	2	6.55	8	7	0	0	0	34.1	42	25	25	8	3	14	39	.290
MiLB T	otals (3 seasons)	7	9	4.04	53	17	0	0	1	142.2	133	76	864	19	10	68	189	.243



**HITS:** 4 (9/4/17 vs MIS) **RUNS:** 3 (7/11/18 @ IDF)

**HOME RUNS:** 1 (26x, Last: 9/18/21 @ GL)

**RBI:** 4 (7x, Last: 8/15/21 vs GL) **STOLEN BASES:** 2 (4/14/19 vs OC)

**HITTING STREAK:** 10-games (6/15/18-6/25/18)

#### SHUCK FACTS:

-One round after McClanahan was picked, the Cleveland Guardians selected Zach Plesac in the 12th round of the 2016 MLB Draft

- -Had signed a letter of intent with Arizona State University before signing with the Brewers
- -Was a piece of the same Sun Devils recruiting class that boasted Gavin Lux (LAD), Bo Bichette (TOR) and Hunter Bishop (1st round pick by SF Giants in 2019)
- -Named No. 123 player overall by Perfect Game...No. 1 player in Arizona

#### **CAREER TRANSACTIONS:**

Selected by the Milwaukee Brewers in the 11th round (321st overall) of the 2016 MLB Draft

# 2021:

- -Full year in Wisconsin (A+)
- -Tied HR career-high (8)
- -First game of season...went 2-for-4, 2B, HR and 3 RBI vs Beloit (5/5)  $\,$
- -Ended the season going 3-for-4 @ Great Lakes (9/19)... was first 3-hit game of season

#### 2019:

-In Wisconsin (A)...had three hits including a HR on 5/1 @ Lansing...homered and drove in four runs on 7/26 @ Cedar Rapids...went 3-for-4 vs Peoria (8/4)

### 2018:

- -Started year in the Pioneer League with the Helena Brewers (RK)
- -Named a Mid-Season PBL All-Star...hit safely in first 10 games...tripled and homered on 7/11 @ Idaho Falls...had three consectuive three-hit games 7/13-15
- -Promoted to Wisconsin (A) on 8/9...homered and drove in three runs on 8/13  $\varpi$  Beloit

# 2017:

- -Played season in Helena (RK)
- -T-5th in the Pioneer League in walks (39)
- -Homered and drove in 4 runs as part of a 3-for-4 game on 7/17 @ Ogden...had three consective two-hit games from 8/19-22...went 4-for-6 vs Missoula

# 2016:

- -Spent year in the AZL
- -Had 11-multi-hit games...went 3-for-5 and drove in three runs on 7/30 @ AZL Indians



YEAR	TEAM	AVG.	OBP	SLG	OPS	G	AB	R	Н	TB	2B	3B	HR	RBI	BB	SO	SB	CS
2016	AZL Brewers	.208	.277	.333	.610	35	144	22	30	48	7	1	3	14	11	45	1	2
2017	Helena (RK)	.234	.339	.315	.654	63	235	33	55	74	8	1	3	30	39	78	5	5
2018	Helena (RK)	.301	.382	.541	.923	49	183	30	55	99	14	3	8	35	24	55	3	4
2018	Wisconsin (A)	.171	.261	.237	.498	21	76	8	13	18	2	0	1	8	6	33	0	0
2019	Wisconsin (A)	.194	.307	.256	.563	113	386	35	75	99	13	1	3	44	57	110	9	5
2021	Wisconsin (A+)	.205	.307	.354	.661	79	254	40	52	90	14	0	8	40	37	117	1	3
MiLB To	otals (5 seasons)	.219	.318	.335	.653	573	1278	168	280	428	58	6	26	171	174	438	19	19



# **CAREER HIGHS**

HITS: 4 (2x, Last: 7/14/21 @ KAN) **RUNS:** 3 (4x, Last: 7/11/18 @ IDF) HOME RUNS: 2 (7/14/21 @ KAN)

RBI: 9 (7/14/21 @ KAN)

STOLEN BASES: 1 (2x, Last: 9/4/21 vs BEL) HITTING STREAK: 9-games (8/17/21-8/27/21)

#### **AWARDS & ACCOLADES**

MiLB.com Organization All-Star (2021)

#### SHUCK FACTS:

-Was teammates with Brewers Minor Leaguer Nick Kahle, 2020 MLB 1st overall pick Spencer Torkelson and RHP Alek Manoah (TOR) during the 2018 Cape Cod Summer League season

-In his two years with the Brewers, McGee has played six different positions in the field (LF, RF, 1B, 2B, 3B, P)

- -Enrolled at UNC in January of 2017 after graduating early from high school
- -Past ACC Freshman of the Year Winners: Matt Wieters. Marcus Stroman, Brendan McKay, and Carlos Rodon -Led C.B. Aycock to a 3A Title as a junior...earned
- All-County honors
- -Member of the National Honor Society

### CAREER TRANSACTIONS:

Selected by the Milwaukee Brewers in the 18th round (553rd overall) of the 2019 MLB Draft

#### 2021:

- -Spent most of season in Carolina (A), called up to Wisconsin (A+) on 8/24
- -Crushed 5 HR and drove in 21 runs in July...hit .337 and held an OPS of 1.091
- -Career high 2 HR and 9 RBI performance on 7/14 @ Kannapolis (Mudcats single-game record in RBI)
- -Tallied 17-multi-hit games and 12-mulit-RBI games
- -In Wisconsin, collected hits in 5 of last 7 games to end the year

#### 2019:

- -Played for the AZL Brewers
- -First professional home run on 7/6 vs AZL Padres1
- -Walked 10 times in final 49 at-bats
- -Season-high .289 average in the month of August


### **COLLEGE:**

-Played three seasons at UNC

-2019: Started 64 games...hit .278 with 7 HR and 46 RBI... walked 51 times for a career high .419 on-base percentage...in final game of college career at Super Regional vs Auburn, went 2-for-3 with HR 3 RBI and 2 BB

-2018: Started 55 of 59 games...primarily played in left or right field...hit .257 with 28 RBI, 26 runs and 2 HR..started all 8 games in postseason play

-2017: Hit .327 with seven homers, 10 doubles and 46 RBI.. made 57 starts, primarily at designated hitter...Consesus Freshman All-American, became the 6th player in program history to capture the ACC Freshman of the Year Award...collected 24-multi-hit games, 12-multi-RBI games -Played for the Chatham Anglers of the Cape Cod Baseball in 2018 and 2019



YEAR	TEAM	AVG.	OBP	SLG	OPS	G	AB	R	Н	ТВ	2B	3B	HR	RBI	ВВ	so	SB	CS
2019	AZL Brewers	.230	.329	.372	.701	43	148	18	34	55	11	2	2	22	18	39	1	0
2021	Carolina (A)	.301	.434	.519	.953	72	239	52	72	124	20	1	10	54	54	92	0	1
2021	Wisconsin (A+	.224	.367	.347	.714	15	49	12	11	17	3	0	1	2	11	15	1	0
MiLB To	otals (2 seasons)	.268	.393	.450	.843	130	436	82	117	196	34	3	13	78	83	146	2	1



HITS: 4 (7/4/21 @ BEL)

**RUNS:** 4 (2x, Last: 7/4/21 @ BEL) **HOME RUNS:** 2 (7/4/21 @ BEL)

**RBI:** 6 (7/4/21 @ BEL)

**STOLEN BASES:** 2 (3x, Last: 8/26/21 vs RCT) **HITTING STREAK:** 7-games (6/1/21-6/10/21)

#### **AWARDS & ACCOLADES**

High-A Central Offensive Player of the Week (07/04/21)

#### SHUCK FACTS:

- -Was originally drafted by the Oakland Athletics in the 14th round of the 2017 MLB Draft
- -Became 3rd highest ever draft pick out of Orange Lutheran HS, following Gerritt Cole (1st overall in 2011 by Pittsburgh Pirates) and Cole Winn (15th overall in 2018 by Texas Rangers)
- -Was Bruins highest-selected position player drafted since Chase Utley (No. 15-Philadelphia in 2000) and highest-selected outfielder since Shane Mack (No. 11, San Diego in 1984)
- -Ranked second in all-time triples at UCLA (15)
- -Played for the U.S. National Collegiate Team in 2019
- -Played in 2016 Under Armour All-America Game at Wrigley Field...on team with JeVon Ward (MIL), Hunter Greene (CIN), Shane Baz (TB), and Royce Lewis (MIN)
- -Named No. 32 HS player overall by Perfect Game...No. 9 in California
- -Teammates with fellow Shucker Nick Kahle during the 2015 WWBA World Championship
- -Type-1 Diabetic since he was nine years old
- -His wife, Hayley Cruse-Mitchell, was a star softball player at the University of Oregon and now plays for the USSSA Pride of the Women's Professional Fastpitch (WPF)

#### **CAREER TRANSACTIONS:**

Selected by the Milwaukee Brewers in the 1st round (20th overall) of the 2020 MLB Draft

#### 2021:

- -Split season in Wisconson (A+) and Biloxi (AA)
- -First professional home run on 6/2 vs Peoria...finshed game 2-for-4 with 4 RBI and two walks
- -Season-high 2 HR and 6 RBI in final game with the Timber Rattlers (7/4 @ Beloit)
- -Named High-A Central Offensive Player of the Week (7/4)...batted .480 (12-for-25) with 2 HR and 7 RBI...batted .367 (11-for-30) with 1 HR and 6 RBI in 22 games during 2021 Spring Training
- -Promoted to Shuckers on 7/6
- -First Double-A home run in Montgomery (7/14)
- -Collected three hits and 4 RBI @ Mississippi (7/24)

### **COLLEGE:**

- -Played three seasons at UCLA
- **-2020**: Started all 15 games in CF...slashed 355/.425/.484...struck out just three times in 62 at-bats, 12th toughest hitter to strikeout in NCAA...closed the year on a 10-game hitting streak...led team in runs (18), doubles, triples, exra-base hits (7), and HBP's (3)...5-for-6 on stolen base attempts
- -2019: Started all 62 games, slashed .349/.418/.566... named 3rd Team All-American by NCBWA and ABCA... Pac-12 All-Conference Team..Led the NCAA and set UCLA single-season record with 12 triples...stole 18 bases in 22 attempts...ended season on a 12-game hitting streak... recached base in 56 of 62 games played
- **-2018**: Started in 41 of 44 games, registered 14 multi-hit games and eight multi-RBI games...hit .280 with 19 runs and 31 RBI... drove in three runs on two hits vs Minnesota in NCAA Minneapolis Regional (6/3)...was named Preseason Freshman of the Year by Baseball America
- -Played for the Walla Wall Sweets of the West Coast League in 2017
- -Played for the Mankato MoonDogs of the Northwoods League in 2018

YEAR	TEAM	AVG.	OBP	SLG	OPS	G	AB	R	Н	TB	2B	3B	HR	RBI	BB	SO	SB	CS
2021	Wisconsin (A+	.359	.508	.620	1.128	29	92	33	33	57	5	2	5	20	28	30	12	1
2021	Biloxi (AA)	.186	.291	.264	.555	35	129	16	24	34	1	0	3	10	18	41	5	1
MiLB To	otals (2 seasons)	.258	.388	.412	.800	64	221	49	57	91	6	2	8	30	46	71	17	2



IP (START): 7.0 IP (2x, Last: 8/18/21 vs AUG) STRIKEOUTS: 11 (8/18/21 vs AUG)

**IP (RELIEF)**: 6.0 IP (7/27/19 @ TRI) **WALKS**: 6 (8/15/19 @ LC)

RUNS ALLOWED: 8 (2x, Last: 9/4/21 vs DEL) MOST HITS: 9 (4x, Last: 9/4/21 vs DEL)

#### **AWARDS & ACCOLADES**

Low-A East Pitcher of the Week (08/22/21)

#### **SHUCK FACTS:**

- -Is the third highest ever draft pick in George Mason program history. (C Logan Driscoll drafted in 2nd round of 2019 Draft by the Tampa Bay Rays surpassed him)
- -Won a Midwest League Title with the South Bend Cubs in 2019...pitched against them three times last year
- -Uncle, Jeff, ran cross country at James Madison
- -Also recruited by VMI, VCU, and Washington & Lee

# CAREER TRANSACTIONS:

Selected by the Chicago Cubs in the 8th round (248th overall) of the 2018 MLB Draft

Signed by the Milwaukee Brewers as a free agent on January 14, 2021

### 2021:

- -Started season in Wisconsin (A+), reassigned to Carolina (A) on 8/17
- -First four starts, held a 2.50 ERA, struck out 17 batters in 18.0 innings of work...held opponents to a .188 average -Named Low-A East Pitcher of the Week (8/16-8/22) after allowing one run over 7.0 innings with 11 strikeouts on 8/18 vs Auqusta (4h, 0bb)
- -First three starts in Carolina, produced a 1.53 ERA in 17.2 innings, walking just five

#### 2019:

- -Split season in Eugene (A-) and South Bend (A)
- -Started season in South Bend...made 13 apperances out of the bullpen
- -Placed on the 7-day IL on 4/25...activated on 5/8... placed back on IL on 6/7
- -Reassigned to Eugene Emeralds on 6/12
- -Tossed 4.0 scoreless innings in first start (6/14)
- -In final start for Emeralds, worked 5.0 scoreless innings, allowed just 3 hits and collected 6 strikeouts
- -Promoted to South Bend on 8/6
- -Worked out of the rotation for Cubs

- -Played 3 years at George Mason University
- -**2018**: Career low 2.48 ERA in 15 starts, spanned 105.1
- IP...punched out 108 and walked just 13 batters
- **-2017**: Moved to the rotation...made 13 starts in 16 appearances...5.71 ERA in 86.2 IP...pitched at least 5.0 innings in 11 of 13 starts...punched out a season high
- seven in A-10 Tournament vs Davidson (5/25)
- -2016: 26 apperances out of the bullpen...owned a 3-2 record with a 2.55 ERA in 35.1 IP...earned 8 saves...Named to A-10 All-Rookie Team...led team in appearances, ERA and saves...help opponents to a .205 average
- -Played for the Bourne Braves of the Cape Cod Baseball League in 2017

YEAR	TEAM	W	L	ERA	G	GS	CG	SHO	SV	IP	Н	R	ER	HR	НВ	ВВ	so	AVG
2018	Eugene (A-)	0	4	5.79	10	10	0	0	0	28.0	36	19	18	5	1	7	31	.316
2019	Eugene (A-)	3	3	3.72	9	7	0	0	0	46.0	43	24	19	3	1	10	40	.251
2019	South Bend (A)	6	2	3.13	18	5	0	0	0	60.1	48	32	21	4	1	27	36	.219
2021	Carolina (A)	4	1	4.41	6	6	0	0	0	32.2	28	16	16	3	0	10	45	.233
2021	Wisconsin (A+)	1	4	7.13	16	13	0	0	0	64.1	88	53	51	18	5	22	56	.322
MiLB To	otals (3 seasons)	14	14	4.86	59	41	0	0	0	231.1	243	144	125	33	8	76	208	.271



**IP (START):** 6.0 IP (7/7/21 vs BIR) **IP (RELIEF):** 5.0 IP (9/16/21 vs TNS) **RUNS ALLOWED:** 8 (8/10/21 @ LOU)

**STRIKEOUTS:** 9 (9/16/21 vs TNS) **WALKS:** 4 (8/17/21 @ MEM) **MOST HITS:** 8 (8/22/21 @ MEM)

#### **AWARDS & ACCOLADES**

DSL Mid-Season All-Star (2009) DSL Post-Season All-Star (2009) Caribbean Series All-Star (2019)

### **SHUCK FACTS:**

- -Was pitching for Chiriqui in the Panama Baseball League where he was disocovered by Brewers scounts Gary Peralta and Kevin Ramos...was with team from 2017-2020
- -In 2016, did not pitch after being released by Atlanta on 3/31
- -Pitched for Panama in the Carribean Series in 2018 and 2019 and for the Dominican Republic in 2020...named a Caribban Series All-Star in 2019
- -Played for the Estrellas de Oriente in the Dominican Winter League this past offseason...worked a 1.79 ERA in 8 starts. Teammates with Robinson Cano (NYM)
- -Players through the years...teammates with Johan Carmago, Victor Caratini and Tommy La Stella
- -Played for the Carolina Mudcats in 2015 when they were affiliated with the Atlanta Braves

#### 2021:

- -Split time with Biloxi (AA) and Nashville (AAA)
- -Started year in Biloxi on a 6.2 innings scoreless streak
- -Moved into the rotation...first start on  $6/25\,vs$

## Montgomery

- -Made four starts for Shuckers in July...struck out 17 batters across 17.0 innings, walked just three and held a 2.12 ERA
- -Promoted to Nashville on 7/21
- -Reassigned to Biloxi on 8/27
  - -Last appearance of season..struck out a season high 9 across 5.0 innings out of bullpen

#### **CAREER TRANSACTIONS:**

Signed by the Milwaukee Brewers as a free agent on May 7, 2021 Originally signed by the Atlanta Braves on May 22, 2009



YEAR	TEAM	W	L	ERA	G	GS	CG	SHO	sv	IP	Н	R	ER	HR	НВ	ВВ	SO	AVG
2009	DSL Braves	6	1	0.84	18	12	0	0	0	64.0	38	11	6	1	4	26	93	.175
2011	GCL Braves	0	1	8.18	4	3	0	0	0	11.0	14	10	10	4	0	1	14	.304
2012	GCL Braves	0	0	0.00	2	0	0	0	0	3.0	2	0	0	0	0	0	3	.182
2013	GCL Braves	2	1	4.24	9	0	0	0	0	17.0	11	8	8	1	1	5	17	.183
2013	Danville (RK)	2	0	0.00	6	0	0	0	0	14.2	10	1	0	0	0	1	20	.189
2014	Rome (A)	4	4	3.60	30	0	0	0	3	55.0	55	26	22	4	3	22	60	.262
2015	Carolina (A+)	1	5	2.58	34	2	0	0	3	59.1	58	21	17	1	1	16	53	.256
2021	Biloxi (AA)	5	0	2.10	16	7	0	0	0	51.1	33	13	12	5	2	8	65	.181
2021	Nashville (AAA)	0	2	9.15	7	5	0	0	0	20.2	30	27	21	4	1	9	23	.330
MiLB T	otals (7 seasons)	20	14	2.92	126	29	0	0	7	296.0	251	117	96	20	12	88	348	.229



HITS: 4 (2x, Last: 7/24/19 @ ORM)

**RUNS:** 3 (6/16/19 @ ORM)

HOME RUNS: 1 (6x, Last: 9/12/21 vs CR)

RBI: 4 (6/17/19 @ ORM)

STOLEN BASES: 3 (7/16/21 vs MRN)

**HITTING STREAK:** 8-games (6/8/19-6/21/19)

#### **SHUCK FACTS:**

- -Was ranked the Milwaukee Brewers No. 29 prospect in 2018 by Baseball America
- -Ranked Pioneer League No. 20 prospect in 2017 by BA
- -Was one of five Venezuelan players removed from Boston Red Sox organization for what Major League Baseball determined to be bonus pool circumvention
- -Brewers signed Pinero for \$375,000 in 2016...only \$75,000 counted towards Brewers bonus pool
- -Used to be a switch hitter, now focused on hitting right-handed.

#### **CAREER TRANSACTIONS:**

Signed by the Milwaukee Brewers on July 5, 2016

Originally signed by the Boston Red Sox to a minor league contract on July 3, 2015.

Declared a free agent on July 1, 2016 by Major League Baseball



#### 2021:

- -Spent time in AZL Brewers and Wisconsin (A+)
- -Played in one game on 6/20...placed on 60-day IL
- -Rehab with ACL Brewers on 7/12...finished 3-for-3, 2 RBI and 3 SB (7/16 vs ACL Mariners)
- -Activated on 7/22 and assigned to ACL Brewers
- -In only game, went 3-for-5 with a 2B and run vs ACL Dodgers
- -Promoted to Wisconsin on 7/25
- -Hit .308 in September...finished season with hits in 6 of last 7...only home run of season came vs Cedar Rapids (9/12)

### 2019:

- -Started season in Wisconsin (A+), reassigned Pioneer League with the Vibes...promoted to Timber Rattlers on 7/26
- -Started Pioneer League season on a 7-game hitting streak...including a 3-for-4 night with three doubles and 3 RBI @ Orem (6/16)
- -Hit over .300 in both months with Rocky Mountain

-Appeared in just 5 games for the Helena Brewers (RK) -2-for-5 with an RBI in opener @ Great Falls

### 2017:

- -Spent season in Helena (RK)
- -First professional home run on 7/30 @ Missoula
- -Finished year strong...hit .325 in final 9 games... including a 4-for-7 performance vs Missoula (9/4)

YEAR	TEAM	AVG.	OBP	SLG	OPS	G	AB	R	Н	TB	2B	3B	HR	RBI	BB	SO	SB	CS
2016	DSL Red Sox	.198	.258	.198	456	22	81	12	16	16	0	0	0	6	7	10	7	1
2016	DSL Brewers	.235	.296	.255	.551	28	98	15	23	25	2	0	0	7	9	21	6	0
2017	Helena (RK)	.236	.258	.269	.527	55	208	19	49	56	4	0	1	14	7	45	7	5
2018	Helena (RK)	.238	.238	.286	.524	5	21	3	5	6	1	0	0	5	0	4	0	0
2019	Rocky Mtn. (RK)	.316	.341	.449	.790	37	158	21	50	71	16	1	1	26	6	29	5	3
2019	Wisconsin (A)	.189	.230	.286	.516	78	259	33	49	74	12	2	3	29	12	72	5	6
2021	ACL Brewers	.458	.519	.542	1.061	8	24	7	11	13	2	0	0	4	3	5	4	0
2021	Wisconsin (A+)	.222	.297	.283	.580	30	99	13	22	28	3	0	1	9	11	34	2	0
MiLB T	otals (5 seasons)	.237	.279	.305	.584	371	948	123	225	289	40	3	6	100	55	220	36	15



HITS: 3 (12x, Last: 7/30/19 @ FRE) RUNS: 3 (8x, Last: 7/27/19 @ FRE) HOME RUNS: 2 (3x, Last: 7/6/19 vs WIL **RBI:** 5 (2x, Last: 7/6/19 vs WIL) **STOLEN BASES:** 1 (21x, Last: 8/15/21 vs NH) **HITTING STREAK:** 10-games (6/16/19-7/2/19)

#### **AWARDS & ACCOLADES**

Mil.B.com Organization All-Star (2019) CAR Mid-Season All-Star (2019) Baseball America Rookie All-Star (2014)

#### SHUCK FACTS:

- -Made his Major League debut for the Washington Nationals on July 10, 2021 @ San Francisco...PH in the 9th inning, doubled to right center...later scored on a Josh Harrison fielder's choice
- -Became the 22,452nd player in major league history
- -Played for the 18u U.S. National Team...captured Gold Medal in World Championship
- -Slashed .429/.500/.714 for Team USA...teammates with Jack Flaherty (STL), Cole Tucker (PIT) and Adam Haseley (PHI)
- -Named MVP at the Perfect Game All-American Classic...game featured Jack Flaherty (STL) and Michael Kopech (CWS)
- -Named Nebraska Gatorade POY
- -Three-sport athlete in high school (football, basketball, baseball)....Won State Championship in 2013
- -Also was a pitcher in high school...fastball was tracked in the low 90s
- -Was committed to play at the University of Nebraska
- -Dad played LB for the University of Nebraska for Tom Osborne
- -Listed as No. 24 HS player overall, No. 2 C by Perfect Game

#### 2021:

- -Spent season in Harrisburg (AA) and Rochester (AAA)
  - -Promoted to Rochester on 7/6...promoted to Nationals on 7/10...Optioned on 7/16
- -Rated as the Nationals No. 25 prospect by BA -Was at the Nationals Alternate Training Site in 2020

#### 2019:

- -Spent the year in Potomac (A+)
- -Slashed .282/.378/.563 with 12 HR in 174 at-bats in the second half of the season
- -Played for the Surprise Saguaros in the Arizona Fall League...hit .333 in 9 games
- -Threw out 41% of opposing base stealers

#### 2018:

- -Played whole year in Potomac (A+)
- -Hit 2 HR in and drove in three vs Fredericksburg (7/16)  $\,$
- -Ranked Nationals No. 29 prospect by BA

### **CAREER TRANSACTIONS:**

Selected by the Washington Nationals in the 3rd round (93rd overall) of the 2014 MLB Draft

Signed by the Milwaukee Brewers as a free agent on December 15, 2021

YEAR	TEAM AVG.	OBP	SLG	OPS	G	AB	R	Н	TB	2B	3B	HR	RBI	BB	SO	SB	CS
2014	GCL Nationals .274	.429	.368	.797	43	117	20	32	43	6	1	1	15	26	30	6	3
2015	Auburn (A-) .212	.326	.248	.574	36	113	18	24	28	4	0	0	5	13	37	3	0
2016	Hagerstown (A) .230	.346	.357	.703	88	283	41	65	101	24	0	4	38	38	79	4	1
2017	Hagerstown (A) .238	.345	.344	.689	37	122	16	29	42	7	0	2	11	15	41	1	2
2017	Potomac (A+) .236	.327	.371	.698	26	89	8	21	33	6	0	2	11	9	32	2	1
2018	Potomac (A+) .224	.342	.323	.665	69	232	25	52	75	8	0	5	27	35	46	1	4
2019	Potomac (A+) .253	.370	.441	.811	96	324	54	82	143	18	2	13	55	46	95	3	1
2021	Harrisburg (AA) .190	.298	.303	.601	64	221	31	42	67	13	0	4	18	24	69	1	1
2021	Rochester (AAA) .184	.289	.395	.684	13	38	4	7	15	2	0	2	8	3	15	0	0
MiLB T	otals (7 seasons) .230	.347	.355	.702	472	1539	217	354	547	88	3	33	188	209	444	21	13



**IP (START)**: 6.0 IP (7/2/19 @ GJ) **IP (RELIEF)**: 4.1 IP (7/19/19 vs RAN) **RUNS ALLOWED**: 9 (7/7/19 @ OGD)

**STRIKEOUTS:** 9 (7/2/19 @ GJ) **WALKS:** 5 (4x, Last: 7/26/19 @ ASGR) **MOST HITS:** 10 (2x, Last: 7/19/19 vs RAN)

#### SHUCK FACTS:

-Saraland, Alabama native and University of South Alabama alum RHP Matt Peacock was selected two spots in front of Robinson. Made his Major League debut in 2021 with the Arizona Diamondbacks

- -Named "Best Curveball" in the organization by Baseball America prior to the 2022 season
- -Signed with the Brewers on July 4th

#### **CAREER TRANSACTIONS:**

Selected by the Milwaukee Brewers in the 23rd round (684th overall) of the 2017 MLB Draft

### 2021:

- -Spent 2021 season at three different levels
- -Started the year in Carolina (A)...earned 3 saves in 8 appearances, held a 1.93 ERA in May
- -Called up to Biloxi for one appearance on 5/30... tossed scoreless inning and struck out two vs Pensacola (5/30)
- -Reassigned to Carolina on 6/2...earned 5 more saves in June, was lights out. Struck out 11 in 9.2 IP and allowed just one earned run
- -Promoted to Wisconsin (A+) on 8/17
- -Finished the season strong...2.70 ERA with 8 strikeouts in 6.2 innings in September
- -Led the Low-A East in saves (12)

#### 2019:

- -Spent time with the AZL Brewers and Rocky Mountain (RK)
- -Started season in the Pioneer League...best start came on road in Grand Junction...worked 6.0 innings, struck out career high 9, one earned run

#### 2018:

- -Spent season with the AZL Brewers
- -Opened season strong...striking out 10 batters in 6.0 total innings in two appearances...allowed just one earned run for a 1.50 ERA

#### 2017:

- -Spent season with the AZL Brewers
- -In pro debut, struck out two in 1.0 scoreless inning vs AZL Royals (7/27)  $\,$
- -Ended season with back-to-back 2.0 scoreless inning appearances (8/21, 8/28)



YEAR	TEAM	W	L	ERA	G	GS	CG	SHO	sv	IP	Н	R	ER	HR	НВ	ВВ	SO	AVG
2017	AZL Brewers	0	0	12.91	6	1	0	0	1	7.2	14	12	11	1	0	3	9	.389
2018	AZL Brewers	1	4	5.50	11	7	0	0	0	36.0	43	30	22	0	0	25	37	.291
2019	Rocky Mtn. (RK)	0	6	8.55	5	5	0	0	0	20.0	24	23	19	5	1	17	22	.304
2019	AZL Brewers (RK)	0	2	9.31	13	0	0	0	0	19.1	29	22	20	1	0	14	23	.341
2021	Carolina (A)	1	1	2.45	36	0	0	0	12	33.0	30	14	9	1	1	19	39	.236
2021	Wisconsin (A+)	2	1	4.60	12	0	0	0	1	15.2	18	9	8	0	0	11	21	.281
2021	Biloxi (AA)	0	0	0.00	1	0	0	0	0	1.0	1	0	0	0	0	0	2	.250
MiLB 7	Totals (4 seasons)	4	12	6.04	74	13	0	0	14	132.2	159	110	89	8	2	89	153	.293



**HITS:** 4 (5x, Last: 9/5/21 vs BEL) **RUNS:** 4 (7/3/18 @ DSL Carr) **HOME RUNS:** 2 (8/26/19 @ OGD) **RBI:** 3 (6x, Last: 9/5/21 vs BEL) **STOLEN BASES:** 2 (2x, Last: 8/11/18)

**HITTING STREAK:** 11-games (8/4/19-8/19/19)

### **AWARDS & ACCOLADES**

MiLB.com Organization All-Star (2019) DSL Mid-Season All-Star (2018)

# SHUCK FACTS:

- -In 2020, Spent the season at the Alternate Training Site in Appleton,  $\mbox{W{\sc I}}$
- -Named No. 23 prospect in the Brewers organization by MLB Pipeline
- -Signed for \$1.355 million...second-highest addition by Brewers in 2017  $\,$
- -Other Notable 2017 International Signings: Luis Robert (CWS), Wander Franco (TB), Shohei Ohtani (LAA)

# **CAREER TRANSACTIONS:**

Signed by the Milwaukee Brewers as a free agent on July 2, 2017

# 2021:

- -Played whole season with Timber Rattlers (A+)
- -Appeared in 94 games (most on team)
- -T-1st in 2B (17), 1st in H (92) and 2nd in 3B (4)
- -Tabbed Brewers No. 20 Prospect by MLB Pipeline

#### 2019:

- -Spent time in both the AZL and Pioneer League -Started season in AZL...played in 7 games, collected hits in 5 of the 7 games
- -Promoted to Rocky Mountain (RK) on 7/25
- -All 3 HR came in back-to-back games...slugged 2 HR @ Ogden (8/26)...career 4-hits in two different games (8/8 @ Billings and 8/14 @ Great Falls)
- -Hit .450 (9-20) in September
- -Finished season on a 7-game hitting streak

#### 2018:

-Spent time in both the DSL and AZL
-In June, hit .414 in 87 at-bats...had 12 multi-hit
games in 20 starts, also collected four-mulit RBI
games...had four multi-hit performances in first

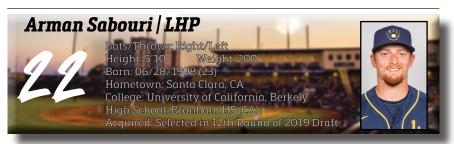
five games

-First professional home run on 7/2 at DSL Tigers1...finished game 4-for-6 with a 2B, HR -Promoted to AZL Brewers on 8/18

-Played in five games...secured a base hit in four of the five...reached base in all of them -In first game, went 2-for-5 with an RBI @ AZL Reds (8/18)



YEAR	TEAM	AVG.	OBP	SLG	OPS	G	AB	R	Н	TB	2B	3B	HR	RBI	BB	SO	SB	CS
2018	DSL Brewers	.323	.358	.419	.777	56	217	38	70	91	13	1	2	32	7	19	12	8
2018	AZL Brewers	.350	.409	.350	.759	5	20	4	7	7	0	0	0	1	2	1	2	1
2019	Rocky Mtn. (RK	.331	.350	.424	.774	36	151	20	50	64	3	1	3	12	4	20	4	6
2019	AZL Brewers	.318	.318	.364	.682	7	22	5	7	8	1	0	0	1	0	2	1	1
2021	Wisconsin (A+)	.267	.336	.348	.684	94	345	43	92	120	17	4	1	38	35	75	15	6
MiLB To	otals (3 seasons)	.299	.346	.384	.730	198	755	110	226	290	34	6	6	84	48	117	34	22



**IP (START):** 2.0 IP (8/30/19 @ ORM) **IP (RELIEF):** 3.1 IP (5/20/21vs WM)

**RUNS ALLOWED:** 5 (2x, Last: 7/9/21 vs QC)

**STRIKEOUTS:** 6 (7/31/21 vs ORM) WALKS: 3 (6/27/19 vs ORM)

MOST HITS: 6 (2x, Last: 7/9/21 vs OC)

#### SHUCK FACTS:

- -Named Honorable Mention All-Pac-12 as a Junior in 2019 -Signed for \$125,000
- -One of seven Cal players drafted in 2019 (Tied most since 2005, happened in 2016, 2012, 2011, 2009, and 2006)
- -Spent the summer of 2016 giving pitching lessons and volunteering with special needs classes
- -Went 10-4 with a 0.91 ERA and 122 strikeouts in 84.2 IP as a senior at Branham HS...earned Rawlings/PG All-American Honorable Mention
- -Named Top 500 player out of HS by Perfect Game...was a piece of a recruiting class that produced two 1st round picks (Andrew Vaughn, 3rd overall in 2019, and Korey Lee, 32nd overall in 2019)
- -Attended the same high school as longtime Chicago Cubs radio announcer, Pat Hughes
- -College and Minor League teammates with Joey Matulovich

### **CAREER TRANSACTIONS:**

Selected by the Milwaukee Brewers in the 12th round (373rd overall) of the 2019 MLB Draft

### 2021:

- -Played whole season with Timber Rattlers (A+)
- -Longest outing of season on 5/20 vs West Michigan, went 3.1 scoreless innings, punched out
- -Assigned to 7-day IL on 8/10
- -Placed on 60-day IL on 9/3

#### 2019:

-Played for the Rocky Mountain Vibes (RK) -First career win on 7/31 vs Orem, struck out career high 6 in 3.0 innings of work, allowed just one run -Only start of the season came on 8/30 @ Orem, allowed one run in 2.0 innings, struck out 4 -Allowed one earned run in 3.0 innings out of bullpen vs Grand Junction (9/3)

- -Played three seasons for the Golden Bears
- -2019: Led team in apperances (26), made 16 starts (mostly as an "opener") and earned a 2-2 record with a 2.81 ERA across 57.2 IP...tied for team lead with four saves...held opponents to a .211 batting average, .149 against lefties...ranked 6th in Pac-12 with 11.08 K/9. Season high 6.0 innings and 6 strikeouts vs Arizona State (5/17)
- -2018: 5-2 with a 3.07 ERA and one save in 20 apperances...logged 44.0 innings, struck out 48 and walked just 11 batters
- -2017: T-4th on team in appearances (19)...started one game, pitched a total of 22.2 innings. Finished season with a 1-3 record
- -Played for the Bellingham Bells of the West Coast League in 2017



YEAR	R TEAM	W	L	ERA	G	GS	CG	SHO	SV	IP	Н	R	ER	HR	HB	BB	SO	AVG
2019	Rocky Mtn. (RK)	2	3	4.62	21	1	0	0	1	37.0	44	21	19	1	3	7	37	.293
2021	Wisconsin (A+)	0	3	7.81	22	0	0	0	0	27.2	42	26	24	2	3	13	43	.347
MiLB	Totals (2 seasons)	2	6	5.98	43	1	0	0	1	64.2	86	47	43	3	6	20	80	.317

**IP (START):** N/A **STRIKEOUTS:** 7 (2x, Last: 8/14/21 vs GL)

**IP (RELIEF)**: 3.1 IP (2x, Last: 6/3/21 vs PEO) **WALKS**: 5 (6/25/18 @ MIS)

**RUNS ALLOWED:** 7 (7/20/18 vs IDF) **MOST HITS:** 5 (3x, Last: 5/22/21 vs WM)

#### SHUCK FACTS:

- -Started college career at Parkland College before transferring to the University of Iowa
- -Has been selected three times in the MLB Draft
- -Selected by the Oakland Athletics in the 36th round of the 2016 MLB Draft  $\,$
- -Selected by the Philadelphia Phillies in the 20th round of the 2017 MLB Draft
- -Holds Parkland College school record for single-season strikeouts (131) and career strikeouts (261)
- -Went into 2019 as the Big Ten's seventh best draft prospect by Baseball America...Pre-Season All-Big Ten Team by Perfect Game...51st-best starting pitcher by D1Baseball.com, who also named him 90th best prospect and third-best Big Ten prospect

#### **CAREER TRANSACTIONS:**

Selected by the Milwaukee Brewers in the 27th round (815th overall) of the 2018 MLB Draft

# 2021:

- -Spent the full year in Wisconsin (A+)
- -Opponents hit just .226 on the season
- -Tied career high 7 strikeouts vs Great Lakes (8/14)
- -Finished season strong...allowed just two earned runs in 9.0 innings in September

#### 2019:

- -Played for the Rocky Mountain Vibes (RK)
- -T-4th in Pioneer League in strikeouts (70)
- -Earned a 3-1 record with a 2.40 ERA in 7 games in July...threw 3.0 scoreless vs Billings (7/13)

# 2018:

- -Played for the Helena Brewers (RK) and AZL Brewers
- -Started season in Pioneer League...made eight appearances out of bullpen...fired a scoreless frame and struck out two @ Idaho Falls (7/12)
- -Reassigned to AZL Brewers 7/26
- -Ended season with an 8.0 inning scoreless streak across 4 games...struck out 15 batters

#### COLLEGE:

- -Played two seasons at Parkland College, finished last year at the University of Iowa  $\,$
- -2018: At Iowa, appeared in 14 games, started 13...5-7 record with a 5.94 ERA, struck out 65 in 53.0 innings...struck out 11 in seven one-hit scoreless innings vs Indiana (most by a Hawkeye pitcher since 2004)
- -2017: First Team All-American...held a record of 10-1 with a 2.13 ERA, fanned 130 over 80.1 IP... broke his own single-game strikeout record (21)... helped teamto a third place finish at the NJCAA World Series
- **-2016**: Second Team All-American...went 10-3 with a 1.83 ERA, punching out 131 across 83.2 IP...broke Parkland single-game strikeout record (16)
- -Majored in Sport and Recreation Management

YEAR	TEAM	W	L	ERA	G	GS	CG	SHO	SV	IP	Н	R	ER	HR	НВ	BB	SO	AVG
2018	Helena (RK)	0	0	16.39	8	0	0	0	0	9.1	19	18	17	0	3	10	13	.413
2018	AZL Brewers	0	0	4.22	9	0	0	0	2	10.2	6	5	5	0	1	7	19	.162
2019	Rocky Mtn. (RK)	5	2	4.76	21	0	0	0	0	39.2	33	24	21	5	8	30	70	.232
2021	Wisconsin (A+)	6	0	5.37	37	0	0	0	0	57.0	49	41	34	6	3	40	76	.226
MiLB T	otals (3 seasons)	11	2	5.94	75	0	0	0	2	116.2	107	88	77	11	15	87	178	.242

2022 Biloxi Shuckers 59

TJ Shook | RHP Bats/Throws: Right/Right Height: 6'4 Weight: 217 Born: 05/29/1998 (23) Hometown: Columbia, SC College: University of South Carolina High School: Dutch Fork HS (SC) Acquired: Signed as a Free Agent on 7/24/20

# CAREER HIGHS

IP (START): 6 IP (8/14/21 @ DE)

IP (RELIEF): N/A

**RUNS ALLOWED:** 7 (8/28/21 @ QC)

**STRIKEOUTS:** 9 (5/6/21 vs FAY)

WALKS: 5 (8/22/21 @ CR)

MOST HITS: 7 (9/5/21 vs BEL)

#### SHUCK FACTS:

-Was college teammates with Noah Campbell and Wes Clarke at the University of South Carolina and with the Carolina Mudcats last season

-Rated No. 8 best high school prospect in the state of South Carolina by Diamond Prospects, No. 5 RHP in state

-2016 SC Select All-Star

-2015 and 2016 SC AAAA All-State Honors, 2015 Region 4-4A Player of the Year

-As a senior in 2016, struck out 57 batters across 46.0 IP

-As a junior in 2015, held a 5-1 record with a 1.29 ERA

-Played for the Evoshield Canes South AAU team

### **CAREER TRANSACTIONS:**

Signed by the Milwaukee Brewers as a free agent on July 7, 2020

#### 2021:

-Split time at three different levels (RK, A, A+) -Started season with Carolina (A)...season high 9 strikeouts in first start vs Fayetteville (5/6), followed it up with 5.0 scoreless innings, 7 strikeouts @ Down East (5/13)

-Placed on 7-day IL (6/3)...sent on rehab to ACL on 7/22, made two starts...punched out 7 in 2.2 innings vs ACL Padres (7/27)

-Activated and placed with Mudcasts on 7/30

-Promoted to Wisconsin on 8/17

-In final start of season, tossed 4.0 scoreless frames, recorded four strikeouts vs Great Lakes (9/19)

#### COLLEGE:

-Played at the University of South Carolina

-Redshirted his first year

-2020: Made 6 appearances on the mound, held a 2.08 ERA with 2 saves and 16 strikeouts in 8.2 IP... held opponents to a .107 batting average (allowed just 3 hits)...back-to-back scoreless inning appearances @ Furman (3/3) and vs Cornell (3/8)

-2019: 14 appearances, 9 starts...went 3-1 with a 3.76 ERA and one save...struck out 49 in 38.1 IP... career best 12 strikeouts in 6.1 IP in win vs Citadel (3/5)...injured back vs Missouri on 4/28, missed rest of season

-2018: Held 3-0 record and 2.33 ERA...fanned 27 in 27.0 IP...earned win vs Vanderbilt (4/27), struck out five in 3.1 IP

-Majored in Retailing with a business administration minor

YEAR	TEAM	W	L	ERA	G	GS	CG	SHO	sv	IP	Н	R	ER	HR	НВ	ВВ	so	AVG
2021	ACL Brewers G	0	0	1.93	2	2	0	0	0	4.2	1	1	1	1	0	3	10	.067
2021	Carolina (A)	4	1	3.86	6	6	0	0	0	28.0	21	12	12	3	5	11	36	.214
2021	Wisconsin (A+)	1	1	7.20	5	5	0	0	0	20.0	22	16	16	3	2	14	25	.278
MiLB To	otals (1 season)	5	2	4.96	13	13	0	0	0	52.2	44	29	29	7	7	28	71	.229



# **CAREER HIGHS**

IP (START): 4 IP (2x, Last: 7/31/21 vs CR)
IP (RELIEF): 4 IP (7/19/19 @ OGD)
RUNS ALLOWED: 4 (7/7/19 @ OGD)

**STRIKEOUTS:** 6 (9/15/21 @ GL) **WALKS:** 4 (2x, Last: 6/24/21 vs PEO) **MOST HITS:** 6 (8/5/21 @ BEL)

# **SHUCK FACTS:**

-Suspended 72 games on 11/6/17 for violating the Minor League Drug Prevention and Treatment Program

#### **CAREER TRANSACTIONS:**

Signed by the Milwaukee Brewers as a free agent on July 2, 2017

# 2021:

- -Pitched for the Wisconsin Timber Rattlers (A+)
- -Started two games...threw 4.0 shutout innings @ Cedar Rapids (5/29)...tied season high 4.0 innings vs Cedar Rapids (7/31)
- -Didn't allow a run in September...logged 12 punchouts in 8.1 IP
- -Held opponents to a .212 average on the year

#### 2019:

- -Pitched for the Rocky Mountain Vibes (RK)
- -Threw 3.2 scoreless innings, fanned three vs Ogden (8/19)  $\,$
- -Fire multiple innings in 15 of 22 appearances... seven appearances went 3.0+ innings



YEAR	TEAM	W	L	ERA	G	GS	CG	SHO	sv	IP	Н	R	ER	HR	НВ	ВВ	so	AVG
2019	Rocky Mtn. (RK)	3	1	4.87	22	0	0	0	0	44.1	46	24	24	1	3	15	47	.280
2021	Wisconsin (A+)	2	3	4.30	32	2	0	0	1	60.2	46	30	29	6	8	41	68	.212
MiLB To	otals (2 seasons)	5	4	4.54	54	2	0	0	1	105.0	92	54	53	7	11	56	115	.241



IP (START): N/A **STRIKEOUTS:** 6 (2x, Last: 8/27/19 vs FAY)

IP (RELIEF): 3.0 IP (3x, Last: 8/27/19 vs FAY) WALKS: 4 (7/4/21 @ PNS) **RUNS ALLOWED:** 5 (2x. Last: 8/10/18 @ GJ) **MOST HITS:** 6 (7/14/21 @ MTG)

#### SHUCK FACTS:

- -Brother, Joseph, pitched at Old Dominion and Nova Southeastern...drafted by the Miami Marlins in the 34th round of the
- -2017 + 2018 All-American Athletic Conference Second Team
- -2018 Preseason All-American Athletic Conference
- -College teammates with Shane McClanahan (TB)
- -Made NCAA Tournament in back-to-back years (2016, 2017)
- -His college coach, Mark Kingston, played a season with the Helena Brewers in 1992

#### **CAREER TRANSACTIONS:**

Signed by the Milwaukee Brewers as a free agent on June 13, 2018

#### 2021:

- -Pitched most of the year in Biloxi (AA), called up to Nashville (AAA)
- -Season-low 1.17 ERA in 7 appearances in June
- -T-5th in the Double-A South in appearances (36)
- -Promoted to Nashville on 9/15
- -Didn't allow a run in first three games for Sounds

#### 2019:

- -Played for Wisconsin (A) and Carolina (A+)
- -Started season without allowing a run in April (7 IP)
- -Promoted to Carolina on 8/1
- -Made debut on 8/3 @ Winston-Salem...1.0 IP. K

#### 2018:

- -Spent time in AZL Brewers and Helena (RK)
- -Made pro-debut against the AZL Reds (6/19)
- -Promoted to Helena on 6/23
- -Started stint in Helena on a 7.0 inning scoreless streak (6/24-7/8)
- -Season-high four strikeouts @ Idaho Falls (7/13)

- -Played two years at the University of South Florida after spending one year at Palm Beach State
- -2018: Started 15 games on the mound...9-4 record and a 3.98 ERA in 92.2 IP...struck out 102 and walked 30 batters...led the AAC in wins...went 7.0+ innings five times...pitched a pair of complete games, including a nine-inning outing @ #7 East Carolina (4/14)...struck out a career-high 12 vs Central Michigan (3/10) ... named AAC Pitcher of the Week (3/14)
- -2017: Started 14 games, earning a 3-2 record and a team-low 2.42 ERA...fanned 62 in 67.0 innings...opponents hit just .222 against him...fired a complete game two-hit shutout at UConn (5/13)
- -2016: Redshirted due to injury
- -2015: At Palm Beach...Appeared in 8 games, went 1-2 with a 3.54 ERA, punched out 33 batters in 28.0 innings
- -Majored in Criminology

YEAR	TEAM	W	L	. ERA	G	GS	CG	SHO	SV	IP	Н	R	ER	HR	HB	BB	SO	AVG
2018	AZL Brewers	0	0	4.50	2	0	0	0	0	2.0	3	2	1	0	1	0	3	.333
2018	Helena (RK)	2	2	5.60	21	0	0	0	3	27.1	26	20	17	2	0	11	38	.248
2019	Wisconsin (A)	0	1	3.22	31	0	0	0	3	44.2	44	18	16	4	1	13	47	.262
2019	Carolina (A+)	2	0	2.51	8	0	0	0	0	14.1	11	4	4	0	2	1	19	.212
2021	Biloxi (AA)	0	2	3.45	36	0	0	0	1	47.0	42	19	18	5	4	17	65	.237
2021	Nashville (AAA)	0	0	3.60	4	0	0	0	0	5.0	4	2	2	1	0	1	6	.235
MiLB To	otals (3 seasons)	4	5	3.72	102	0	0	0	7	140.1	130	65	58	12	8	43	178	.246
æ			62										202	2 Bil	эхі S	HUCK	ERS	

 IP (START): 7.0 IP (6/5/19 @ KC)
 STRIKEOUTS: 11 (6/22/19 vs CLI)

 IP (RELIEF): 4.1 IP (8/18/19 @ LYN)
 WALKS: 5 (7/31/19 vs CLI)

 RUNS ALLOWED: 8 (8/3/18 vs BIL)
 MOST HITS: 10 (8/17/18 @ BUR)

### **SHUCK FACTS:**

- -4th in Washington State history with 85 career appearances
- -Named All-Pac-12 Conference Honorable Mention and Pac-12 All-Academic Honorable Mention as a senior
- -28 games appeared in 2017, T-8th most appearances in WSU single-season history  $\,$
- -Threw a no-hitter vs Oregon in 2018...first Cougar to throw a nine-inning no-hitter since 1976...only needed 95 pitches
- -Also threw an inning in a combined no-hitter in 2017

## **CAREER TRANSACTIONS:**

Selected by the Milwaukee Brewers in the 18th round (545th overall) of the 2018 MLB Draft

# 2021:

-Did not play due to injury

#### 2019:

- -Spent parts of season in Wisconsin (A) and Carolina (A+)
- -Career-high 11 strikeouts vs Clinton (6/22)
- -T-3rd in Midwest League in wins (9)
- -Promoted to Carolina on 8/14
- -Pitched in 4 games, made 3 starts in Carolina...went at least 5.0 innings in all 3 games started...final start of the season, punched out 6 in 5.0 scoreless innings (9/2)
- -Ended season on a 11.0 inning scoreless streak spanning three starts  $\,$

## 2018:

- -Appeared in Helena (RK) and Wisconsin (A)
- -Didn't allow a run in first two games (5.1ip, 4 k)
- -Tallied 6.0 innings @ Great Falls (7/1)
- -Promoted to Wisconsin on 8/12
- -Started four games...threw 5.0 shutout innings in first game @ Beloit (8/12)

#### **COLLEGE:**

-Played 4 years at Washington State University
-2018: Transitioned to rotation...started 14 games,
earned 6-4 record with a 3.74 ERA including one
shutout...struck out seven in 7.2 IP against Arizona
State (3/30)...threw no-hitter at Oregon (4/8), struck
out career-high nine, walked two, hit two in nine
innings for 25th no-hitter in school history, named
National Pitcher of the Week by Perfect Game and
Pac-12 Conference Pitcher of the Week
Career high 84.1 innings thrown, struck out 74

-2017: Appeared in 28 games, went 2-4 with 8 saves... in Pac-12 play, posted a 2.16 ERA and held hitters to a .209 average...allowed just one earned run in first 11 appearances (11 IP 14 K, 6 SV)

-2016: Appeared in 19 games, making four starts... earned first career win vs Texas State (2/22)...first career save vs Houston Baptist....struck out season high 6 in 3.0 innings @ #14 UCLA (3/20)...tossed 4.2 scoreless innings vs #10 Oregon State (4/16)

-2015: Pitched in 24 games, including starts vs Gonzaga and New Mexico State...posted a 4.28 ERA over 33.2 innings with 26 strikeouts and 20 walks... season high 5.0 IP, allowed just two hits, one run vs Gonzaga (4/7)

-Earned a bachelor's degree in Criminal Justice

YEAR	TEAM	W	L	ERA	G	GS	CG	SHO	SV	IP	Н	R	ER	HR	HB	BB	SO	AVG
2018	Helena (RK)	2	0	4.75	8	5	0	0	0	30.1	28	16	16	1	4	12	23	.237
2018	Wisconsin (A)	3	0	1.71	4	4	0	0	0	21.0	25	4	4	0	4	6	14	.298
2019	Wisconsin (A)	9	11	4.62	24	23	0	0	0	117.0	128	65	60	8	12	38	123	.277
2019	Carolina (A+)	2	0	0.93	4	3	0	0	0	19.1	13	2	2	0	0	5	23	.188
MiLB To	otals (2 seasons)	16	11	3.93	40	35	0	0	0	187.2	194	87	82	9	20	61	183	.265



# CAREER HIGHS

**IP (START):** 2.2 IP (7/2/21 @ FAY)

**IP (RELIEF):** 3 IP (5x, Last: 6/23/21 @ DE) RUNS ALLOWED: 4 (4x, Last: 7/22/21 vs DE) MOST HITS: 6 (9/7/19 vs GJ)

STRIKEOUTS: 5 (4x, Last: 6/27/21 @ DE)

**WALKS:** 4 (6/13/21 @ KAN)

#### **AWARDS & ACCOLADES**

AFL Rising Star (2021)

#### **SHUCK FACTS:**

- -Signed with the Brewers for \$85,000 just after his 18th birthday
- -Played with the Salt River Rafters in the Arizona Fall League this past fall season...named to Fall Stars Game... went 0-1 with a 13.00 ERA in 8 games/2 starts (9.0 IP, 9 H, 14 R, 13 ER, 17 BB, 16 K)
- -Threw 13 of the 14 hardest pitches in 2021 AFL per Statcast
- -Is from the same hometown as Cristian Sierra
- -Named the "Best Fastball" in the organization prior to the season by Baseball America
- -Named No. 21 prospect in the organization by MLB Pipeline

### CAREER TRANSACTIONS:

Signed by the Milwaukee Brewers as a free agent on July 2, 2018

### 2021:

- -Pitched the whole year in Carolina (A)
- -Earned Brewers Minor League Co-Pitcher of the Month honors for June after posting a 0.52 ERA with 2 saves in 7 relief appearances (17.1 IP, 27 K)
- -Punched out 5 or more batters on four different occasions
- -Fanned 5 in 3.0 scoreless frames vs Fayetteville (6/17)
- -Last 3 appearances on season were out of the rotation

64

- -Placed on 7-day IL on 7/24 with torn meniscus
- -Moved to 60-day IL on 8/5
- -Had velocity around 100-101 mph in 2021

#### 2019:

- -Appeared in Rocky Mountain (RK) and AZL Brewers
- -Made AZL debut on 8/20 vs AZL Athletics (1ip, 1bb,
- -Promoted to Vibes on 8/27
- -Worked 2.0 scoreless innings (1 H, 1 K, 1 BB) vs Grand Junction (9/4)

#### 2018:

- -Pitched with the DSL Brewers
- -Made pro-debut @ DSL Cubs2 on 7/7...scoreless inning (1 H, 1 K)
- -Didn't allow a run in first three games (spanned 4.2 innings, 5 K, 0 BB)
- -First career save on 7/26 vs DSL Cubs2
- -Sported a 0.87 ERA in August...punchd out 10 in 10.1 IP

YEAR	TEAM	W	L	ERA	G	GS	CG	SHO	sv	IP	Н	R	ER	HR	НВ	BB	SO	AVG
2018	DSL Brewers	2	0	3.32	12	0	0	0	2	19.0	10	8	7	0	3	10	21	.164
2019	Rocky Mtn. (RK)	2	1	9.00	4	2	0	0	0	7.0	11	7	7	1	1	7	5	.423
2019	AZL Brewers	1	1	15.43	3	2	0	0	0	2.1	4	4	4	0	0	4	2	.444
2021	Carolina (A)	1	0	4.01	17	4	0	0	3	33.2	24	19	15	2	2	25	52	.195
MiLB T	otals (3 seasons)	6	2	4.79	36	6	0	0	5	62.0	49	38	33	3	6	46	80	.224



HITS: 4 (4x, Last: 8/8/21 vs KAN)

**RUNS:** 5 (8/11/21 @ DE)

HOME RUNS: 1 (14x, Last: 9/4/21 vs BEL)

RBI: 6 (7/31/21@ LYN)

**STOLEN BASES:** 3 (8/21/19 @ GIB)

HITTING STREAK: 12-games (6/4/21-6/17/21)

#### **AWARDS & ACCOLADES**

MiLB.com Organization All Star (2021) Low-A East Postseason All-Star (2021) Low-A East Player of the Month (June 2021) Low-A East Offensive Player of the Week (06/13/21) Low-A East Offensive Player of the Week (08/15/21) DSL Post-Season All Star (2018)

#### SHUCK FACTS:

- -Named No. 12 prospect in the organization by MLB Pipeline
- -Signed with the New York Mets
- -Played games at 2B, SS, and 3B last year

### **CAREER TRANSACTIONS:**

Acquired by the Milwaukee Brewers via trade with the New York Mets on January 5, 2019. Brewers traded CF Keon Broxton to Mets for RHP Adam Hill, RHP Bobby Wahl and 2B Felix Valerio

Signed by the New York Mets on 3/22/18



#### 2021:

- -Split season in Carolina (A) and Wisconsin (A+) -Led the Low-A East in OBP (.430) and ranked among league leaders in batting average (2nd, .314), OPS (3rd. .899), doubles (3rd. 24) and SLG (5th. .469)
- -Named Low-A East All-Star
- -Low-A East Player of the Month for June (24 G. .379, 2 HR, 17 RBI)...named Low-A East Player of the Week for 6/7-6/13, batting .571 (12-for-21) with 1 HR and 6 RBI in 6 games and for 8/9-8/15, hitting .458 (11-for-24) and 5 RBI in 6 games
  - -Promoted to Wisconsin on 8/17
- -Was hitting .340 in 13 games in August before promotion
- -Hit 4 HR in a 5-game span (8/19-8/25)
- -Was one of just five Minor Leaguers to post around a .401 OBP while also getting 500 PA

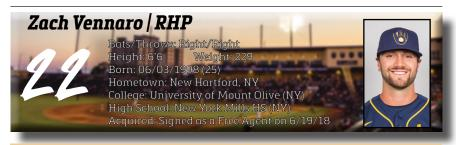
# 2019:

- -Played 41 games with the AZL Brewers
- -Led team in H (48), 2B (13), and SB (16)
- -Season high .405 OBP in July...worked 10 BB and collected 21 H in 66 at-bats
- -Teammates with Ashton McGee, Corey Ray, Gabe Holt and Carlos Rodriguez

#### 2018:

- -Named a Dominican Summer League Postseason
- -Reached base via walk or was HBP 40 times. Fanned just 21 times in 263 at-bats
- -Finished season with a hit in 10 of last 11 games -Slashed .375/.461/.523 in August...collected 11 multihit games

YEAR	TEAM	AVG.	OBP	SLG	OPS	G	AB	R	Н	TB	2B	3B	HR	RBI	BB	SO	SB	CS
2018	DSL Mets2	.272	.365	.367	.732	41	158	25	43	58	9	0	2	12	20	12	9	2
2018	DSL Mets1	.390	.475	.533	1.008	25	105	29	41	56	8	2	1	10	14	9	7	4
2019	AZL Brewers	.306	.376	.389	.765	41	157	16	48	61	13	0	0	18	17	21	16	5
2021	Carolina (A)	.314	.430	.469	.899	85	309	71	97	145	24	3	6	63	54	49	27	8
2021	Wisconsin (A+	.229	.321	.466	.787	29	118	19	27	55	13	0	5	16	15	22	4	1
MiLB To	otals (3 seasons	.302	.399	.443	.842	222	847	160	256	375	67	5	14	119	120	113	63	20



# CAREER HIGHS

IP (START): N/A STRIKEOUTS: 5 (8/7/19 @ AZL Reds)

**IP (RELIEF):** 3.0 IP (8/2/19 @ AZL Cubs1) WALKS: 3 (7/2/21 @ PNS)

RUNS ALLOWED: 5 (2x, Last: 8/1/21 vs MTG) MOST HITS: 5 (2x, Last: 6/13/21 vs MIS)

#### SHUCK FACTS:

- -Began the 2019 season with the Ottawa Champions of the independent Canadian-American Association...pitched in 10 -Tied for the Arizona League lead in appearances (21) games, 1-0 with a 0.77 ERA and 2 saves...logged 11.2 innings, -Made debut @ AZL Padres1...threw a scoreless inning struck out 16, and walked five
- -At Monroe CC, was named Monroe Community College Athlete of the Year
- -Was an All-State Pitcher at New York Mills HS

#### CAREER TRANSACTIONS:

Signed by the Milwaukee Brewers as a free agent on June 19, 2019

#### 2021:

- -Spent full season with the Shuckers (AA)
- -Notched 13 K in first 9.0 innings of the year
- -Pitched season-high 2.0 innings vs Rocket City (8/25)



#### 2019:

- -Pitched for the AZL Brewers
- on 6/20 (1BB, 1 K)
- -Started season without allowing a run (spanning 4.0 innings)
- -Career-high 5 strikeouts @ AZL Reds (8/7)

- -Played at the University of Mount Olive (DII)
- -Started at Monroe Community College for two seasons
- -Named a Division II All-American in 2018
- -2018: 5-1 record with 5 saves in 32.2 innings...punched out 44 and walked just five with an ERA of 0.55
- -2017: Worked 20.2 innings, 4.79 ERA with 25 K and 4 walks
- -2016: Started 12 games, 9-2 record...started NJCAA World Series game one...led the Tribs with 73.1 IP... struck out 75 and walked 22
- -2015: Appeared in 15 games, started 5...earned a 3-3 record with 2 saves in 40.1 IP...struck out 32 -Played three summers for the Mohwawk Valley
- DiamondDawgs of the Perfect Game Collegiate League (2015, 2016, and 2017)
- -Majored in Sports Management

YEAR	TEAM	W	L	ERA	G	GS	CG	SHO	SV	IP	Н	R	ER	HR	HB	BB	SO	AVG
2019	AZL Brewers	0	3	3.86	21	0	0	0	3	28.0	32	19	12	1	2	9	35	.274
2021	Biloxi (AA)	1	3	7.61	37	0	0	0	2	36.2	47	35	31	8	5	23	50	.311
MiLB To	tals (2 seasons)	1	6	5.98	58	0	0	0	5	64.2	79	54	43	9	7	32	85	.295



**IP (START):** 5 IP (2x, Last: 7/3/19 @ GJ) **IP (RELIEF):** 3.1 IP (7/27/16 vs OGD)

**STRIKEOUTS:** 7 (7/16/16 @ OGD) WALKS: 6 (4x, Last: 7/20/19 @ OGD) RUNS ALLOWED: 6 (2x, Last: 6/23/21 vs PEO) MOST HITS: 5 (7x, Last: 7/10/21 vs OC)

#### **AWARDS & ACCOLADES**

Pioneer League Pitcher of the Week (06/23/19) Pioneer League Mid-Season All-Star (2019) Pioneer League Mid-Season All-Star (2016)

### SHUCK FACTS:

- -Signed for \$800,000 (slot value: \$646,300)
- -Pitched for the Indios de Mayaguez in Puerto Rican Winter League this past offseason. Was teammates with former Milwaukee Brewer RHP Jeremy Jeffress
- -In the 2015 MLB Draft, Walters was selected three spots behind Brandon Lowe (TB) and seven spots in front of Harrison Bader (STL). Jordan Hicks (STL) was picked subsequently five picks after Bader as well
- -Was committed to play at Texas A&M, along with Kyler Murray ...chose A&M over Texas Tech and Arkansas -Tabbed No. 239 player over in HS...No. 25 in TX, No. 14 RHP
- -Played more CF in high school than pitcher
- -Lindale HS Alumni: Former Major Leaguer Pat Mahomes, father of KC Chiefs OB Patrick Mahomes

# CAREER TRANSACTIONS:

Selected by the Milwaukee Brewers in the 3rd round (90th overall) in the 2015 MLB Draft

### 2021:

- -Pitched the whole year in Wisconsin (A+)
- -T-3rd in the High-A Central in appearances (43)
- -In 10.1 innings in September, Walters owned a 0.87 ERA and struck out 14
- -Season-high 5 strikeouts vs Beloit (8/31)
- -Seeason-long 8.2 innings scoreless streak (7/14-8/1)
- -First career save vs West Michigan (5/22)

#### 2019:

- -Pitched for the Rocky Mountain Vibes (RK)
- -Named a Pioneer League All-Star...earned Pioneer League Pitcher of the Week 6/17-6/23, posting a 1.32 ERA in 2 starts (13.2 IP, 10 K)
- -Held opponents scoreless in first two starts including sesaon high 5.0 IP vs Grand Junction (6/22)

#### 2018:

-Did not pitch due to injury

### 2017:

-Did not pitch due to injury

# 2016:

-Started year with AZL Brewers, promoted to Helena (RK) on 7/7

- -Fanned 17 batters in 3 starts in AZL
- -First start @ AZL Cubs (6/20)...worked 4.0 shutout innings, allowed just one hit and walk, struck out six -In first Pioneer League start vs Billings, struck out four in 4.0 innings (7/11)...Billings lineup featured two future Major Leaguer's in Jose Siri (HOU) and Alejo Lopez (CIN)
- -Named a Pioneer League All-Star
- -Teammates with Lucas Erceg

#### 2015:

- -Spent season in AZL
- -Made debut vs AZL Padres (6/24)
- -Season-high 4.0 innings vs AZL Reds (7/4)

YEAR	TEAM	W	L	ERA	G	GS	CG	SHO	SV	IP	Н	R	ER	HR	HB	BB	SO	AVG
2015	AZL Brewers	1	0	4.15	11	6	0	0	0	21.2	18	13	10	0	1	20	15	.225
2016	AZL Brewers	0	1	3.86	4	4	0	0	0	14.0	11	8	6	0	1	13	18	.204
2016	Helena (RK)	2	1	6.20	10	5	0	0	0	24.2	21	21	17	2	1	32	30	.241
2019	Rocky Mtn. (RK)	1	2	3.40	13	13	0	0	0	50.1	36	23	19	3	3	32	36	.203
2021	Wisconsin (A+)	5	3	4.33	43	0	0	0	2	60.1	61	37	29	7	7	29	82	.261
MiLB 1	otals (4 seasons)	9	7	4.26	81	28	0	0	2	171.0	147	102	81	12	13	126	191	.233



# **CAREER HIGHS**

HITS: 5 (8/8/21 @ BEL)

RUNS: 4 (2x, Last: 8/8/21 @ BEL)

**HOME RUNS:** 1 (9x, Last: 8/12/21 vs GL)

RBI: 5 (8/8/21@BEL)

**STOLEN BASES:** 2 (6/5/21 vs PEO)

HITTING STREAK: 17-games (5/14/21-6/11/21)

#### AWARDS & ACCOLADES

MiLB.com Organization All Star (2018)

#### **SHUCK FACTS:**

- -Gahr High School also produced 2015 World Series winner Kris -Accumulated a career-high 17-games hitting
- -Transferred from Long Beach Poly to Gahr High School as a
- -Long Beach Poly produced Chase Utley, Tony Gwynn, Milton Bradley, DeSean Jackson, JuJu Smith-Schuster, Willie McGinest 2019:
- -No. 71 player overall by Perfect Game...No. 14 HS player in CA, No. 3 OF
- -Played in 2016 All American Classic...teammates with Garrett Mitchell, Hunter Greene (CIN), Royce Lewis (MIN), Shane Baz (TB) and MJ Melendez (KC)
- -Played in the 2016 Perfect Game All American Classic. Was teammates with Hunter Greene (CIN), Shane Baz (TB), Royce Lewis (MIN), and Garrett Mitchell (MIL)
- -Originally committed to the University of Southern California -Played in Helena (RK)
- -Father, Reggie, played WR at Notre Dame in the mid-1980s... uncle Mark Carrier was a 1st round pick safety for the Bears, Lions, and Redskins from 1990-2000 and was a 3-time Pro Bowler and the 1990 NFL Defensive Rookie of the Year

#### 2021:

- -Played whole year in Wisconsin (A+)
- -Start May 0-for-11 in 4 games...ended rest of month
- 20-for 52 (.384) with 12 RBI in the next 14 games
- streak...included going 4-for-5 with 22B and 3RBI
- @ Peoria (5/16)
- -Career-high night @ Beloit...hit for the cycle and went 5-for-6

- -In Wisconsin
- -Held an 8-game hitting streak from 5/5-5/19... tripled twice on 8/4 vs Peoria...then doubled twice on 8/20 @ Peoria
- -Drove in a season-high 4 runs @ Burlington

# 2018:

- -Hit first pro HR on 7/1 @ Great Falls...went 4-for-5 with 3 2B on 8/3 vs Billings...7-game hitting streak with four 3-hit games from 8/26-9/2
- -Tallied 9 multi-hit games in August...slashed .370/.477/.489 for the month...also walked 18 times

#### **CAREER TRANSACTIONS:**

Selected by the Milwaukee Brewers in the 12th round (354th overall) in the 2017 MLB Draft

# 2017:

- -Assigned to the AZL Brewers
- -Went 2-for-3 in second pro game on 7/12 vs AZL Angels...had a 3-hit game on 7/331 vs AZL Diamondbacks...had 3 RBI on 8/6 @ AZL Cubs

YEAR	TEAM	AVG.	OBP	SLG	OPS	G	AB	R	Н	TB	2B	3B	HR	RBI	BB	SO	SB	CS
2017	AZL Brewers	.276	.326	.325	.651	32	123	15	34	40	6	0	0	15	9	39	2	7
2018	Helena (RK)	.307	.391	.403	.795	64	238	40	73	96	13	2	2	21	32	57	13	5
2019	Wisconsin (A)	.225	.311	.322	.633	109	373	35	84	120	16	7	2	46	47	107	7	6
2021	Wisconsin (A+)	.259	.312	.387	.699	75	282	39	73	209	17	2	5	49	23	86	9	5
MiLB To	otals (4 seasons)	.260	.332	.359	.691	464	1016	129	264	365	52	11	9	131	111	288	31	23



HITS: 4 (2x, Last: 9/17/21 @ GL) RUNS: 3 (2x, Last: 9/17/21 @ GL)

**HOME RUNS:** 1 (13x, Last: 9/19/21 @ GL)

RBI: 5 (9/17/21 @ GL)

**STOLEN BASES:** 1 (6x, Last: 9/4/21 vs BEL) **HITTING STREAK:** 10-games (6/15/21-6/26/21)

# **AWARDS & ACCOLADES**

MiLB.com Organization All Star (2021)

#### **SHUCK FACTS:**

- -Entering the season, tabbed the Brewers No. 17 prospect by Baseball America
- -In college, played five different positions (C, 1B, 2B, SS, 3B).
   -Helped lead the Chippewas to an MAC Tournament Championship and NCAA tournament appearance in 2019, their first in 24 years
- -Named Third Team All-American by ABCA/Rawlings in 2019...led the MAC in OBP (.502), runs (73), doubles (23) and walks (54) and ranking second in hits (90) and RBI (70)...top-10 in AVG (.369), HR (8), and SLG (.578)
- -Chippewas' highest draft pick since 1977...signed for \$575,000 (slot value: \$637, 600)
- -Finished 8th in avarage during 2019 Cape League season... Mudcats teammate Noah Campbell finished 6th

# **CAREER TRANSACTIONS:**

Selected by the Milwaukee Brewers in the 3rd round (92nd overall) in the 2020 MLB Draft

#### 2021:

- -Played year in Carolina (A) and Wisconsin (A+)
- -Earned the Brewers Co-Minor League Player of the Month honors for June (19q. 318, 7hr, 17rbi)
- -Placed on 60-day IL on 5/24...activated on 6/8
- -Slashed .313/.457/.703 in June...featured a 10-game hitting streak
- -4-for-5 HR, 2 RBI, 2 R vs Fayetteville (6/19)
- -Promoted to Wisconsin on 8/9
- -In final series @ Great Lakes...collected four hits and career high 5 RBI (9/17)
- -Entered the season as the ninth-best prospect in the organization according to Baseball America

#### COLLEGE:

- -Played 3 seasons at Central Michigan
  - -**2020**: Started all 17 games, ranked 10th in MAC with .328 average...went 3-for-5 with an RBI @ UNLY (2/16)...
- launched a two-run home run vs Bucknell (3/11)
- -2019: Named to ABCA/Rawlings Third Team All-American...becoming the 22nd All-American in program history and first since 2017...First Team All-MAC...22 2B was single-season program record...led team with 27 multi-hit games, T-2nd on team with 21 multi-RBI games
- -2018: Appeared in 52 games, starting 50, including 40 at SS and spot starts at C, 1B, and 3B...hit .277 and drove in 27...drove in season-high three runs @ Ball State (3/31)
- -Played for the Bourne Braves of the Cape Cod Baseball League in 2019
- -Played for the Newark Pilots of the Perfect Game Collegiate Baseball League in 2018



YEAR	TEAM	AVG.	OBP	SLG	OPS	G	AB	R	Н	TB	2B	3B	HR	RBI	BB	SO	SB	CS
2021	Carolina (A)	.251	.374	.471	.845	53	191	34	48	90	8	2	10	30	33	49	1	0
2021	Wisconsin (A+	.267	.357	.400	.757	36	135	21	36	54	7	1	3	18	18	32	5	0
MiLB To	otals (1 season)	.258	.367	.442	.809	89	326	55	84	144	15	3	13	48	51	81	6	0

Biloxi Pro Basebal



# **CAREER HIGHS**

HITS: 4 (4x, Last: 9/7/21 vs CR)

RUNS: 4 (9/17/21 @ GL)

HOME RUNS: 2 (2x, Last: 9/17/21 @ GL)

**RBI:** 6 (8/6/21 vs KAN)

STOLEN BASES: 2 (3x, Last: 7/10/21 vs LYN)

HITTING STREAK: 14-games (7/13/21-7/28/21)

### **AWARDS & ACCOLADES**

Robin Yount Brewers' Minor League Player of the Year (2021)

MiLB.com Organization All Star (2021) Low-A East Offensive Player of the Week (08/08/21)

### SHUCK FACTS:

- -Signed for \$150,000 (slot value: \$473,700)
- -Scouts have compared Wiemer's swing to Hunter Pence
- -Named Top 100 prospect (No. 100) by MLB Pipeline, tabbed Brewers No. 2 prospect
- -Ranked No. 136 prospect in 2020 Draft by Baseball America -Was one of three players in Minor League Baseball to hit
- 20 HR and steal 30 bases...joining Anthony Volpe (NYY) and Bobby Witt Jr. (KC)
- -Ranked "Best Outfield Arm" and "Best Power Hitter" in the Brewers system according to Baseball America
- -Named "Best Prospect", "Best Outfield Arm" and "Most Exciting Player" in the Low-A East by Baseball America, as voted on by the league managers
- -Played for the Salt River Rafters in the Arizona Fall League and was named to the Fall Stars Game (9g, .467, 1hr, 4rbi) -In 2020, played for the Birmingham-Bloomfield Beavers in
- the United Shore Baseball League
- -Tabbed No. 322 player overall out of HS by Perfect Game...No. 5 player in MI, No. 2 OF in the state
- -Also played football for four years and basketball for two in high school...was a scholar athlete (3.5+ GPA) all four years

#### CAREER TRANSACTIONS:

Selected by the Milwaukee Brewers in the 4th round (121st overall) in the 2020 MLB Draft

#### 2021:

- -Started year in Carolina (A), promoted to Wisconsin (A+) on 8/9
- -Named Brewers Minor League Player of the Year... led the organization in HR (27) and total bases (220) and ranked among leaders in H (2nd, 117), R (2nd, 86), RBI (3rd, 77), extra-base hits (3rd, 47) and stolen bases (T-3rd, 30)
- -Named Low-A East Postseason All-Star
- -Earned Brewers Co-Minor League Player of the Month for July (26g, .263, 4hr, 14rbi)
- -Named Low-A East Player of the Week for 8/2-8/8, batting .583 (14-for-24) with 4 HR and 12 RBI in 6 games
- -First professional hit was a home run vs Fayetteville (5/9)
- -Season-long 14-game hitting streak in July -Clubbed 11 HR between two different levels in August...first multi-HR game on 8/6 vs Kannapolis... drove in career-high six as well
- -Ranked High-A Central League No. 10 prospect in 2021

- -Played 3 seasons at the University of Cincinatti
- -2020: Named Baseball America Preseason
- All-America Third Team...played and started in all 15 games, hit .264 with 14 hits, 4 doubles, and 1 home run...scored 16 runs, with 12 RBI
- -2019: Set UC record with 62 games played...started all 62, hit .263 with 13 2B, 2 3B, and 6 HR...helped UC upset Oregon State at NCAA Regional (5/31), tallied two doubles, an RBI, and two runs scored
- -2018: Hit .266 with 5 HR and 22 RBI...stole 9 bases and had three outfield assists...started 43 games in left field...hit first collegiate HR vs Toledo
- -Played for the Harwich Mariners of the Cape Cod Baseball League in 2019

YEAR	TEAM	AVG.	OBP	SLG	OPS	G	AB	R	Н	TB	2B	3B	HR	RBI	BB	SO	SB	CS
2021	Carolina (A)	.276	.391	.478	.869	75	268	53	74	128	11	2	13	44	45	69	22	4
2021	Wisconsin (A+	.336	.428	.719	1.147	34	128	33	43	92	7	0	14	33	18	36	8	2
MiLB To	otals (1 season)	.295	.403	.556	.959	109	396	86	117	220	18	2	27	77	63	105	30	6

The Shuckers



# **CAREER HIGHS**

HITS: 4 (8/14/21 @ DE) RUNS: 3 (8/22/21 vs AUG) HOME RUNS: 2 (7/6/21 vs LYN) RBI: 3 (3x, Last: 8/8/21 vs KAN) STOLEN BASES: 2 (2x, Last: 7/7/21 vs LYN) HITTING STREAK: 10-games (9/2/21-9/14/21)

#### **AWARDS & ACCOLADES**

MiLB.com Organization All Star (2021)

#### SHUCK FACTS:

- -At Miami (FL), named 2018 Freshman All-American and ACC-All Freshman Team
- -In college career, struck out just 45 times in 410 at-bats
- -Signed for \$1,150,000 (slot value: \$1,370,400)
- -Named No. 11 prospect in organization by MLB Pipeline
- -Named "Best Defensive SS" by Baseball America, as voted on by league managers in 2021
- -Skipped playing in the Cape Cod Baseball League in 2019 to go home to Nicaragua in an effort to complete the process of becoming a U.S. Citizen
- -Ranked No. 73 prospect in the 2020 Draft by Baseball America -Dad, Freddy Zamora Sr. played baseball professionally in
- Nicaragua
- -Ranked No. 53 by Perfect Game in its Top 400 Freshman rankings...helped lead team to district championship and GMAC Championship...Earned 1st Team All-Dade Honors two times, named Team MVP in final season, batted .430 his junior year, .400 his senior season
- -Listed as No. 109 player by Perfect Game in Class of 2017...No. 20 SS, No. 25 player in FL, No. 8 SS in state
- -Part of same Miami recruiting class as Jeter Downs (BOS)

### **CAREER TRANSACTIONS:**

Selected by the Milwaukee Brewers in the 2nd round (53rd overall) in the 2020 MLB Draft

#### 2021:


- -Started year in Carolina (A), promoted to Wisconsin (A+) on 8/24
- -Entered the season as the sixth-best prospect in the organization, according to Baseball America
- -Started season slow out of gate...slashed
- .324/.424/.481 in final 64 games
  -Earned Brewers Co-Minor League Player of the
  Month honors for August (24g, .402, 1hr, 16rbi)

#### COLLEGE:

- -Played 3 seasons at the University of Miami (FL)
- -2020: Missed season due to injury
- -2019: Started 50 games...batted .296 with 12 doubles, 6 HR, and 46 RBI...posted 17 multi-hit games and 11 multi-RBI performances...missed about month due to injury, returned on 5/16 with a three-hit game vs Duke...drove in 5 RBI in NCAA tournament win over Central Michigan (6/2)...went 2-for-4 in Starkville Regional final vs #6 Mississippi State (6/2)
- -2018: Only Hurricane player to start all 54 games... selected to ACC All-Freshman Team...batted .303, led team or tied for team lead in at-bats (211), H (64), 2B (12), 3B (4), BB (24) and TB (87)...ranked second with 20 steals (20-for-24)
- -Majored in Sports Administration



YEAR	TEAM	AVG.	OBP	SLG	OPS	G	AB	R	Н	TB	2B	3B	HR	RBI	BB	SO	SB	CS
2021	Carolina (A)	.287	.396	.399	.795	70	268	58	77	107	13	1	5	40	45	57	9	5
2021	Wisconsin (A+	.342	.435	.494	.929	22	79	12	27	39	9	0	1	9	12	19	1	0
MiLB To	otals (1 season)	.300	.404	.421	.825	92	347	70	104	146	22	1	6	49	57	76	10	5



IP (START): 9.0 IP (6/23/19 @ POT) IP (RELIEF): 3.2 IP (8/26/18 @ HIL) RUNS ALLOWED: 7 (6/8/21 vs MIS) **STRIKEOUTS:** 11 (2x, Last: 9/9/21 @ PNS) **WALKS:** 3 (5x, Last: 8/6/21 vs PNS) **MOST HITS:** 10 (5/15/19 @ LYN)

#### **AWARDS & ACCOLADES**

CAR Pitcher of the Year (2019)
CAR Mid-Season All-Star (2019)
CAR Post-Season All-Star (2019)
CAR Pitcher of the Week (06/23/19)
CAR Pitcher of the Week (08/04/19)

#### **SHUCK FACTS:**

-Was summer teammates with INF Jarren Duran (BOS) in 2017 with the Wareham Gatemen of the Cape Cod Baseball League -At Harvard, threw a no-hitter on 4/13/18 @ Yale...first no-hitter for Harvard in 17 years

-As a senior, Earned First Team All-Ivy Honors and was named Ivy League Pitcher of the Year  $\,$ 

-Brewers GM David Stearns, also a Harvard Alum, targeted Zavolas in the draft

### **CAREER TRANSACTIONS:**

Milwaukee Brewers traded LF Domingo Santana to Seattle Mariners for LF Ben Gamel and RHP Noah Zavolas on December 21, 2018

Selected by the Seattle Mariners in 18th round (538th overall) pick in the 2018 MLB Draft

#### 2021:

-Pitched the whole season in Biloxi (AA)
-Led the Double-A South in strikeouts (121), starts
(22), innings (120.2) and WHIP (1.19)...ranked among
league leaders in opponent batting average (3rd,
.248) and ERA (4th, 4.40)
-In final three starts of season, walked just two

-In final three starts of season, walked just two batters in 20.0 innings, held opponents to a .170 average, struck out 26 and held a 2.70 ERA -Season-high 11 strikeouts across 7.0 innings @ Pensacola (9/9)

#### 2019:

-Pitched the full season with the Carolina Mudcats
-Named Carolina League Pitcher of the Year...earned
Carolina League Midseason and Postseason All-Star
-Named Pitcher of the Week for June 23 and August
4...threw 8.0 innings of 5-hit, 1-run ball on 5/10 vs
Myrtle Beach...pitched a 9-inning complete game
shutout @ Potomac on 6/23...gave up 2 hits and
struck out 11

-Earned Brewers Minor League Pitcher of the Month honors for June...went 2-1 with a 2.70 ERA in 5 starts, tallied 30 IP and 23 strikeouts)

-Hit innings cap on 8/14, ending his season

#### 2019:

-Pitched for the Everett AquaSox (A-) and Modesto Nuts (A+)

-In Everett, pitched 3 or more innings of relief on 4 occassions...allowing zero runs or 1 run each
-In Modesto, Promoted from Everett on 8/12...
worked 3 scoreless relief appearances spanning 4.0 innings

#### **COLLEGE:**

-Played 4 years at Harvard University

-**2018**: Made 11 starts...went 6-1 with a 2.96 ERA and 77 strikeouts...named NCAA Baseball Player of the Week (4/16)...threw a team high 70.0 innings

**-2017**: Made 9 starts going 3-6 with a 5.95 ERA and 41 strikeouts...threw 56.0 innings including 1 CG

-**2016**: Appeared in 6 games out of bullpen...threw 2.0 scoreless innings in season debut @ #1 Florida (3/11)

-2015: Appeared in 7 games, making one start @ UMass

-Graduated with a degree in Psychology

YEAR	TEAM	W	L	ERA	G	GS	CG	SHO	sv	IP	Н	R	ER	HR	НВ	BB	SO	AVG
2018	Everett (A-)	4	2	3.38	16	0	0	0	2	34.2	29	15	13	3	4	9	37	.223
2018	Modesto (A+)	1	0	0.00	3	0	0	0	0	4.0	2	0	0	0	0	2	4	.133
2019	Carolina (A+)	6	5	2.98	22	22	1	1	0	133.0	128	52	44	8	2	23	102	.256
2021	Biloxi (AA)	5	7	4.40	22	22	0	0	0	120.2	113	61	59	18	8	31	121	.248
MiLB To	otals (3 seasons)	16	14	3.57	63	44	1	1	2	292.1	272	128	116	29	14	65	264	.247

72 2022 BILOXI SHUCKERS







Tyler

CANTRELLE.

BULLOCK, Justin



CASTENEDA, Victor



Nick









CASTILLO, L.G.

CHIRINO, Harold

COCA, Yeison

CONTRERAS, Luis

DEVANNEY, Cam







DIAZ, Brent

DILLARD, Thomas

ERCEG, Lucas

FLOYD, Taylor

FRELICK, Sal











GILLIES, Tyler



Moises

GRAY JR., Joe

HARDY,

Matt

HASLER, Kent







Gabe





HINTZEN, J.T.



Robbie





Korry



Nick

KELLY. Antoine

KNARR. Brandon

LUJANO, Jesús

LUTZ, Tristen

LUNA. Carlos

**Shuckers History** 







WARREN, Zavier



WIEMER, Joey



ZAMORA, Freddy



ZAVOLAS, Noah


Brewers 40-man roster current through March 30, 2022

#### **PITCHERS**

PITCH	ERS							
NO. 26 50 45 39 54 76 48 31 71 37 52 36 55 51 47 58 35 56 32 38 53	NAME Aaron Ashby Alec Bettinger Brad Boxberger Corbin Burnes Jake Cousins Dylan File Trevor Gott Jandel Gustave Josh Hader Adrian Houser Eric Lauer J.C. Mejia Hoby Milner Freddy Peralta Angel Perdomo Miguel Sanchez Brent Suter Justin Topa José Urena Devin Williams Brandon Woodru	P S R R R R R R R R R R R R R R R R R R	BAT R R R R R R R R L R L R L R L R R R R	H L R R R R R R R L R L R L R L R L R R R R R R R R R R L R L R L R L R L R L R	AGE 23 26 33 27 27 25 29 29 27 29 26 25 31 25 27 28 32 31 30 27 29	HT 6-2 6-2 5-10 6-3 6-4 6-1 5-13 6-3 6-3 6-3 5-11 6-8 6-3 6-4 6-4 6-2 6-4	WT 181 210 211 225 185 205 182 220 180 222 228 240 175 199 265 213 200 208 200 243	BIRTH PLACE Kansas City, MO Alexandria, VA Fullerton, CA Bakersfield, CA Parkridge, IL Lake Havasu City, AZ Lexington, KY Pimentel, Dominican Republic Millersville, MD Tahlequah, OK Elyria, OH Gaspar Hernandez, Dominican Republic Dallas, TX Moca, Dominican Republic San Cristobal, Dominican Republic San Cristobal, Dominican Republic Chicago, IL Binghamton, NY Santo Domingo, Dominican Republic Florissant, MO Tupelo, MS
CATC	HERS							
NO. 0 10 28 63	NAME Mario Feliciano Omar Narvaez Pedro Severino Brett Sullivan	POS C C C	BAT R L R L	THW R R R R	AGE 23 30 28 28	HT 6-1 5-11 6-1 6-1	WT 200 220 235 195	BIRTH PLACE Bayamon, Puerto Rico Maracay, Venezuela Bonao, Dominican Republic Stockton, CA
INFIEL	DERS							
NO. 27 20 18 14 33 11 2	NAME Willy Adames Mike Brosseau Keston Hiura Jace Peterson Pablo Reyes Rowdy Tellez Luis Urias Kolten Wong	POS SS 2B 1B 2B 3B 1B SS 2B	BAT R R R L R L R L	THW R R R R R L R	AGE 26 28 25 31 28 27 24 33	HT 6-0 5-10 6-0 6-0 5-8 6-4 5-9 5-7	WT 210 205 202 215 175 255 186 185	BIRTH PLACE Santiago, Dominican Republic Munster, IN Valencia, CA Lake Charles, LA Santo Domingo, Dominican Republic Sacramento, CA Magdalena de Kino. Mexico Hilo, HI
OUTF	ELDERS							
NO. 6 24 3 12 15 22	NAME Lorenzo Cain Andrew McCutch Corey Ray Hunter Renfroe Tyrone Taylor Christian Yelich	POS CF en LF CF RF LF	BAT R R L R R	THW R R L R R	AGE 35 25 27 30 28 30	HT 6-2 5-11 6-0 6-1 6-0 6-3	WT 214 195 196 230 194 195	BIRTH PLACE Valdosta, GA Fort Meade, FL Chicago, IL Crystal Springs, MS Torrance, CA Thousand Oaks, CA







#### SEASON CREDENTIALS

Biloxi Shuckers season credentials are issued only to legitimate news-gathering outlets who will cover the team on a regular

All working media members must adhere to all Biloxi Shuckers Media Regulations while attending a Shuckers game. To obtain a 2022 season credential, please follow these directions:

Submit a season credential request to Garrett Greene, Media Relations Manager and Broadcaster (information below). A copy of the Shuckers' credential request can be found on the Biloxi Shuckers virtual press box at www.milb.com/biloxi/team/media.

List the first and last names of all members of your outlet who will require a season credential, including photographers.

Read and sign the 2022 Media Credential Application which includes the Biloxi Shuckers and MiLB Media Regulations and 2022 MiLB Season Release of Liability Waiver. Send a completed copy to ggreene@biloxishuckers.com prior to the first game you're covering. The completed form may be emailed or faxed. For outlets with multiple credentialed members, please have each member sign and print their name on the back of the sheet.

Per MLB Guidelines, members of the media may conduct interview on the field without wearing a mask if they are 'up-to-date' on their COVID-19 vaccination. Booster shots are required if five months have passed since a second dose of Pfizer or Moderna or two months have passed since the lone dose of the Johnson & Johnson. Media members that are not up-to-date on their COVID-19 vaccination will be required to wear a mask for on-field interviews and will not be permitted to indoor interview areas.

A member of the media relations staff will contact you when your season credential is ready to be picked up.

#### SINGLE-GAME CREDENTIALS

Biloxi Shuckers single-game credentials will be issued to legitimate news-gathering outlets that plan to cover the team on a limited basis, as well as area outlets making last-minute changes in coverage. All working media members must adhere to listed Biloxi Shuckers Media Regulations while covering a Shuckers game. To obtain a single-game credential in 2022, please follow these directions:

Submit a single-game credential request to a member of the media relations department (information below). You must submit your request at least 24 hours prior to the game you're covering.

List the first and last names of all members of your outlet who will require a single-game credential, including photographers.

Read and sign the 2022 Media Credential Application which includes the Biloxi Shuckers and MiLB Media Regulations and 2022 Season Release of Liability Waiver. Send the completed copy to a member of the media relations department prior to the game you're covering. The completed form may be emailed or faxed. For outlets with multiple credentialed members, please have each member sign and print their name on the back of the sheet.

Pick up your single-game credential at the MGM Park Will Call using a valid photo ID.

If your outlet is interested in covering a 2022 Shuckers' game at another Southern League stadium, please submit your request to a member of the Biloxi Shuckers media relations department. Arrangements will be made with other Southern League teams on a first come, first served basis.

All credentials are non-transferable and should be worn visibly at all times. If you have any questions, please contact a member of the Biloxi Shuckers media relations staff:

Garrett Greene Media Relations Manager and Broadcaster ggreene@biloxishuckers.com (228) 271-3464

Broadcast Lines (Analog lines for radio broadcasts) Home Radio Broadcast Line: 228-436-7751 Visiting Radio Broadcast Line: 228-436-7793

Thomas Zinzarella Media Relations and Broadcasting Assistant tzinzarella@biloxishuckers.com

MGM Park 105 Caillavet Street, Biloxi, MS 39533 Fax: (228) 206-6187 Main Phone Line: (228) 233-3465



#### MEDIA REGULATIONS

#### **CREDENTIAL REQUESTS:**

Single-game credentials must be requested through the Biloxi Shuckers media relations department at least 24 hours prior to the date your outlet is planning to attend. Only legitimate news-gathering outlets, at the discretion of the Biloxi Shuckers, will receive credentials. All credentials are non-transferable and should be visible at all times. Credentials will not be issued to anyone under 18 years of age. The Biloxi Shuckers reserve the right to revoke credentials at any time. Anyone seeking autographs, player memorabilia, personal photos, etc. will have their credentials revoked immediately.

#### ACCESS TO MGM PARK:

Location of the media entrance to MGM Park will be on the north side of the stadium off of Howard Avenue. Media members must have their credential in order to enter MGM Park. There is very limited parking available in the lot north of the stadium off of Howard Avenue.

#### **CREDENTIAL PICKUP:**

All media credentials will be available for pickup at Will Call at the MGM Park Box Office, located on the northeast side of the stadium near the corner of Caillavet and Howard Avenue.

#### CLUBHOUSE ACCESS:

Per Minor League Baseball regulations, both the home and road clubhouse are restricted areas for the 2022 season and as a result are OFF LIMITS AT ALL TIMES. Any change in policy will be communicated from the Shuckers Media Relations staff.

#### REQUESTING INTERVIEWS:

All requests for interviews with Biloxi Shuckers players, coaches or front office members should be booked throught the media relations department. All requests are encouraged to be made at least 24 hours prior to the interview. No interviews are to be conducted while a game is in progress. No interviews may be conducted during a team workout, unless otherwise authorized. Interviews on gamedays are best conducted after the team takes batting practice. Media members that are fully vaccinated do not need to wear masks for interviews that are on the field. Video cameras are not permitted in the areas where players park or player entrances/loading dock areas. Interviews may be shot on the field or in the dugout if weather and player/coach availability permits. Starting pitchers will not be available for pregame interviews on days they are starting.

#### MILWAUKEE BREWERS REHAB ASSIGNMENTS:

Players on minor league injury rehab assignments for the Milwaukee Brewers will be made available to the media when possible with their schedule. All interview requests with rehabbing players must be authorized by a member of the Biloxi Shuckers media relations staff. In accordance with Major League Clubhouse policy, no starting pitcher will be made available for pregame interviews on the day they are starting.

#### **VISITING PLAYER INTERVIEW REQUESTS:**

All requests for visiting players should be organized in conjunction with that teams' media relations department. The Biloxi Shuckers media relations staff can help facilitate requests through other teams media relations departments.

#### FIELD/DUGOUTS:

Media members holding credentials that grant field access may be present in the foul territory/dugout areas up to 1 hour prior to the scheduled game. At no time are media members allowed to cross the foul lines into the field of play. Foul territory and dugout areas must be clear of ALL media exactly 1 hour prior to the start of the game unless a special request has been made to the Biloxi Shuckers Media Relations staff or college media relations staff.

#### PHOTOGRAPHERS/VIDEOGRAPHERS:

Photographers and videographers may utilize the on-field camera well next to the dugout on the first base and third base side of MGM Park. Space is limited, and all photographers/videographers must accommodate the space needs of the television camera operators and Biloxi Shuckers staff in this area. No photography is permitted on the field of play while the game is in progress. Special photo requests must be authorized by a member of the Biloxi Shuckers media relations staff.

#### PRESS BOX:

Limited space in the MGM Park press box (3rd floor) is available for WORKING MEDIA ONLY. Photographers and videographers may utilize the second and third rows of press row for editing. Game information, rosters, lineups and complimentary wired or wireless internet connection will be provided to you. A light pre-game meal is also offered approximately 90 minutes prior to game time in the press box lounge. There will be no cheering or rooting for either team at any point during the game. Individuals who violate press box rules will be removed and credentials revoked upon the discretion of the Biloxi Shuckers media relations department.

2022 Biloxi Shuckers 77





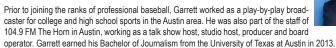
During the 2022 season, Shuckers fans will be able to catch all home and road games on the Biloxi Shuckers Radio Network. Coast Radio and WGCM-AM 1240 (FM 100.9) will vet again serve as the flagship radio station for the network.

WGCM AM-1240 was the first radio station on the Mississippi Gulf **VGCM\*124**( Coast and is the second oldest in the state.

Fans will also be able to listen to all games, home and road, for free on the Shuckers' website and by using the TuneIn Radio app on their mobile, desktop or home devices. Additionally, all games will be available in HD on MiLB.TV, a subscription-based service provided by Minor League Baseball.



Garrett Greene begins his fourth season and fifth year as "The Voice of the Shuckers." A native of Arlington, TX, Garrett spent 2017 as the Director of Broadcasting and Media Relations for the Helena Brewers, the Milwaukee Brewers Advanced-Rookie Affiliate in the Pioneer League. While in Helena, Garrett saw a wave of players that Shuckers' fans can expect to see come through Biloxi this season. He previously worked for the St. Paul Saints as a Broadcasting and Media Relations Assistant, broadcasting games alongside 2016 Ballpark Digest Broadcaster of the Year Sean Aronson.







Thomas Zinzarella begins his first season with the Shuckers organization as the Media Relations and Broadcast assistant in 2022. He was previously the Director of Broadcasting and Media Relations for the Billings Mustangs in the Pioneer League. Before Biloxi, Thomas was a freelance sports broadcaster calling various sports in New England for College of the Holy Cross, UMass-Lowell, and Merrimack College.

Thomas graduated from Providence College in 2021 with a Bachelor of Arts in Sports Media. During his four years in college, Thomas covered high profiles events such as the Big East Tournament, the NCAA Frozen Four, the New England Patriots, and other college and high school sports in the area. He got his start in baseball as a broadcast intern for two summers in the prestigious Cape Cod

Baseball League.



#### MEDIA OUTLETS

#### NEWSPAPERS:

Sun Herald Scott Watkins, Sports Writer swatkins@sunherald.com www.sunherald.com

The Gazebo Gazette **Hunter Dawkins** 

editor@thegazebogazette.com 300 Davis Ave. Suite G

Pass Christian, MS 39571

#### Coastal Breeze

Vickie Townsend & Gaylon Parker 996 Howard Ave. Biloxi, MS (228) 435-0720

#### TELEVISION:

WLOX-TV (228) 896-1313

www.wlox.com Michael Dugan, Sports Anchor Blake Brannon, Sports Reporter

208 DuBuys Road Biloxi, MS 39531

#### WXXV-TV

(228) 832-2525 www.wxxv25.com

Jeff Haeger, Sports Anchor 14351 Highway 49 North Gulfport, MS 39503

Joe Sullivan, News Director

#### RADIO:

Cruisin' WGCM-AM 1240 (228) 896-5500 www.coast102.com

superdave@coast102.com Dave Johnson 10250 Lorraine Road Gulfport, MS 39503

#### WZKX-FM Kicker 108 (228) 896-4530

www.kicker108.com rhodes@kicker108.com Brvan Rhodes 10250 Lorraine Road Gulfport, MS 39503

## WGCM-FM Coast 102

(228) 896-5500 www.coast102.com superdave@coast102.com Dave Johnson 10250 Lorraine Road Gulfport, MS 39503

#### **BREWERS COVERAGE:**

Brewers.com www.brewers.com Adam McCalvy

## BLOGS:

Reviewing the Brew www.reviewingthebrew.com Matt Carroll & David Gasper @ReviewingTheBrew @MKEMatt13 & @DGasper24

Milwaukee Journal Sentinel www.jsonline.com/sports/brewers Todd Rosiak & Curt Hogg

### The Athletic

theathletic com Will Sammon

### Bleacher Report

bleacherreport.com/milwaukee-brewers

#### Brewer Fanatic

www.brewerfanatic.com/ John Bonnes, Brock Beauchamp & Seth Stohs

## Shuck Dynasty Blog

www.shuckdynasty.mlblogs.com



The Shuckers

**Media Information** 

Milwaukee Brewers

2021 in Review

Opponents

Shuckers History

Biloxi Pro Basebal

#### Follow the Shuckers on social media:

Twitter: Facebook:

Instagram: Snapchat: TikŤok:

SHUCKERS FRONT OFFICE:

Hunter Reed

General Manager

Trevor Matifes Assistant General Manager

SHUCKERS MEDIA:

Garrett Greene

Media Relations Manager & Broadcaster Thomas Zinzarella Media Relations & Broadcasting Assistant

SHUCKERS RELATED ACCOUNTS:

Schooner Spud

Seagull Crawfish Boil Racer (Potato)

ReviewingTheBrew.com

Triple-A Affiliate

BREWERS ORGANIZATION: Milwaukee Brewers

Nashville Sounds

Wisconsin Timber Rattlers High-A Affiliate Carolina Mudcats

Single-A Affiliate Brewers PD Player Development Adam McCalvy

Brewers.com Todd Rosiak Milwaukee Journal Sentinel Curt Hogg Milwaukee Journal Sentinel

The Athletic Will Sammon Matt Pauley Brewers Radio

Jeff Levering Brewers Television/Radio Lane Grindle Brewers Radio Josh Mauer Brewers Radio The Brewer Nation MLB.com/blogs

Reviewing the Brew

MINOR LEAGUES: MiLB.com

MLB Pipeline MiLB Promos

Ben Hill

SOUTHERN LEAGUE: Birmingham Barons

Chattanooga Lookouts Mississippi Braves Montgomery Biscuits Pensacola Blue Wahoos

Rocket City Trash Pandas Tennessee Smokies

BILOXI/GULFPORT MEDIA: WLOX

WXXV 25 Jeff Haeger WXXV Michael Dugan WI OX

Blake Brannon WLOX Scott Watkins Sun Herald

Sun Herald

**Hunter Dawkins** The Gazebo Gazette @BiloxiShuckers

facebook.com/BiloxiShuckers @OfficialBiloxiShuckers

@BiloxiShuckers @BiloxiShuckers

@DHunterReed @TMatifes

@Garrett Greene

@zinz21

@SchoonerSeagull @spudforthewin

@Brewers

@NashvilleSounds @TimberRattlers @CarolinaMudcats

@BrewersPD @AdamMcCalvy @Todd\_Rosiak

@CyrtHogg @WillSammon @MattPauleyOnAir

@JLevering4 @lanegrindle @JoshMaurerPxP @BrewerNation

@ReviewingTheBrew

@Milb @MLBPipeline

@MiLBPromos @bensbiz

@BhamBarons

@ChattLookouts @MBraves

@BiscuitBaseball @BlueWahoosBBall @trashpandas

@SmokiesBaseball

@WLOX @WXXV25

@TheJeffTakeWXXV @MDuganWLOX

@blake\_brannontv @scottwatkinsTU

@SunHerald @GazeboGazette

Home Game Times:		Single Game	Doubleheader	
Monday-Saturday		6:35 p.m.	5:35 p.m.	
Sunday	1:05 p.m. (first half) a	and 5:05 p.m. (second half)	1:05 p.m. (first half) and 4:05 p	o.m. (second half)
Monday - Saturday Pre	-Game Schedule	6:35 p.m.		
Shuckers BP and Infield		Until 4:35 p.m.		
Visitors BP and Infield		4:35 p.m 5:35 p.m.		
Grounds Crew Prep		5:35 p.m 6:05 p.m.		
On-Field Presentations		6:05 p.m 6:25 p.m.		
Plate Meeting		6:25 p.m 6:30 p.m.		
Anthem		6:30 p.m 6:34 p.m.		
Sunday Pre-Game Scho	edule	1:05 p.m.		5:05 p.m.
Shuckers BP and Infield		Until 11:05 a.m.		Until 3:05 p.m.
Visitors BP and Infield		11:05 a.m 12:05 p.m.		3:05 p.m 4:05 p.m.
Grounds Crew Prep		12:05 p.m 12:35 p.m.		4:05 p.m 4:35 p.m.
On-Field Presentations		12:35 p.m 12:55 p.m.		4:35 p.m 4:55 p.m.
Plate Meeting		12:55 p.m 1:00 p.m.		4:55 p.m 5:00 p.m.
Anthem		1:00 p.m 1:04 p.m.		5:00 p.m 5:04 p.m.
Education Day Schedu	le	11:05 a.m.		
Shuckers BP and Infield		Until 9:05 a.m.		
Visitors BP and Infield		9:05 a.m 10:05 a.m.		
Grounds Crew Prep		10:05 a.m 10:35 a.m.		
On-Field Presentations		10:35 a.m 10:55 a.m.		
Plate Meeting		10:55 a.m 11:00 a.m.		
Anthem		11:00 a.m 11:04 a.m.		

#### Special Game Times:

- •On Tuesday, May 10, the game against the Birmingham Barons will begin at 6:05 pm.
- •On Wednesday, May 11, the game against the Birmingham Barons will begin at 11:05 am.
- •On Sunday, July 3, the game against the Mississippi Braves will begin at 6:05 pm.
- •On Sunday, July 24, the game against the Pensacola Blue Wahoos will begin at 6:05 pm.

DOUBLEHEADERS: All BP/Infield times will begin one hour earlier than the regularly scheduled game.





The Shuckers

**Media Information** 

Milwaukee Brewers

#### Home Runs:

The following on-field actions will be considered home runs:

- · Batted ball flies over the first (lower) 8' outfield fence.
- Batted ball strikes the scoreboard, scoreboard netting, batter's eye or outfield light pole.
- · Batted ball strikes foul pole above outfield fence level.

#### Dead Ball vs Live Ball:

The following on-field actions will be considered dead balls:

- · Any ball going into the dugout is dead.
- · Any ball lodged in, on or behind the backstop netting is dead.
- Any ball lodged in, on or around the bullpen benches is dead.
- Any ball lodged under, on top of, behind or inside the tarp is dead.

The following on-field actions will be considered live balls:

- · Any ball bouncing off the tarp.
- · Any loose ball in the bullpen.
- · Any thrown ball hitting the dugout rails or dugout netting and rebounding onto the field.
- Any ball that lands in the space between the foul pole and the outfield wall.

The following on-field actions will govern fly balls:

- If a player catches a fly ball in the dugout one foot must remain on the dugout's top step/field level.
- · Players may lean across the tarp to catch a fly ball, however players must not sit upon, step on or use the tarp as an aid in catching the fly ball.







#### BASEBALL TERMS OF INTEREST

2022 BILOXI SHUCKERS

Assists: An assist shall be credited to each fielder who throws or deflects a batted or thrown ball in such a way that a putout results, or would have resulted except for a subsequent error by any fielder. Only one assist and no more shall be credited to each fielder who throws or deflects the ball in a run-down play which results in a putout, or would have resulted in a putout, except for a subsequent error.

Batting Average: Divide the numbers of hits by the number of official at-bats.

Batting Title Qualifications: To qualify for the Double-A South batting or slugging title, a player must have a minimum of 372 plate appearances (the equivalent of 2.7 plate appearances for each of the 138 scheduled games). However, a player with fewer than the required number of plate appearances whose average would be the highet if he were charged with the required number of official at-bats shall be awarded the batting championship.

Consecutive-Game Hitting Streak: A consecutive-game hitting streak shall not be terminated if all of a player's plate appearances result in a walk, hit batsman, defensive interference or a sacrifice bunt. The streak shall terminate if the player has a sacrifice fly and no hit.

Consecutive-Game Playing Streak: A consecutive-game playing streak shall extend if the player plays one half-inning on defense, or if he completes a time at bat by reaching base or being put out. A pinch-running appearance shall not extend the streak. If a player is ejected from a game by an umpire before he complies with the requirements of this rule, his streak shall continue.

Day or Night Game: Any game scheduled to start after 5:00 p.m. is considered a night game. A game scheduled to begin before 5:00 p.m., which is delayed by rain or any other reason, is still considered a day game. However, both games of a two-night doubleheader will be considered night games.

Designated for Assignment: When a player is taken off a Major League roster and is designated for assignment, such player must be released, traded, or his contract assigned within 10 days of the notice given.

Designated Hitter Rule: Beginning in 2022 in the Southern League, a universal designated hitter will be used regardless of affiliation.

Earned Run Average: Multiply the number of earned runs by nine; take the resulting number and divide it by the number of innings-pitched.

Earned Run Average Title Qualifications: To qualify for the Double-A South ERA crown, a pitcher must have the lowest earned run average after at least 111 innings-pitched (the equivalent of 0.8 multiplied by the number of scheduled games- 138).

Fielding Average: Divide the total putouts and assists by total putouts, assists and errors.

Free Agency: If a player has six years of Major League service, he is eligible for free agency. A player has 15 days from the first day following the World Series to file for free agency. A player is also eligible for free agency if he has played seven seasons or more in the Major or Minor Leagues and is not on a Major League team's 40-man roster as of October 15.

**Injured List:** In the Minor Leagues, players placed on the injured list must remain there a minimum of seven consecutive days. There is no limit to how many players can be on the injured list at one time and those on the injured list do not count toward the team's roster limit.

Magic Number: Determine the number of games yet to be played, add one, then subtract the number of games ahead in the lost column of the standings from the closest opponent.

Major League Rehabilitation: A Major League player may be assigned to a minor league affiliate for the purpose of injury rehabilitation for a maximum of 20 days for non-pitchers, and 30 days for pitchers. The player continues to receive his Major League salary. Any service with the minor league club shall be deemed Major League service. Rehabilitation assignments do not count as optional assignments. Players on rehabilitation assignment do not count against a team's roster limit.

On-Base Percentage: Take the total number of hits, walks, and hit-by-pitches and divide by the total number of at-bats, walks, hit-by-pitches, and sacrifice flies. Times awarded first base on interference or obstruction are not figured into on base percentage.

**Options:** An optional assignment of a player contract shall be permitted for not more than three seasons between Major League and Minor League clubs. Players optioned for less than a total of 20 days in one season, shall not be charged with an optional transfer. Players who, prior to the start of the season, have been credited with less than five seasons in professional baseball, shall be eligible for a fourth optional assignment, without waivers, during that season. New in 2022, players can be optioned five times in a season. A player optioned six or more times must be placed on waivers after each ensuing option.

83



#### BASEBALL TERMS OF INTEREST

Player Limits: In Class Double-A in 2022, rosters will have 28 active players for the duration of the entire season. Players on the injured list or on rehabilitation assignment do not count against the 28-man active roster. In the Major Leagues, rosters are 40 until Opening Day, at which time they decrease to 26 players. Teams are limited to carrying 13 pitchers during this time. On September 1 through the end of the regular season, Major League rosters increase to 28 active players with a limit of 14 pitchers.

Recalled: When a player is on a Major League team's 40-man roster and added to the team's 26-man active roster during the season from the Minor Leagues, he has been recalled. If a player is not on the Major League 40-man roster, the Major League club must purchase his contract from the Minor League team and add him to its 40-man roster.

Rookie Qualifications: A player shall be considered a rookie unless; he has exceeded 130 at-bats or 50 innings-pitched in the Major Leagues or accumulated more than 45 days on the 26-man active roster of a Major League club or clubs. Time in military service and time on the injured list is excluded.

Rule 5 Draft: A player not on a Major League 40-man roster as of November 20 is eligible for the Rule 5 Draft if the player was 18 years of age or younger when he first signed a professional contract and this is the fourth Rule 5 Draft held since he signed. Or if the player was 19 years of age or older when he first signed a professional contract and this is the third Rule 5 Draft held since he signed.

Save Rule: Credit a pitcher with a save when he meets all three of the following conditions:

- · He is the finishing pitcher in a game won by his club; and
- · He is not the winning pitcher; and
- He qualifies under one of the following conditions:
  - 1. He enters the game with a lead of no more than three runs and pitches for at least one inning; or
  - 2. He enters the game, regardless of the count, with the potential tying run either already on base, at bat, or on deck, or
  - 3. He pitches effectively for at least three innings.

No more than one save may be credited in each game.

Slugging Percentage: Divide the total bases of all safe hits by the total number of at-bats.

Suspended Game: In the Southern League, any regular season game that is called before it is completed or is called at any point with the score tied shall become a suspended game. In accordance with Official Rule 4.12 (c), a suspended game must be resumed and completed from the exact point of suspension and must be played the number of innings it was originally scheduled to include. If the suspended game is called before becoming a regulation game (before the fifth inning), the regular game following the suspended game shall be a seven-inning game. If the suspended game is called after becoming a regulation game (from the fifth on), the regular game following the suspended game shall be a nine-inning game. Attendance reporting from suspended game shall reflect the number of fans present when the contest started, not when it was completed and does not qualify as a lost opening.

Waivers: If a player placed on Major League waivers is not claimed by another team after two (2) business days after waivers have been requested, the player has "cleared waivers" and the team has secured waivers for the remainder of the waiver period. The team then can send him to the Minor Leagues, trade him to another team prior to the Trade Deadline, or do nothing at all. After the trade deadline, players may still be placed and claimed on outright waivers, but trades are no longer permitted after that date (August 2). If a player does not clear waivers- he is claimed by another team or teams- the club requesting waivers may withdraw the waiver request. If the club does not withdraw the waiver request, the player's contract is assigned as follows: If only one claim is entered, the player's contract is assigned to the claiming club; if more than one club in the same league makes a claim, the club currently lower in the standings gets the player; if clubs in both leagues claim the player, preference shall always go the club in the same league as the club requesting waivers.

Winning Pitcher: The starting pitcher will be credited with the win only if he has pitched at least five complete innings and his team not only is in the lead when he is replaced, but remains in the lead the remainder of the game. When the starting pitcher does not meet the preceding critical and most than one cities faither is used the victors of the game. When the starting pitcher is used the victors of the game when the starting pitcher.

- does not meet the preceding criteria and more than one relief pitcher is used, the victory shall be awarded on the following basis:

   When, during the tenure of the starting pitcher, the winning team assumes the lead and maintains it to the finish of the game, credit the victory to the relief pitcher judged by the scorer to have been the most effective.
- · Whenever the score is tied, the game becomes a new contest insofar as the winning and losing pitcher is concerned.
- Once the opposing team assumes the lead, all pitchers who have pitched up to that point are excluded from being credited with the victory except the current pitcher.
- The winning relief pitcher shall be the one who is the pitcher of record when his team assumes the lead and maintains it to the finish of the game.



MEDICAL GLOSSARY AC Joint: Acromicclavicular joint of the shoulder where acromion process of the scapula and the distal end of the clavicle meet:

Anterior: In front of; the front surface of.

most shoulder separations occur at this point.

Anterior Cruciate Ligament (ACL): A primary stabilizing ligament within the center of the knee joint that prevents hyperextension and excessive rotation of the joint. A complete tear of the ACL necessitating reconstruction could require up to 12 months of rehabilitation.

Anti-inflammatory: Any agent which prevents inflammation, such as aspirin or ibuprofen.

Arthrogram: X-ray technique for joints using air and/or dye injected into the effected area; useful in diagnosing meniscus tears of the knee and rotator cuff tears of the shoulder.

Arthroscopy: A surgical examination of the internal structures of a joint by means of viewing through an arthroscope. Arthroscopic procedure can be used to remove or repair damaged tissue or as a diagnostic procedure in order to inspect the extent of any damage or confirm a diagnosis.

Bone Scan: An imaging procedure in which a radioactive-labeled substance is injected into the body to determine the status of a bone injury. If the bone at the injury site takes up the radioactive substance, the injury will show a "hot spot" on the scan image. The bone scan is particularly useful in the diagnosis of stress fractures.

Cartilage: Smooth, slippery substance preventing two ends of bones from rubbing together.

Cat Scan: Use of a computer to produce a cross-sectional view of the anatomical part being investigated from x-ray data.

Concussion: Jarring injury of the brain resulting in dysfunction. It can be graded as mild, moderate or severe depending or loss of consciousness, amnesia and loss of equilibrium.

Deltoid Muscle: Muscles at the top of the arm, just below the shoulder, responsible for shoulder motions to the front, side and back

Disc: A flat, rounded plate between each vertebrae of the spine. The disc consists of a thick fibering which surrounds a soft gellike interior. It functions as a cushion for the spinal column.

Epicondylitis: Inflammation in the elbow due to overuse.

Femur: Thigh bone; largest bone in the body.

Fibula: Smaller of the two bones in the lower leg; runs from the knee to the ankle along the outside of the lower leg.

Fracture: Any breach of continuity of a bone. Types of fractures include simple, compound, comminuted, greenstick, incomplete, impacted, longitudinal, oblique, stress, and transverse.

Inflammation: The body's natural response to injury in which the injury site might display various degrees of pain, swelling, heat, redness and/or loss of function.

Labrum: An edge, rim, or lip-shaped structure found in the shoulder joint.

Lateral: To the outside of the body.

Ligament: Band of fibrous tissue that connects bone to bone, or bone to cartilage and supports and strengthens joints.

Magnetic Resonance Imaging (MRI): Imaging procedure in which a radio frequency pulse causes certain electrical elements of the injured tissue to react to this pulse and through this process a computer display and permanent film establish a visual image. MRI does not require radiation and is very useful in the diagnosis of soft tissue, disc, and meniscus injuries.

The Shuckers

**Media Information** 

Milwaukee Brewers

2021 in Review

Meniscus: Crescent shaped cartilage, usually pertaining to the knee joint; also known as "cartilage." There are two menisci in the knee: medial and lateral. These work to absorb weight within the knee and provide stability.

Metacarpals: Five long bones of the hand running from the wrist to the fingers

Metatarsals: Five long bones of the foot running from the ankle to the toes

Posterior: At the back part, or rear of the body.

Posterior Cruciate Ligament (PCL): A primary stabilizing ligament of the knee that provides significant stability and prevents displacement of the tibia backward within the knee joint. A complete tear of this ligament necessitating reconstruction could require up to 12 months of rehabilitation.

Quadricep Muscles ("Quads"): A group of four muscles of the front thigh that run from the hip and form a common tendon at the patella; they are responsible for knee extension.

Rotator Cuff: Comprised of four muscles in the shoulder area that can be irritated by overuse. The muscles are the supraspinatus (most commonly injured), infraspinatus, teres minor, and subscapularis.

Shin Splint: A catch-all syndrome describing pain in the shin that is not a fracture or tumor, and cannot be defined otherwise.

Sprain: Injury resulting from the stretch or twist of the joint and causes various degrees of stretch or tear of a ligament or other soft tissue at the joint.

Strain: Injury resulting from a pull or torsion to the muscle or tendon that causes various degrees of stretch or tear to the muscle or tendon tissue.

Stress Fracture: A hair-line type of break in a bone caused by overuse.

Tendon: Tissue that connects muscle to bone.

Tendinitis: Inflammation of the tendon and/or tendon sheath, caused by chronic overuse or sudden injury.

Tibia: Larger of the two bones of the lower leg and is the weight-bearing bone of the shin.

Transverse Process: Small lateral projection off the right and left side of each vertebrae that functions as an attachment site for muscles and ligaments of the spine.

Ulnar Nerve: Nerve in the elbow commonly irritated from excessive throwing.

Ultrasound: An electrical modality that transmits a sound wave through an applicator into the skin to the soft tissue in order to heat the local area for relaxing the injured tissue and/or disperse edema.

Shuckers History

Opponents

Biloxi Pro Basebal

These procedures are designed to improve the "pace" at which games are played by using on-field timers as set forth below (the "Pitch Timer" or "timer"). There shall be at least one timer in the outfield, and two timers behind home plate between the dugouts.

A. Inning Breaks and Pitching Changes. Following an inning break or pitching change, the batter must enter the batter's box at a time certain, and the pitcher must throw a pitch at a time certain, described below:

(1) Time of Break. The timer will count down from 2:15, as follows:

PACE OF GAME REGULATIONS

TIME REMAINING	ACTIVITY
30 seconds	Last warm-up pitch shall be thrown
	Batter walk-up music shall begin
20 seconds	All stadium PA announcements shall end
	PA shall announce the batter
	On-field entertainment must be complete and off the field
	Batter walk-up music shall stop
9 seconds	Batter must be in the box alert to the pitcher
0 seconds	Deadline for pitcher to begin motion for first pitch

As described above, the batter shall enter the box and become alert to the pitcher with at least 9 seconds remaining. The pitcher shall be permitted to begin his motion for the first pitch as soon as the batter steps into the box and is alert to the pitcher.

- (2) Warm-Up Pitches. The pitcher may take as many or as few warm-up pitches as desired prior to the inning but shall begin his motion to deliver his final warm-up pitch with at least 30 seconds remaining in the inning break/pitching change timer. Pitchers will not be guaranteed eight warm-up pitches. The umpire shall stop the pitcher from throwing warm-up pitches at that time unless the umpire determines that an exception (as described below) applies. If the final warm-up pitch is not delivered prior to the timer reaching 40 seconds, umpires shall signal for the last warm-up pitch.
- (3) Walk-Up Music/In-Stadium Promotions. In order to ensure the prompt resumption of play, it is important for Clubs to ensure that all entertainment has been completed, including all loudspeaker or microphone announcements or presentations, by the time the timer reaches 20 seconds. In addition, all on-field entertainment personnel must be completely off the field, and all field-entry gates closed and secured, by this time. Nothing contained herein is intended to interfere with the ability of the Club to play rally music or other sound effects that would otherwise be played during the course of a game. The playing of walk-up music will be monitored and Clubs that play walk-up music after these times will be disciplined. The maximum amount of time the music can be played for at bats within an inning will be 10 seconds.
- (4) Start of Timer. The timer shall start on the last out of an inning for an inning break. In the event that a new pitcher is entering the game at the start of an inning, the pitching change timer shall begin as soon as the relief pitcher crosses the warning track (or otherwise leaves the bullpen area in the case of a bullpen located on the playing field) to enter the game. In the case of a position player entering the game as a pitcher during an inning, the timer shall start upon the first notification of the switch from the Manager or Coach.

The pitcher should stop throwing warm-up pitches and immediately leave the bullpen when signaled by the umpire. If the pitcher does not leave the bullpen promptly when signaled, the umpire shall signal for the timer to start. If the umpires initiate a foreign substance check of the pitcher taking the mound, the clock should be paused and resume once the check is complete and the umpire signals for the clock to resume.

For inning breaks during which God Bless America or any patriotic song is played in which all action in the ballpark stops (similar to the National Anthem), the timer will begin at the conclusion of the song. An extension to the inning break for other events may be approved by the Commissioner's Office; provided, however, that the timer must start in accordance with these Regulations and the duration of such break shall not exceed 2:45.

- (5) Special Circumstances.
- (a) Administrative Tasks. If the umpire exchanges baseballs or performs other administrative tasks, the clock should be reset if the umpire completes their tasks with less than 14 seconds (bases empty) or 18 seconds (runners on) remaining on the timer. In these instances, the clock should be reset to 14 or 18 seconds when the pitcher is in possession of the ball and the catcher and the batter are in the dirt circle surrounding home plate.

The Shuckers

#### PACE OF GAME REGULATIONS

- (b) Defensive Signals. If the catcher leaves the catcher's box to give defensive signals after the final warm-up pitch, the timer shall stop (blank screen) and be reset to 14 seconds (bases empty) or 18 seconds (runners on) when the catcher starts to return to his position and the pitcher is in possession of the ball. Notwithstanding the foregoing, the Field Timing Coordinator ("FTC") should not reset the timer if there is more than 14 seconds (bases empty) or 18 seconds (runners on) on the timer when the catcher starts to return to his position and the pitcher is in possession of the ball.
- (c) Other Special Circumstances. If there is a delay in normal activities (e.g., injury or other medical emergency, equipment issues, playing field or grounds crew issues, pitcher or catcher finishes an inning on base or at bat and the umpire believes the player requires additional time, etc.), the umpire may waive off the timer. In these circumstances, the umpire should signal for the timer to be reset to 14 seconds (bases empty) or 18 seconds (runners on) when the umpire determines that play is ready to resume.
- (d) Operator Error. If the operator does not start the timer at the appropriate time, the umpire shall signal to the operator to reset the timer and start again immediately.

#### B. Timer Between Pitches and Timer Between Batters

- (1) 14- or 18-Second Timer Between Pitches. Except for the first pitch of an at-bat, the Pitch Timer will count down from 14 seconds with no runners on base and 18 seconds with runners on base. The batter must be in the box and alert to the pitcher with at least 9 seconds remaining. The pitcher shall be permitted to begin his motion for the first pitch as soon as the batter steps into the box and is alert to the pitcher. After each pitch of an at-bat in which the ball remains alive and in play, the timer shall start when the pitcher has possession of the ball and the catcher is in the dirt circle surrounding home plate. The timer shall stop (blank screen) when the pitcher begins his windup motion or begins his motion to deliver the pitch from the set position.
- (2) 30-Second Timer Between Batters. The Pitch Timer will count down from 30 seconds for the first pitch of a plate appearance (except for the first batter after an inning break or pitching change, which will use the inning break timer described in Section A above). The batter must be in the box and alert to the pitcher with at least 9 seconds remaining. The pitcher shall be permitted to begin his motion for the first pitch as soon as the batter steps into the box and is alert to the pitcher. For the first pitch of a plate appearance, the timer shall start at the conclusion of the prior play, as indicated by the umpire's final signal of "safe" or "out", or other clear indication that the play has concluded. In the event that the batter-runner ends an at bat on second base and needs to hand his protective equipment to a base coach or bat boy/girl, the timer should start when the batter-runner hands his equipment to the coach or bat boy/girl. The timer shall stop (blank screen) when the pitcher begins his windup motion or begins his motion to deliver the pitch from the set position.
- (3) Batter Requesting "Time". During each plate appearance, a batter shall be allowed to request "time" only once. If the umpire grants "time," the batter shall not be permitted further requests during that at-bat. When "time" is called the timer shall stop (blank screen) and restart at 14 seconds (bases empty) or 18 seconds (runners on) when the pitcher is in possession of the ball and the batter is in the batter's box.

#### (4) Pickoffs and Step Offs.

(a) Runners On. If the pitcher makes a pickoff attempt at any base, feints a pickoff, or otherwise steps off the rubber (collectively a "Disengagement") with at least one runner on base, the Pitch Timer shall stop (blank screen). Following a Disengagement in which the ball remains alive and the batter remains at bat, the Pitch Timer shall restart to 14 seconds (bases empty) or 18 seconds (runners on) when the pitcher has possession of the ball and the catcher is in the dirt circle surrounding home plate. Following a feint of a pickoff or a step off with no subsequent attempt on a runner, the 18-Second Pitch Timer shall restart immediately. The pitcher shall be limited to a total of two Disengagements per plate appearance while there is at least one runner on base. A pitcher may attempt additional Disengagements in the same plate appearance. However, if the defensive team does not record an out during the ensuing play and all runners safely return to the originally occupied bases, the result is a balk. The two-Disengagement limit shall not reset until the following plate appearance even if a stolen base, caught stealing, pickoff, or balk occurs.

If the defensive team (i.e., the pitcher, catcher or other defensive player) requests and is granted time by the umpire, a Disengagement shall be assessed to the pitcher. Notwithstanding the foregoing, a Disengagement shall not be assessed for a mound visit initiated by the coach or manager, if the request for time is prompted by an injury, because a foreign object has entered the playing field (e.g., errant throw from a bullpen, object from the stands, etc.), or if the pitcher steps off to appeal under Rule 5.09(c).

- (b) Bases Empty. There shall be no limitation on the number of times a pitcher is permitted to step off the rubber while the bases are empty; but, unless the umpire grants "time," a step off without runners on base shall not restart the Pitch Timer.
- (5) Defensive Signals. If the catcher leaves the catcher's box to give defensive signals during a 30-Second Timer Between Batters, the timer shall stop (blank screen) and be reset to 14 seconds (bases empty) or 18 seconds (runners on) when the catcher starts to return to his position and the pitcher is in possession of the ball. Notwithstanding the foregoing, the FTC should not reset the timer if there is more than 14 seconds (bases empty) or 18 seconds (runners on) on the timer when the catcher starts to return to his position and the pitcher is in possession of the ball. The catcher leaving the catcher's box to give defensive signals during a 30-Second Between Batters timer will not be counted as a Disengagement by the pitcher.



(6) Dead Balls. Following an umpire's call of "time" or if the ball becomes dead, the timer shall stop (blank screen) and be reset to 14 (bases empty) or 18 (runners on) seconds when the pitcher is in possession of the ball on the dirt of the pitcher's mound, the catcher and the batter are in the dirt circle surrounding home plate, and play is ready to resume. Notwithstanding the foregoing, if there are runners on base, the timer shall not restart until the runners have returned to their original bases.

#### (7) Special Circumstances.

(a) Administrative Tasks. If the pitcher requests a new baseball or the umpire requests additional baseballs from the dugout, or performs other administrative tasks, the clock should be reset if the umpire completes his tasks with less than 14 seconds (bases empty) or 18 seconds (runners on) remaining on the timer. In these instances, the clock should be reset to 14 seconds (bases empty) or 18 seconds (runners on) when the pitcher is in possession of the ball and the catcher and the batter are in the dirt circle surrounding home plate.

A pitcher's request for a new baseball must come with more than 9 seconds remaining on the Pitch Timer, and such a request will not be counted as a Disengagement.

- (b) Operator Error. If the operator does not start the timer at the appropriate time, the umpire shall signal to the operator to reset the timer and start again immediately.
- C. Enforcement. In order to enforce these Pace of Game Regulations, the following penalties shall apply.
- (1) Batters/Automatic Strike. Batters should not delay entering the batter's box to gain an undue advantage. If the batter does not enter the box and become alert to the pitcher with 9 or more seconds remaining on the Pitch Timer, the ball is dead immediately. The batter will be adjudged to have violated the rule and the umpire shall award a strike without the pitcher having to deliver the pitch. No runners may advance.
- (2) Pitchers/Automatic Ball. Pitchers are expected to begin the motion to deliver the pitch as soon as the batter enters the box and becomes alert to the pitcher. If the pitcher does not begin his motion to deliver the pitch or attempt a pickoff (or other permissible Disengagement under Regulation B(4)(a)) prior to the Pitch Timer reaching "0", the pitcher will be adjudged to have violated the rule and the umpire shall award a ball without the pitcher having to deliver the pitch. The ball is dead, and no runners may advance, unless the ball awarded by the umpire is the batter's fourth ball in which case the batter is entitled to advance to first base under Rule 5.05(b)(1).

#### D. 30-Second Mound Visit Timer

- (1) Mound visits (as defined in OBR 5.10(m)) without a pitching change shall be limited to five per team, per nine innings. For any extra-innings played, each team shall be entitled to one additional non-pitching change mound visit per inning. For the avoidance of doubt, a manager or coach trip to the mound to meet with the pitcher shall constitute a visit. A player leaving his position to confer with the pitcher, including a pitcher leaving the mound to confer with another player, shall also constitute a visit, regardless of where the visit occurs or the length of the visit.
- (2) The timer shall operate during mound visits initiated by a manager or coach. The timer will be set at 30 seconds and will begin counting down when the manager or coach crosses the foul line.
- (3) The home plate umpire will proceed to the mound when the timer reaches 10 seconds. Unless the manager or coach signals for a pitching change, he must leave the mound when (or before) the timer reaches 0 seconds.
- (4) If the manager or coach has not left the mound or signaled for a pitching change by the time that the timer reaches 0 seconds, the home plate umpire shall break up the mound visit and direct the manager or coach to return to his dugout or signal for a pitching change.
- (5) The home plate umpire shall have discretion to grant a brief window of additional time to a manager or coach whose trip to the mound was slowed by a bona fide physical ailment or other special circumstance (e.g., medical condition, player requiring a translator). In addition, the timer shall not operate when a doctor or trainer accompanies the manager to evaluate a bona fide medical issue.
- (6) In the case where a manager or coach signals for a pitching change, the timer will stop, the procedures for measuring the pitching change break will begin, and the manager or coach may remain on the mound for the duration of the change.
- (7) In the case where there is no pitching change, the timer shall stop (blank screen) when the manager or coach leaves the dirt circle surrounding the pitcher's rubber concluding his visit to the mound. (See OBR 5.10(I)). The 14 or 18 second timer shall commence when the pitcher is in possession of the ball on the pitcher's mound, the catcher and the batter are in the dirt circle surrounding home plate, and play is ready to resume.



#### PACE OF GAME REGULATIONS

#### E. Miscellaneous Pace of Game Procedures

- (1) Circumvention. If an umpire judges that a player or coach of the defensive team is intentionally circumventing these Regulations, the umpire shall award a ball. If an umpire judges that a player or coach of the offensive team is intentionally circumventing these Regulations, the umpire shall award a strike. Following the award of such a ball or strike, the ball is dead, and no runners may advance, unless the ball awarded by the umpire is the batter's fourth ball in which case the batter is entitled to advance to first base under Rule 5.05(b)(1).
- (2) FTC Reporting. After each game the FTC shall report any violations of these Regulations to Major League Baseball.
- (3) Mechanical Failure. Should the outfield timer or both home plate timers fail, all timers should be turned off and the base umpire should keep time with a stopwatch without applying any of the penalties described herein. Provided that the outfield timer and one of the home plate timers are functional, time shall be kept for the game. Should the timers be repaired during the game, the use of the timer will continue at the beginning of the next full inning.
- (4) Protest. Application of the timing rules contained herein may not be protested.
- (5) Pinch Hitters. Public address announcers may not announce a pinch hitter until signaled, but umpires have been instructed to be alert for lead-off pinch hitters in the on-deck circle, in order to have such batters announced on time. Whenever possible, pinch hitters should warm up prior to going to the on-deck circle. If possible, the pinch hitter should be in the on-deck circle while the preceding hitter is at bat.
- (6) Pre-Game Meeting. Umpires must arrive at home plate for the ground-rules discussion early enough to start the game at the appointed time. A member of the home Club must provide the umpire room attendant with a pre-game timing schedule that includes actual first pitch time for each game.
- (7) Warm-Up Catcher. Each Club must have a backup catcher available between half-innings to warm up the pitcher if the game catcher has not finished putting on the protective equipment when the pitcher is ready to begin his warm-up.
- (8) Bat boys/girls. Batboys/girls must have a second bat readily available in the event a hitter breaks a bat, or the bat goes into the stands during play. The bat must be dressed and ready for game use.
- (9) In-Game Entertainment. Between-inning entertainment must conclude and participants must leave the field with no fewer than 20 seconds remaining in the inning break. Before the season begins, each Club should ensure that it has carefully timed all between-innings entertainment pieces, including any on-field races or contests, so that they end no later than 20 seconds remaining in the inning break. After an out is recorded with no one on base, the public address announcement introducing the next batter should be made not later than when the ball reaches an infielder as it is being thrown around to the pitcher. Any music clip used to introduce a batter should start immediately after the public address announcement and should stop when the batter reaches the dirt cut-out surrounding home plate. Music clips between pitches should be limited in order not to encourage the hitter to leave the batter's box.
- (10) Umpire Authority. Except as explicitly modified herein, nothing contained in these Pace of Game Regulations is intended to modify or otherwise restrict the duties or authority of the umpires to manage the conduct of the game in accordance with the Official Baseball Rules.
- F. Batter's Box Rule. Any Playing Rules which are otherwise inconsistent with these pitch timer regulations, including, e.g., OBR 5.04(b)(4), shall not apply.

# Milwaukee Brewers







## CHAIRMAN AND PRINCIPAL OWNER Mark Attanasio

ADVISORY BOARD Robert Beyer, Eric Siegel, John Canning, Jr., Marc Stern, Jean-Marc Chapus, Harris Turer, David Lubar, David Uihlein, Richard Ressler

CLUB EXECUTIVES	
President - Business Operations	Rick Schlesinger
President - Baseball Operations	David Stearns
Senior Vice President and General Manager	Matt Arnold
Senior Vice President - Communications and Affiliate Operations	Tyler Barnes
Senior Vice President - Stadium Operations	Steve Ethier
Chief Financial Officer	
Chief Revenue Officer	Jason Hartlund
General Counsel and Senior Vice President - Administration	
Executive Assistant - Revenue	Lisa Brzeski
Executive Assistant - Ownership	Samantha Ernest
Executive Assistant to President of Baseball Operations & GM	Nichole Kinateder
Executive Assistant/Paralegal	Kate Rock
Executive Assistant	
Executive Assistant	Kate Stempski

Consultant .....

BASEBALL OPERATIONS	
Special Assistant to	
President of Baseball Operations	Doug Melvin
Senior Vice President - Player Personnel	Karl Mueller
Vice President - Baseball Projects Vice President - Minor League Operations	Gord Ash
Vice President - Minor League Operations	Tom Flanagan
Vice President - Domestic Scouting	Tod Johnson
Vice President - Baseball Operations	Matt Kleine
Special Assistant to the General Manager and Pres. of Baseball Operati	onsMatt Klentak
Vice President and Special Assistant to the GM and Player Dev	Eduardo Brizuela
Vice President - Baseball Product and Strategy	Will Hudgins
Vice President -Baseball Research and Innovation	Dan Turkenkopf
Special Assistant - Baseball Operations and Player Development	. Quinton McCracken
Special Assistant to the General Manager and Player Development	Carlos Villanueva
Special Assignment Scout	Scott Campbell
Special Assistant to the General Manager and Player Development.  Special Assignment Scout.  Special Assistant - Baseball Research and Development.	Nick Davis
Senior Manager - Data Engineering	Matt Culhane
Senior Manager - Data Engineering	Matt Kerls
Senior Manager - Baseball Administration=	Mark Mueller
Manager - Application Development	Andy Acosta
Manager - International Scouting and Player Personnel	James Armstrong
Manager - Baseball Operations	Eric Babitz
Manager - Advance Scouting	Brian Powalish
Assistant Director - Baseball Research and Development	Andrew Fox
Senior Analyst - Baseball Research and Development	Ethan Bein
Senior Analyst - Baseball Research and Development	Michael Harper
Senior Data Quality Engineer	Josh Schaffer
Senior Analyst - Domestic Scouting	Andrew Koo
Senior Developer	DJ Michalski
Senior Devéloper	Eric Albers
Analyst - Baseball Research and Development	Everett Johnson
Analyst - Baseball Research and Development	Dan Kutner
Data Architect	Phil Hauser
Developer - Baseball Systems	Scott Molling
Developer - Baseball Systems	Dan Yang
Data Engineer	Charles Clark
Data Engineer	Harrison Jacobs
Associate Data Engineer	Samuel Neal
Assistant - Major League Video and Spanish Translator	Carlos Brizuela
Coordinator - Technology Operations	Ronnie Bedrosian
Coordinator - Data Quality Assurance Technology Operations	Matt Ducondi
Coordinator - Technology Operations  Coordinator - Data Quality Assurance Technology Operations  Coordinator - Domestic and International Scouting Operations	Oscar Garcia
Coordinator - Baseball Operations	Kevin Ottsen
Coordinator - Scouting Operations	Matt Roffe
Coordinator - Major League Video and Technology	
Assistant - Baseball Operations	Michael Silber

#### **CLUBHOUSE OPERATIONS**

Senior Director - Team Travel and Clubhouse Operations	Dan Larrea
Director - Clubhouse Operations	
Equipment Manager - Major and Minor Leagues	Jasón Shawger
Manager - Visiting Clubhouse	Phil Rozewicz
Manager - Team Travel and Clubhouse Operations	Joe Swanhart
Manager - Clubhouse Operations and Equipment	Ben Wilkes

#### MEDICAL STAFF Vice President - Medical Operations, Health and Safety......Roger Caplinger

Head Team Physician	Dr. William Raasch
Team Physician	Dr. Mark Niedfeldt
Team Physician	Dr. Craig Young
Director - Player Health	Blair Bundy
Major Leagué Sports Psychologist	Matt Krug
Assistant Director - Player Health	Frank Neville
Assistant Director - Psychological Services	Blake Pindvck
Head Athletic Trainer	
Assistant Athletic Trainer	Dave Yeager
Assistant Athletic Trainer/Physical Therapist	Theresa Lau
Strength and Conditioning Specialist	
Assistant Strength and Conditioning Specialist	Daniel Vega
Minor League Physical Therapist	Ryan Adkins
Minor League Physical Therapist/Athletic Trainer	Brvn Hester
Rehabilitation Strength and Conditioning Coach	
Rehabilitation Coach	
Coordinator - Minor League Medical	Nick Jensen
	Alex Raske
Consulting Orthopedic Physician - Phoenix	
Consulting Team Physician - Phoenix	

#### **AMERICAN FAMILY FIELD**

One Brewers Way Milwaukee, WI 53214 (414) 902-4500 (p) (414) 902-4053 (f)

www.brewers.com

#### PLAYER DEVELOPMENT

Vice President - Player Development	Jake McKinley
Director - Performance Science	
Director - Strength and Conditioning	Isaac Salazar
Director - Pitching Development	Cam Castro
Assistant Director - Player Development/Information	August Fagerstrom
Senior Coordinator - Player Personnel	Zack Sorensen
Coordinator - Player Development/Information	Ben Harris
Hitting Coordinator	Brenton Del Chiaro
Field Coordinator/Catching Instructor	
Infield Coordinator	
Assistant Field Coordinator/Outfield and Baserunning Instruc-	tor Spencer Allen
Assistant Pitching Coordinator	Bryan Leslie
Assistant Hitting Coordinator	Eric Theisen
Coordinator - Education	Adela Marquez
Coordinator - Baseball Diversity Initiatives	
Coordinator - Strength and Conditioning	
Latin America Strength and Conditioning Liaison	Luis Rios Reyes
Senior Analyst - Performance Science	Eric Crispell
Analyst - Performance Science	
Coordinator - Latin America Operations	Manuel Vargas
Assistant Coordinator - Administration and Video	
Assistant - Baseball Operations and Player Development	
Assistant - Player Development	Rickie Weeks
Minor League Clubhouse Manager	Travis Voss
Assistant Minor League Clubhouse Manager	
Affiliate Clubhouse Manager	.losenh Hickey

.Bob Quinn

COUTING	
pecial Assistant - Scouting	Mike Berger
pecial Assistant - Scouting	
	ernational Player DevelopmentTaylor Green
	Scouting Luis Pérez

AREA SCOUTS	
National Supervisor - Scouting	Doug Reynolds
National Supervisor - Scouting Supervisor - Scout Teams/West Coast	,
Special Assignment Scout	Corey Rodriguez
Regional Supervisor - Scouting	Drew Anderson
Regional Supervisor - Scouting	Dan Nellum
Regional Supervisor - Scouting	Wynn Pelzer
Regional Supervisor - Scouting	Mike Serbalik
Pro Scout	Lary Aaron
Domestic/International Scout	Bryan Bullington
Area Scout	Riley Bandelow
Area Scout	Mike Burns
Area Scout	Daniel Cho
Area Scout	
Area Scout	Pete Orr
Area Scout	Ginger Poulson
Area Scout	
Area Scout	Craig Smajstrla
Area Scout	Steve Smith
Area Scout	
Development Scout	Davis Knapp
Development Scout	
Development Scout	Jacob Vollen

International Scouts	F
Latin America Crosschecker/Venezuela Operations	Fernando Veracierto
Supervisor - Dominican Republic	Gary Peralta
Supervisor - Venezuela Regional Crosschecker - Dominican Republic	José Rodríguez
Regional Crosschecker - Dominican Republic	Rodolfo Rosario
Coordinator - International Scouting Administration	
and Technology	Diego Flores
Scout	
Scout	
Scout	
Scout	Esteban Castillo
Scout	Javier Castillo
Scout	
Scout	Javier Meza
Scout	
Scout	Miguel Vásquez

#### MEDIA RELATIONS/PUBLICATIONS

Senior Dir	rector - Media Relations	Mike Vassallo
Senior Dir	rector - Business Communications	Leslie Stachowiak
Senior Co	ordinator - Media Relations	Andrew Gruman



#### MILWAUKEE BREWERS AFFILIATE HISTORY

Year	AAA	AA	A+	A	Rookie +	Rookie	Rookie
2021	Nashville	Biloxi	Wisconsin	Carolina	Arizona	DSL Brewers	-
2020&	San Antonio	Biloxi	Carolina	Wisconsin	Rocky Mountain	Arizona	DSL Brewers
2019	San Antonio	Biloxi	Carolina	Wisconsin	Rocky Mountain	Arizona	DSL Brewers
2018	Colorado Springs	Biloxi	Carolina	Wisconsin	Helena	Arizona	DSL Brewers
2017	Colorado Springs	Biloxi	Carolina	Wisconsin	Helena	Arizona	DSL Brewers
2016	Colorado Springs	Biloxi	Brevard County	Wisconsin	Helena	Arizona	DSL Brewers
2015	Colorado Springs	Biloxi	Brevard County	Wisconsin	Helena	Arizona	DSL Brewers
2014	Nashville	Huntsville	Brevard County	Wisconsin	Helena	Arizona	DSL Brewers
2013	Nashville	Huntsville	Brevard County	Wisconsin	Helena	Arizona	DSL Brewers
2013	Nashville	Huntsville	Brevard County	Wisconsin	Helena	Arizona	DSL Brewers
2012	Nashville	Huntsville	Brevard County	Wisconsin	Helena	Arizona	DSL Brewers
2010	Nashville	Huntsville	Brevard County	Wisconsin	Helena	Arizona	DSL Brewers
2010	INdSTIVILLE	nuntsville	Dievalu Coully	VVISCUIISIII	пенна	Alizolia	DOL DIEWEIS
2009	Nashville	Huntsville	Brevard County	Wisconsin	Helena	Arizona	DSL Brewers*
2009							DSL Brewers
	Nashville	Huntsville	Brevard County	West Virginia	Helena	Arizona	
2007	Nashville	Huntsville	Brevard County	West Virginia	Helena	Arizona	
2006	Nashville	Huntsville	Brevard County	West Virginia	Helena	Arizona	
2005	Nashville	Huntsville	Brevard County	West Virginia	Helena	Arizona	
2004	Indianapolis	Huntsville	High Desert	Beloit	Helena	Arizona	001.0
2003	Indianapolis	Huntsville	High Desert	Beloit	Helena	Arizona	DSL Brewers
2002	Indianapolis	Huntsville	High Desert	Beloit	Ogden	Arizona	DSL Brewers
2001	Indianapolis	Huntsville	High Desert	Beloit	Ogden	Arizona	DSL Brewers
2000	Indianapolis	Huntsville	Stockton	Beloit	Ogden	Helena	DSL Brewers
1999	Louisville	Huntsville	Stockton	Beloit	Ogden	Helena	DSL Brewers
1998	Louisville	El Paso	Stockton	Beloit	Ogden	Helena	DSL Brewers
1997	Tucson	El Paso	Stockton	Beloit	Ogden	Helena	DSL Brewers
1996	New Orleans	El Paso	Stockton	Beloit	Ogden	Helena	DSL Brewers <sup>^</sup>
1995	New Orleans	El Paso	Stockton	Beloit	Ogden	Helena	DSL Brewers#
1994	New Orleans	El Paso	Stockton	Beloit	Ogden	Helena	DSL Brewers#
1993	New Orleans	El Paso	Stockton	Beloit		Helena	DSL Brewers
1992	Denver	El Paso	Stockton	Beloit		Helena	DSL Brewers
1991	Denver	FI Paso	Stockton	Beloit		Helena	DSL Brewers
1990	Denver	El Paso	Stockton	Beloit		Helena	DSL Brewers+
1989	Denver	FI Paso	Stockton	Beloit		Helena	DSL Brewers>
1988	Denver	El Paso	Stockton	Beloit		Helena	
1987	Denver	El Paso	Stockton	Beloit		Helena	
1986	Vancouver	El Paso	Stockton	Beloit		Helena	
1985	Vancouver	FI Paso	Stockton	Beloit		Helena	
1984	Vancouver	El Paso	Stockton	Beloit		Paintsville	
1983	Vancouver	El Paso	Stockton	Beloit		Paintsville	
1982	Vancouver	El Paso	Stockton	Beloit		Pikeville	
1981	Vancouver	El Paso	Stockton	Burlington		Butte	
1980	Vancouver	Holvoke	Stockton	Burlington		Butte	
1300	varicouver	HOIYORE	Stockton	Durington		Dulle	
1979	Vancouver	Holyoke	Stockton	Burlington		Butte	
1978	Spokane	Holyoke	Otookton	Burlington	Newark	Dutto	
1977	Spokane	Holyoke		Burlington	Newark		
1977	Spokane Spokane	Berkshire			Newark		
1975		Thetford Mines		Burlington	Newark Newark		
	Sacramento			Burlington			
1974	Sacramento	Shreveport		Danville	Newark		
1973	Evansville	Shreveport		Danville	Newark		
1972	Evansville	San Antonio		Danville	Newark		
1971	Evansville	10.1.0.0.00		Danville	Newark		
1970	Portland	Jacksonville		Clinton	Newark		
1969				Clinton	Newark	Billings	
DOLD I	J						

BOLD - Indicates affiliate won their respective league's championship

- & 2020 Minor League Season was not played due to COVID-19 Pandemic ^ 1996 DSL Brewers played as a co-op team with the DSL White Sox + 1990 DSL Brewers played as a co-op team with the DSL Blue Jays

- \* 2009 DSL Brewers played as a co-op team with the DSL Orioles # 1994-95 DSL Brewers played as a co-op team with the DSL Astros > 1989 DSL Brewers played as a co-op team with the DSL Orioles and DSL Red Sox



The Shuckers played 15 games at Joe Davis Stadium in Huntsville during the 2015 season

2021 in Review

#### NASHVILLE SOUNDS (TRIPLE-A)



2021 in Review: The Nashville Sounds finished the 2021 season with a 70-58 record, good for fourth place in the Triple-A East Southeast Division. Nashville finished 15.0 games behind the first place Durham Bulls. The Sounds protected their home field to the tune of a 41-24 record at First Horizon Park. The home 41-24 home mark was the fourth-best record in the Triple-A East. Nashville matched a franchise record with 15 consecutive wins from May 18 – June 3. The 15-game winning streak matched the streaks put together by the 1999 Sounds team and 2018 Sounds club. Manager Rick Sweet won his 2,100th career game on Thursday, September 30 with an 8-3 win over the Indianapolis Indians. He finished the season with 2,101 career wins, the 10th most in Minor League Baseball history.

I	FIRST HORIZON PARK
I	19 Junior Gilliam Way
I	Nashville, TN 37219
I	(615) 690-4487
ı	www.nashvillesounds.co

Triple-A East
Manager: Rick Sweet (9th)
Coach: Ned Yost IV
Hitting Coach: Al LeBoeuf
Pitching Coach: Jeremy Accardo

Media Contact Chad Seely ChadS@nashville.com

#### 2021 Statistics

				20	U21 S	stati	STICS	3										
TEAM BATTING				70-5	8 Ov	مااا	Rac	ord										
Player	AVG	G	AB	R R	υHV	2B	3B	HR	RBI	BB	SO	SB	CS	OBP	SLG	SF	SAC	Е
Broxton, Keon	.111	15	36	4	4	0	0	0	1	5	22	2	1	.238	.111	0	0	1
Cain, Lorenzo	.241	9	29	1	7	1	Ô	Ô	ó	2	- 8	1	ó	.290	.276	0	0	ó
Castro, Luis	.333	2	6	- 1	2	- 4	0	1	3	4	3	ó	0	.500	1.000	0	0	0
Coca. Yeison	.296	13	27	6	8	1	0	Ó	2	1	7	0	1	.321	.333	0	0	1
	.177	31	79	17	14	4	U 4	2	7	19	43	4	1	.343	.329	0	1	1
Cozens, Dylan	.327	31	110	18	36	12	- 1	3	15	8	17	0	0	.375	.536	1	0	ó
Dahl, David	.200	15	5	10	30 1	0	ó	3 1	15	0	4	0	0	.200	.800	Ó	0	0
Derby, Bubba Diaz. Brent	.250	2	4	0	1	0	0	Ó	1	0	1	0	0	.200	.250	0	0	0
	.210	32	105	12	22		0	3	19	4	26			.246	.314	3	0	4
Feliciano, Mario Fisher, Derek	.205	32 25	78	11	16	2	0	1	19	7	23	1	0	.246	.308	0	0	2
Forsythe, Logan	.250	25 17	20	4	5	3	0	0	0	8	23 7	0	0	.483	.400	0	0	0
	.288	19	52	8	15	4	4	1	5	7	17	0	0	.383	462	0	0	3
Fry, David Green, Zach	.200	101	327	39	70	18	0	15	64	40	148	0	1	.303	.402	4	7	12
Hager, Jake	.214	18	71	13	15	7	0	2	9	8	140	1	0	.288	.394	1	ó	4
	.262	19	61	7	16	3	0	1	9	4	17	ó	0	.338	.361	2	0	0
Henry, Payton Hiura, Keston	.252	51	172	22	44	12	0	8	24	29	69	2	1	.374	.465	1	0	8
Hummel, Cooper	.254	46	126	27	32	8	3	6	15	41	26	ő	Ó	.435	.508	1	0	1
Kelley, Christian	.268	49	127	12	34	7	0	1	22	20	37	0	1	.369	.346	- 1	0	2
Kramer, Kevin	.245	23	53	8	13	4	0	ó	4	11	14	0	Ó	.379	.321	1	0	2
Lipka, Matt	.285	70	242	46	69	10	1	9	32	18	65	24	3	.346	.446	1	1	3
Longo, Mitch	.182	20	55	10	10	1	- 1	1	4	4	21	4	0	.237	.291	ó	ó	0
Longo, Millan Lopes, Tim	.226	93	327	52	74	16	4	11	39	34	92	9	3	.305	.401	4	0	8
Lujano, Jesus	.143	6	7	2	1	0	Ö	0	0	1	3	1	ŏ	.250	.143	Ö	Õ	ĭ
Maile, Luke	.225	46	129	17	29	9	Õ	1	15	22	50	2	ő	.351	.318	Ô	1	3
Núñez, Renato	.179	21	67	7	12	2	Õ	i	4	6	17	ō	ŏ	.267	.254	ŏ	ó	ĭ
Pérez, Hernan	.357	23	84	8	30	6	Õ	3	18	6	16	4	1	.396	.536	1	Õ	ó
Peterson, Dustin	.271	77	291	42	79	15	Ö	9	56	30	44	ó	- 1	.347	.416	3	Ö	3
Peterson, Jace	.236	17	55	12	13	4	ŏ	5	19	9	19	ĭ	ó	.344	.582	Õ	ŏ	ŏ
Ray, Corey	.274	39	146	18	40	11	2	6	19	10	45	2	ő	.325	.500	Õ	ŏ	ĭ
Reyes, Pablo	.226	34	133	26	30	7	0	4	20	15	24	1	3	.301	.368	4	ō	7
Robertson, Daniel	.115	28	78	-6	9	3	Õ	ó	3	10	25	ó	Õ	.216	.154	ó	ŏ	2
Shaw, Travis	.273	11	33	6	9	- Ĭ	Ō	2	8	7	-8	Õ	Õ	.415	.485	ō	Õ	1
Spanberger, Chad	.125	4	8	1	Ĭ.	Ó	Ō	1	2	0	5	ō	Ō	.125	.500	Ō	Ō	Ó
Stokes Jr., Trov	.199	69	136	18	27	5	2	ż	9	16	38	5	2	.297	.309	Õ	ŏ	ĭ
Strange-Gordon, Dee	.333	10	42	10	14	2	1	1	2	3	5	2	1	.378	.500	ō	ō	2
Taylor, Tyrone	.500	9	28	10	14	4	Ó	3	10	5	4	0	Ó	.543	.964	2	ō	0
Tellez, Rowdy	.333	2	-6	2	2	Ó	ō	Ĭ.	3	2	1	ō	Ö	.500	.833	ō	ō	ō
Turang, Brice	.245	44	143	19	35	7	Ō	1	14	32	35	9	2	.381	.315	1	Ō	3
Vogelbach, Dan	.313	18	48	8	15	0	ō	3	8	16	13	ō	ō	.477	.500	1	ō	1
Westbrook, Jamie	.287	70	251	45	72	15	1	11	47	21	42	2	ō	.353	.486	4	Ō	10
Wilson, Weston	.267	70	217	34	58	11	1	16	35	28	57	8	2	.354	.548	Ó	Ō	7
Yelich, Christian	.000	3	5	0	0	0	0	0	0	2	2	0	0	.286	.000	0	0	0
TEAM TOTALS	.241	128	4174	618 1	1006	221	19	136	580	524	1233	85	25	.332	.401	36	14	103

Brown, Zeck         1-0         0.00         3         0         0         0         4.2         2         0         0         0         4.4         0           Castaneda, Victor         1-1         2.25         3         2         0         0         1.2         9         3         3         0         8         17         1           Castlino, Jesus         0-0         6.75         7         1         0         0         1.2         8         9         8         1         0         8         1         0         8         1         0         1         0         2         6         3         2         1         0         2         16         0         0         1         0         0         1         0         0         1         0         0         1         0         0         1         0         0         1         0	0 0 0
Derby, Bubba 3-0 4.70 13 0 0 0 0 23.0 20 12 12 3 1 9 24 1 File, Dylan 2-4 5.27 9 9 0 0 0 42.2 53 26 25 7 1 12 36 0	0
Francis, Bowden 4-2 3.49 7 7 0 0 0 38.2 26 17 15 4 2 12 39 0	
Godley, Zach 3-2 2.40 6 5 0 0 0 30.0 21 9 8 4 0 12 34 0	1
Gustave, Jandel 0-1 1.50 6 0 0 0 0 6.0 3 1 1 0 1 0 8 0	0
Hardy, Blaine 6-6 2.63 30 8 0 0 0 68.1 57 25 20 10 0 29 62 4	1
	0
Kramer, Kevin 0-0 9.00 1 0 0 0 1.0 1 1 1 0 0 0 0 Lauer, Eric 0-0 0.00 1 1 0 0 0 5.0 1 0 0 0 0 2 12 0	0
Ladler, Eric 0-0 0.00 1 1 0 0 0.30 1 0 0 0 0 2 12 0 0 0 0 0 0 0 0 0 0 0 0	0
Lindblom, Josh 5-4 3,10 22 20 0 0 104,2 102 38 36 10 2 26 117 6	0
Lindbolli, John Still 3-4 3.10 22 20 0 0 0 04.2 102 36 36 10 2 20 117 0 Lobstein, Kyle 1-0 4.94 23 0 0 0 1 23.2 30 15 13 3 3 9 20 3	ő
Milner, Hoby 1-1 1.69 30 0 0 0 5 32.0 19 6 6 2 2 2 48 1	ŏ
Otero, Andy 0-2 9.15 7 5 0 0 0 20.2 30 27 21 4 1 9 23 1	ŏ
Perdomo, Ángel 1-0 1,29 14 1 0 0 0 14.0 8 3 2 1 0 4 25 2	0
Rea, Colin 4-2 2.27 7 7 0 0 0 35.2 33 9 9 2 1 4 35 1	0
Sadzeck, Connor 1-1 3.18 17 0 0 0 0 17.0 15 7 6 1 4 8 21 6	0
Sánchez, Miguel 2-0 3.60 19 0 0 0 0 25.0 22 15 10 3 1 9 24 4	1
Small, Ethan 2-0 2.06 9 9 0 0 0 35.0 27 9 8 3 1 21 24 2	0
Sobotka, Chad 2-1 4.85 43 0 0 0 3 39.0 32 24 21 2 3 23 29 2	0
Strzelecki, Peter 0-0 3.60 4 0 0 0 0 5.0 4 2 2 1 0 1 6 0	0
Topa, Justin 1-0 3.00 10 0 0 0 0 9.0 7 3 3 0 0 2 9 1	0
Torres-Costa, Quentin 3-1 6.81 35 0 0 0 0 35.2 32 31 27 2 6 38 50 1 Wahl, Bobby 1-0 7.27 11 0 0 0 1 8.2 7 7 7 1 0 7 14 1	0
Wahl, Bobby 1-0 7.27 11 0 0 0 1 8.2 7 7 7 1 0 7 14 1 Weber, Rvan 0-1 6.75 2 2 0 0 0 8.0 13 6 6 1 0 1 10 0	0
Weigel, Patrick 2-1 0.79 2 2 0 0 0 0.0 13 0 0 1 0 1 10 0 0 0 0 0 0 0 0 0 0 0	0
Vergle, Fathur 2-1 7.27 30 1 0 0 2 43.1 47 40 33 0 3 38 40 9 47 47 40 37 14 13 2 6 9 30 2	ő
TOTALS 70-58 4.07 128 128 0 12 27 1112.0 1019 571 503 121 59 439 1202 73	6



www.timberrattlers.com

2021 in Review: The Timber Rattlers went 59-60 during the 2021 season, finishing third in the High-A Central West, 7.5 games back of the second place Cedar Rapids Kernels. Wisconsin led the High-A Central with 186 stolen bases, tied for the 8th most in all of Minor League Baseball. INF David Hamilton led the way with 41 steals in 47 attempts, with Hayden Cantrelle adding 28 steals and Korry Howell swiping 20 bags. Despite a promotion to Biloxi, Thomas Dillard finished sixth in the league with 67 RBI while Cantrelle led the league in walks with 77. After earning a promotion to Wisconsin, Joey Wiemer hit. 336 in 34 games with 7 doubles, 14 home runs and 33 RBI. Korry Howell was named the High-A Central Player of the Month in May after hitting. 326 with 5 doubles, a triple, 6 home runs, 17 RBI and 25 runs scored.

Neuroscience Group Field at Fox Cities Stadium 2400 North Casaloma Drive P.O. Box 7464 Appleton, WI 54912 (920) 733-4152 High-A Central, West Division Manager: Joe Ayrault Hitting Coach: Nick Stanley Pitching Coach: Will Schierholz Media Contact Chris Mehring cmehring@timberrattlers.com

WISCONSIN TIMBER RATTLERS (HIGH-A)

# Coach: Liu Rodriguez 2021 Statistics 59-60 Overall Record

00 00 0 0 0 0 0 0 0 0 0 0 0 0 0 0 0 0																		
TEAM BATTING																		
Player	AVG	G	AB	R	H	2B	3B	HR	RBI	BB	SO	SB	CS	OBP	SLG	SF S	AC	Е
Cantrelle, Hayden	.175	77	252	44	44	12	1	7	32	77	90	28	8	.376	.313	4	1	9
Castillo, L.G.	.280	69	243	35	68	13	0	9	39	11	86	7	2	.316	.444	0	1	1
Coca, Yeison	.204	50	167	21	34	6	Ó	2	18	16	60	6	4	.281	.275	0	0	8
Dillard, Thomas	.245	78	282	44	69	12	2	16	67	49	112	4	2	.359	.472	5	0	9
Frelick, Sal	.167	15	60	7	10	1	1	1	5	10	13	3	ō	.296	.267	ō	ō	ō
Garcia, Gabriel	.217	29	92	15	20	6	0	2	17	12	41	2	1	.306	.348	3	0	4
Grav Jr., Joe	.219	59	215	32	47	7	2	8	37	20	70	11	3	.306	.381	4	0	2
Hall, Alex	.250	8	28	4	7	2	0	1	8	2	8	0	1	.323	.429	0	0	0
Hamilton, David	.263	68	270	50	71	14	7	5	31	35	58	41	6	.351	.422	1	1	15
Howell, Korry	.248	69	258	65	64	12	4	12	36	34	88	20	3	.361	.465	1	0	10
Kahle, Nick	.186	70	231	23	43	11	0	4	26	26	81	2	0	.279	.286	3	0	3
Lujano, Jujano	.252	36	123	19	31	6	0	3	18	15	42	4	1	.357	.374	0	0	1
McClanahan, Chad	.205	79	254	40	52	14	0	8	40	37	117	1	3	.307	.354	3	0	10
McGee, Ashton	.224	15	49	12	11	3	0	1	2	11	15	1	0	.367	.347	0	0	0
Mitchell, Garrett	.359	29	92	33	33	5	2	5	20	28	30	12	1	.508	.620	0	0	0
Pinero, Antonio	.222	30	99	13	22	3	0	1	9	11	34	2	0	.297	.283	1	0	6
Rios, Kekai	.270	43	122	16	33	8	0	3	20	16	36	0	0	.357	.410	3	1	3
Rodriguez, Carlos	.267	94	345	43	92	17	4	1	38	35	75	15	6	.336	.348	0	1	4
Valerio, Felix	.229	29	118	19	27	13	0	5	16	15	22	4	1	.321	.466	0	0	1
Ward, Je'Von	.259	75	282	39	73	17	2	5	49	23	85	9	5	.312	.387	5	0	4
Warren, Zavier	.267	36	135	21	36	7	1	3	18	18	32	5	0	.357	.400	2	0	1
Wiemer, Joey	.336	34	128	33	43	7	0	14	33	18	36	8	2	.428	.719	2	0	0
Zamora, Freddy	.342	22	79	12	27	9	0	1	9	12	19	1	0	.435	.494	0	0	3
TOTAL	.244	119	3924	640	957	205	26	117	588	531	1250	186	49	.341	.399	37	5	104

TE	A B A	דוח	$\Gamma \cap \Gamma$	ING
- 1 -	A IV/I	PH	ι ( .Н	111/11/17

TEAM PITCHING																	
Pitcher	W-L	ERA	G	GS	CG	SHO	SV	IP	H	R	ER	HR	HB	BB	SO	WP	BK
Adames, Freisis	5-2	5.57	26	9	0	0	0	82.1	82	51	51	17	4	42	75	6	4
Bennett, Nick	3-4	4.31	12	11	0	Ó	0	56.1	59	32	27	7	4	19	72	1	0
Bullock, Justin	5-2	3.65	8	8	1	0	0	44.1	34	21	18	5	1	9	43	3	0
Castaneda, Victor	5-7	5.20	20	20	1	0	0	97.0	90	58	56	18	3	37	114	3	0
Chirino, Harold	6-5	3.88	35	0	0	0	7	51.0	51	30	22	9	8	23	75	5	1
File, Dylan	0-1	7.20	2	2	0	0	0	5.0	7	4	4	1	1	4	6	0	0
Floyd, Taylor	4-2	3.33	33	0	0	0	8	48.2	34	18	18	4	2	22	72	4	0
Garcia, Gabriel	0-0	0.00	1	0	0	0	0	1.0	0	0	0	0	0	0	0	0	0
Hasler, Kent	1-1	3.86	6	0	0	0	0	9.1	10	6	4	3	1	4	16	3	0
Jarvis, Justin	1-7	5.40	17	17	0	0	0	63.1	63	42	38	9	2	35	62	3	1
Kahle, Nick	0-0	0.00	1	0	0	0	0	1.0	0	0	0	0	0	0	0	0	0
Kelly, Antoine	0-1	54.00	1	1	0	0	0	1.1	3	8	8	0	2	3	3	0	0
Knarr, Brandon	1-1	6.04	_5	5	0	0	0	22.1	21	18	15	.4	0	14	25	0	1
LaRossa, John	1-1	12.72	24	0	0	0	0	34.2	47	49	49	12	4	29	41	15	1
Luna, Carlos	3-1	1.79	9	5	0	0	2	40.1	22	9	8	5	1	6	48	1	0
Matulovich, Joey	1-2	6.55	8	7	0	0	0	34.1	42	25	25	9	3	14	39	1	0
McClanahan, Chad	0-0	13.50	.2	.0	Ü	Ü	Ü	2.0	6	3	_3	.2	0	1	_0	0	0
Mort, Zach	1-4	7.13	16	13	0	0	0	64.1	88	53	51	18	5	22	56	2	0
Olson, Reese	5-4	4.30	14	14	Ü	Ü	Ü	69.0	58	34	33	5	5	35	79	Ü	Ü
Patterson, Nathan	0-1	13.50	.5	0	Ů.	Ü	Ü	4.2	9 31	8 18	.7	1	1	3	3	- 0	0
Reifert, Evan	1-3	2.29	32	Ü	Ü	Ü	6	51.0	31	18	13	4	5	32	87	11	0
Rios, Kekai	0-0 2-1	0.00 4.60	12	Ü	Ü	Ü	U	1.0 15.2	18	Ŭ	0	0	0	11	0 21	2	Ü
Robinson, Cam	0-3	7.81	22	Ŭ	Ü	Ŭ	1	27.2	42	26	24	2	3	13	43	2	U
Sabouri, Arman	0-3 6-0		37	U	0	U	U	57.0	42	41	34	6	3	40	43 76	8	4
Schanuel, Brady Shook, T.J.	1-1	5.37 7.20	5	ū	Ü	0	0	20.0	22	16	16	3	2	14	25	3	1
Sierra, Cristian	2-3	4.30	32	2	ň	Ů	1	60.2	46	30	29	6	8	41	68	10	'n
Walters, Nash	5-3	4.33	43	0	0	0	2	60.2	61	37	29	7	7	29	82	8	0
TOTALS	59-60	5.18	119	119	2	5	27	1025.2	996	646	590	157	76	506	1231	89	10
IVIALU	00-00	0.10	113	113				1020.2	330	040	530	101	, 0	550	1231	03	.0



#### CAROLINA MUDCATS (LOW-A)



2021 in Review: The Carolina Mudcats had a record breaking campaign in 2021, breaking several fran-2021 in Review: The Carolina Mudcats had a record breaking campaign in 2021, breaking several tranchise marks. The Mudcats hit 10 grand slams, shattering their previous record of four in a season. Carolina also set a record for runs in a game with 23 runs on 5/25 over Kannapolis. Ashton McGee set a new franchise record with 9 RBI in a game on 7/14, going 4-5, 3B, HR, 3 R. Carolina also led Minor League Baseball in walks with 642, also a franchise record. However, the Mudcats allowed a Minor League leading 299 stolen bases in 351 attempts. Despite being promoted to High-A Wisconsin, Joey Wiemer and Felix Valerio were both named Low-A East Post Season All-Stars. On the final day of the season, Noah Campbell successfully played all nine positions for the Mudcats, finishing the game with a 1-2-3 inning on the mound to earn the save in a 5-2 win.

FIVE COUNTY STADIUM
1501 NC Highway 39
P.O. Drawer 1218
Zebulon, NC 27597
(919) 269-2287
www.carolinamudcats.com

#### Low-A East Manager: Victor Estevez (1st) Coach: Jorge Ortega

Greg Young mudcatsradio@carolinamudcats.com

Media Contact

Hitting Coach: Ken Joyce Pitching Coach: Drew Thomas

#### 2021 Statistics 65-74 Overall Record

TEAM	<b>RATT</b>	ING
I LAIVI	וואט	IIVO

I CAW DATHING																			
Player	AVG	G	AB	R	H	2B	3B	HR	RBI	BB	SO S	ВС	CS	OBP	SLG	SF	SAC	E	
Bello, Micah	.241	47	191	24	46	14	0	4	24	11	64	1	1	.286	.377	2	0	1	
Binelas, Alex	.314	29	118	29	37	11	0	9	27	12	33	0	0	.379	.636	1	0	3	
Black, Tyler	.222	23	81	11	18	4	0	0	6	20		3	2	.388	.272	0	0	4	
Campbell, Noah	.270	100	341	71	92	21	2	5	53	58	94 2		3	.388	.387	3	0	7	
Castillo, Daniel	.153	19	59	12	9	1	0	1	14	9		5	0	.292	.220	1	0	6	
Cipion, Arbert	.095	29	95	13	9	0	0	0	10	17	57	9	1	.241	.095	2	0	1	
Clarke, Wes	.206	21	68	13	14	3	0	4	19	21		0	1	.411	.426	2	0	3	
Frelick, Sal	.437	16	71	17	31	6	1	1	12	9		6	2	.494	.592	1	0	1	
Garcia, Eduardo	.333	10	33	8	11	4	0	0	7	6	13	1	0	.452	.455	- 1	0	1	
Gray Jr., Joe	.289	51	190	40	55	15	7	12	53	33		2	0	.407	.632	2	0	5	
Hall, Alex	.233	44	163	21	38	9	4	2	26	17	56	2	2	.304	.374	3	0	13	
Holt, Gabe	.279	82	323	70	90	14	1	1	36	62		7	2	.403	.337	3	0	5	
Martinez, Ernesto	.274	79	266	52	73	15	5	11	48	32		0	4	.370	.492	3	0	6	
McGee, Ashton	.301	72	239	52	72	20	1	10	54	54		0	1	.434	.519	- 1	0	3	
Miller, Darrien	.263	52	160	37	42	4	0	7	31	33		4	0	.419	.419	0	- 1	10	
Murray, Ethan	.232	28	112	19	26	3	2	3	14	17		3	1	.341	.375	1	0	5	
Nnebe, Andre	.205	69	220	32	45	12	1	6	39	28		4	0	.294	.350	3	0	4	
Perez, Hedbert	.169	16	65	5	11	2	0	1	7	1		0	0	.206	.246	0	0	0	
Raabe, Zach	.255	17	55	12	14	0	0	0	6	11	17	0	1	.382	.255	1	0	0	
Sibrian, Jose	.333	5	18	3	6	2	0	0	1	0		0	0	.333	.444	0	0	1	
Valerio, Felix	.314	85	309	71	97	24	3	6	63	54	49 2	7	8	.430	.469	3	0	11	
Warren, Zavier	.251	53	191	34	48	8	2	10	30	33	49	1	0	.374	.471	1	0	6	
Wiemer, Joey	.276	75	268	53	74	11	2	13	44	45	69 2		4	.391	.478	1	0	2	
Wilson, Mike	.188	25	69	13	13	3	1	3	11	14		0	1	.325	.391	0	0	0	
Zamora, Freddy	.287	70	268	58	77	13	1	5	40	45		9	5	.396	.399	3	0	12	
TEAM TOTALS	.264	120	3973	770	1048	219	33	114	675	642	1176 18	6 3	39	.376	.422	38	1	128	

#### **TEAM PITCHING**

Pitcher	W-L	ERA	G	GS	CG	SHO	SV	IP	H	R	ER	HR		BB SO		WP	
Baker, Robbie	2-0	4.01	11	0	0	0	0	24.2	21	11	11	- 1		10 27		1	
Begue, Brock	1-1	7.18	20	4	0	0	1	36.1	42	42	29	5		32 40		7	
Belzer, Nick	6-4	3.55	12	12	1	0	0	63.1	58	31	25	5		19 45	0	3	
Bullock, Justin	1-1	1.42	4	4	0	0	0	19.0	9	3	3	0	0	5 27		1	
Campbell, Noah	0-0	8.10	4	0	0	0	1	3.1	3	3	3	- 1	1	0 2		0	
Cornielle, Alexander	0-1	10.13	2	2	0	0	0	8.0	15	9	9	2	2	2 10		2	
Cruz, Jhoan	6-6	6.42	20	15	0	0	1	81.1	114	60	58	16		23 79		3	
Figueroa, Jefferson	0-1	4.74	5	5	0	0	0	19.0	15	15	10	2		12 21	2	0	
Geraldo, Juan	3-2	5.69	27	0	0	0	2	49.0	55	34	31	4		22 54	3	6	
Gillis, Jackson	0-0	9.24	9	0	0	0	0	12.2	13	17	13	3		13 11	0	7	
Guerrero, Miguel	6-4	5.75	31	4	1	0	1	56.1	66	46	36	6		29 59		11	
Hasler, Kent	3-2	2.86	24	0	0	0	2	34.2	26	18	11	3		20 64		10	
Kelly, Antoine	0-1	6.88	7	7	0	0	0	17.0	13	13	13	0		16 24		5	
Knarr, Brandon	7-2	3.84	16	13	0	0	0	75.0	61	35	32	8		35 103		9	
Lemons, Caden	0-3	9.53	4	3	0	0	0	11.1	14	12	12	2		15 14		- 1	
Long, Peyton	2-0	8.39	22	0	0	0	1	34.1	42	33	32	7		14 30		8	
Matulovich, Joey	2-0	1.80	16	2	0	0	1	40.0	25	9	8	4	3	21 56		0	
McCarville, Keegan	1-1	8.35	11	0	0	0	0	18.1	28	19	17	3	- 1	4 20		0	
McGee, Ashton	0-0	9.00	4	0	0	0	0	4.0	.7	4	4	0	1	1 0		0	
Meeker, James	1-2	0.50	12	0	0	0	5	18.0	12	4	_1	0	0	5 22		0	
Miller, Justin	1-1	16.50	9	0	0	0	0	12.0	19	24	22	2		11 10		3	
Montero, Junior	1-0	1.93	5	0	0	0	0	14.0	14	3	3	1		10 10		1	
Mort, Zach	4-1	4.41	6	6	0	0	0	32.2	28	16	16	3		10 45		0	
Munsch, Jason	1-1	6.39	.5	.1	0	0	0	12.2	_9	9	.9	2	2	6 13		2	
Murphy, Brendan	5-6	5.74	20	14	1	1	0	73.2	75	49	47	6		44 73		4	
Peden, Nate	2-0	5.23	17	0	0	0	0	41.1	54	26	24	4	3	14 39		0	
Reifert, Evan	2-0	1.00	5	0	0	0	.2	9.0	.5	.1	1	0	- 1	4 16		2	
Robinson, Cam	1-1	2.45	26	Ü	0	0	12	33.0	30	14	9	1	- 1	19 39		6	
Rodriguez, Brailin	0-1	5.06	3	2	0	0	0	10.2	9	6	6	2	1	9 9		1	
Shook, T.J.	4-1	3.86	6	6	0	0	0	28.0	21	12	12	3		11 36		1	
Tripp, Christian	0-1	4.97	10	3	Ü	0	0	25.1	24	19	14	1		20 33		.5	
Uribe, Abne	1-0	4.01	17	4	Ü	Ü	3	33.2	24	19	15	2		25 52		14	
Vassalotti, Michele	5-8	7.24	22	13	0	Ŏ	0	68.1	59	61	55	5		60 82		10	
TEAM TOTALS	68-52	5.21	120	120	3	3	32	1020.0	1010	677	591	104	102 5	41 1165	- 11	123	







www.brewers.com

2021 in Review: Part of the split squad Arizona Complex League Brewers, the ACL Brewers Blue went 21-33, finishing sixth in the Central Division of the Arizona Complex League. Erys Bautista paced the Brewers Blue with 24 RBI while finishing tied with Albert Cipion with 4 home runs to lead the team. On the mound, Samuel Dario and Rafael Garcia each made 10 starts with Garcia leading the team with 52 strikeouts in 49.2 innings.

AMERICAN FAMILY FIELDS OF PHOENIX 3805 N. 53rd Ave Phoenix, AZ 85031 (623) 245-5500 Arizona Complex League Manager: Rafael Neda (6th)

Manager: C.J. Retherford (1st)
Pitching Coach: Paul Moeller (1st)

Athletic Trainer: BJ Downie S&C Specialist: Tyron Carrasquillo S&C Specialist: Ted Henson

#### 2021 Statistics

#### 21-33 Overall Record

TEAM BATTING																		
Player	AVG	G	AB	R	Н	2B	3B	HR	RBI	BB	SO	SB	CS	OBP	SLG		SF	Ε
Baútista, Erys	.253	31	95	11	24	5	1	4	24	4	43	1	1	.294	.453	0	- 1	5
Black, Tyler	.500	3	6	4	3	0	0	1	2	6	2	2	0	.750	1.000	0	0	1
Caballero, Jose	.206	36	97	14	20	9	1	1	13	9	22	7	4	.279	.351	1	3	14
Cabrera, Jhonnys	.000	5	8	0	0	0	0	0	0	0	4	0	0	.111	.000	0	0	1
Castillo, Daniel	.333	25	63	10	21	2	1	1	6	7	19	4	0	.397	.444	0	2	2
Chirinos, Jesus	.455	.3	. 11	4	.5	0	1	3	.5	.2	.2	0	0	.538	1.455	0	0	0
Cipion, Arbert	.156	42	122	19	19	6	2	4	14	15	47	8	5	.254	.336	0	0	0
Clarke, Wes	.250	3	8	1	2	0	0	1	2	0	0	0	0	.250	.625	0	0	0
David, Jhonny	.000	.1	.4	0	.0	0	0	0	0	0	1	0	0	.000	.000	0	0	0
Diaz, Blayberg	.217	15	46	8	10	2	0	1	3	5	9	1	0	.321	.326	0	0	2
Doston, Terence	.231	16	39	10	9	2	0	0	1	9	9	5	1	.434	.282	1	0	0
Ernesto, Larry	.200	28	80	6	16	5	0	0	3	9	31	3	2	.281	.263	0	0	2
Ferrer, Alberis	.333	1	3	2	1	0	0	1	1	1	1	0	0	.500	1.333	0	0	0
Garcia, Eduardo	.385	3	13	3	5	2	0	1	3	1	.2	0	1	.429	.769	0	0	0
Garcia, Nader	.150	22	40	5	6	1	0	1	.6	6	14	0	0	.261	.250	0	0	5
Jaraba, Branlyn	.231	16	52	5	12	2	0	1	10	3	22	1	0	.298	.327	0	0	7
Leones, Oswel	.400	2	_5	0	2	1	0	0	2	3	1	0	0	.625	.600	0	0	0
Low, Quinton	.364	9	.22	3	8	0	0	0	.3	4	.6	0	1	.462	.364	0	0	0
Medina, Luis	.228	40	149	18	34	4	3	1	12	5	45	1	4	.255	.315	0	2	1
Mendez, Hendry	.333	19	63	.6	21	4	2	0	10	10	10	3	1	.425	.460	1	0	2
Mercado, Reidy	.228	24	79	15	18	0	2	0	3	11	27	7	2	.330	.278	0	0	2
Murray, Ethan	.227	8	22	.1	5	1	0	0	.3	3	_2	0	0	.320	.273	0	0	1
Pastran, Beyker	.227	41	128	19	29	5	1	0	10	8	29	5	3	.275	.281	0	- 1	6
Peters, Tristan	.239	13	46	9	11	0	2	1	6	8	14	6	1	.345	.391	0	1	0
Pinero, Antonio	.458	8	24	.7	11	2	0	0	4	3	.5	4	0	.519	.542	0	0	0
Quero, Jeferson	.309	23	68	15	21	5	1	2	8	12	10	4	3	.434	.500	0	0	2
Roa, Carlos	.250	2	8	1	.2	1	0	Ü	1	0	1	0	1	.333	.375	0	0	0
Sibrian, Jose	.203	19	64	8	13	1	0	0	4	4	12	0	0	.261	.219	0	0	1
Silva, Luis	.180	33	61	/	11	4	0	0	8	8	23	1	0	.271	.246	1	- 1	1
Valdez, Alwinson	.234	19	47	6	11	2	0	0	5	5	22	3	1	.302	.277	0	1	1
Vargas, Jheremy	.230	44	135	22	31	2	3	2	20	29	42	8	4	.374	.333	0	5	2
TEÂM TOTALS	.237	54	1608	239	381	68	20	26	192	190	477	74	35	.325	.353	4	17	63

#### TEAM PITCHING

TEAM PITCHING																	
Pitcher Beasley, Wade	W-L 0-0	ERA	G 1	GS 0	CG 0	SHO	SV 0	IP 0.0	H	R 0	ER 0	HR 0	HB 0	BB 1	SO 0	WP 0	BK 0
Bender, Kelvin	1-1	0.66	9	0	Ů	0	1	13.2	4	1	1	0	3	9	20	2	1
Brown, Zack	0-0	3.86	2	0	ő	ő	ó	2.1	2	i	i	1	ő	1	1	1	ò
Carvajal, Breiner	0-1	54.00	1	1	ō	ō	Ō	0.2	1	4	4	Ó	ō	3	1	Ó	Ō
Castaneda, Oscar	3-1	7.77	15	1	0	0	1	24.1	28	22	21	3	6	16	30	6	1
Chavez, Jose	0-1	10.34	11	3	0	0	0	15.2	24	18	18	2	1	14	26	2	3
Chourio, Wilkerman	2-2	4.63	9	0	Ŏ	0	1	11.2	11	7	6	1	2	10	11	1	0
Cornielle, Alexander	4-2 2-5	4.64 7.15	9 12	4 10	0	0	0	33.0 34.0	26 39	18 31	17 27	2 6	6	16 26	50 33	5 6	0
Dario, Samuel De La Cruz, Leoni	2-5 0-0	0.84	4	0	0	0	1	10.2	39 6	1	1	0	0	20	33 10	1	0
Elizondo, Santiago	2-0	6.14	9	0	ñ	ő	ó	14.2	21	12	10	2	3	5	24	5	Ô
Figueroa, Jefferson	0-0	0.90	4	2	ō	ō	ō	10.0	3	1	1	1	ō	2	14	ō	ō
File, Dylan	0-0	3.38	2	2	0	0	0	2.2	5	1	1	0	0	0	3	0	0
Garabitos, Pablo	0-0	10.80	1	0	0	0	0	1.2	2	2	2	0	1	1	2	0	0
Garcia, Nader	0-0	21.60	2 12	0 10	0	0	0	1.2	4 49	4 39	4 34	1	0	1 29	0 52	1	0
Garcia, Rafael Herrera, Yujanyer	2-4 1-0	6.16 6.48	3	10	0	0	0	49.2 8.1	49 11	39 7	34 6	1	0	29	52 7	8	0
Jimenez, Edwin	0-4	5.25	7	4	ñ	0	1	24.0	28	15	14	3	1	5	27	1	0
Jordan, Brannon	0-0	6.23	2	ż	ŏ	ŏ	ó	4.1	3	3	'3	ĭ	ó	3	-6	ż	ŏ
Kelly, Antoine	0-0	0.00	1	0	0	0	0	1.0	0	0	0	0	0	0	0	0	0
Maldonado, Fraudy	0-1	16.20	1	0	0	0	0	1.2	1	3	3	0	2	2	4	0	0
McCarville, Keegan	0-1	9.00	1	0	0	0	0	1.0 1.1	2	1	1	0	0	0	1	0	0
Miller, Justin Montero, Junior	0-1 0-0	20.25	1 12	0	0	0	3	21.1	17	3 6	3	1	1	10	31	1	1
Moore, Ryne	0-0	0.73	6	2	Ů	0	1	12.1	4	1	1	ó	- 1	4	8	1	ó
Morales, Karlos	1-2	5.67	18	ō	ŏ	ŏ	i	27.0	33	32	17	ĭ	2	14	40	10	ŏ
Morelo, Fray	0-0	3.38	3	0	0	0	0	5.1	5	2	2	0	1	5	5	2	0
Peden, Nate	0-1	5.40	4	0	0	0	0	6.2	10	5	4	0	1	_1	14	. 1	0
Perez, Mario	0-2	5.36	11	6	1	0	0	40.1	47	28	24	5	6	24	34	11	2
Ramey, Brandon Robinson, Edrian	0-3 3-1	11.12 8.31	5 15	4	0	0	0	5.2 21.2	9 21	7 24	7 20	0	0	5 23	8 23	1 15	0
Rodriguez, Brailin	0-0	3.00	1	1	Ů	0	0	3.0	2	1	1	0	ó	4	3	0	0
Rodriguez, Yerlin	0-0	7.71	i	i	ŏ	ŏ	ŏ	2.1	4	2 5	ż	ŏ	Ö	ż	3	1	Õ
Silva, Luis	0-0	22.50	2	0	0	0	0	2.0	7		5	0	0	1	1	1	0
Topa, Justin	0-0	0.00	2	0	0	0	0	2.0	1	0	0	0	1	0	5	0	0
Tripp, Christian	0-0 <b>21-33</b>	0.00 5.72	1 54	0 54	0	0	0 <b>10</b>	1.0 <b>418.2</b>	1 435	0 <b>307</b>	0 <b>266</b>	0 <b>42</b>	0 <b>43</b>	0 <b>249</b>	0 <b>498</b>	0 86	9
TOTALS	21-33	5.72	54	54	- 1	U	10	416.2	435	307	200	42	43	249	498	δb	9



**Media Information** 

**Shuckers History** 

#### AZL Brewers Gold (Rookie)



2021 in Review: Part of the split squad Arizona Complex League Brewers, the ACL Brewers Gold went 27-24, finishing second in the West Division of the Arizona Complex League. Jesus Chirinos led the Brewers Gold in RBI with 24 and Eduarqui Fernandez launched a team leading six home runs. On the mound, Israel Puello led the team with 10 game started while Yerlin Rodriguez led the team in strikeouts with 32.

#### AMERICAN FAMILY FIELDS OF PHOENIX

3805 N. 53rd Ave Phoenix, AZ 85031 (623) 245-5500 www.brewers.com

#### Arizona Complex League

Manager: David Tufo (2nd) Manager: Hiram Burgos (4th) Pitching Coach: Mike Habas (1st) Coach: Brock Hammit (1st)

#### 2021 Statistics 27-24 Overall Record

TEAM BATT																		
Player	AVG	G	AB	R	Н	2B	3B	HR	RBI	BB	SO	SB	CS	OBP		SAC	SF	Ε
Bautista, Erys	.500	1	4	1	2	2	0	0	1	0	1	0	0	.500	1.000		0	0
Bello, Micah	.217	6	23	3	5	0	0	0	0	2	10	2	0	.280	.217	0	0	0
Binelas, Alex	.286	7	21	4	6	0	0	0	2	5	6	1	1	.444	.286		0	1
Broxton, Keon	.111	3	9	3	1	0	0	0	0	2	6	0	0	.333	.111		0	0
Cabrera, Jhonnys	.192	12	26	2	5	2	0	0	3	2	10	0	0	.250	.269		0	1
Chirinos, Jesus	.282	42	131	26	37	8	0	2	24	28	41	0	0	.409	.389		0	7
David, Jhonny	.125	16	32	5	4	3	0	0	1	4	19	0	0	.222	.219		0	2
Diaz, Blayberg	.328	20	67	7	22	1	0	3	11	3	13	1	0	.378	.478		1	1
Doston, Terence	.293	25	75	17	22	1	0	1	7	14	17	4	3	.424	.347	0	0	1
Feliciano, Mario	.360	7	25	7	9	3	1	0	4	1	6	0	0	.448	.560		0	1
Fernandez, Eduarqui	.208	40	130	25	27	1	1	6	19	21	58	11	4	.327	.369		0	2
Ferrer, Alberis	.307	39	114	18	35	5	4	5	23	12	36	9	3	.375	.553		1	10
Frelick, Sal	.467	4	15	4	7	1	1	0	4	2	2	3	0	.529	.667	0	0	0
Frias, Juan	.000	5	5	2	0	0	0	0	0	2	2	0	0	.286	.000		0	0
Garcia, Eduardo	.238	33	122	24	29	10	3	3	24	9	40	2	2	.316	.443		0	5
Garcia, Jesus	.205	16	44	9	9	1	0	1	5	2	12	0	0	.286	.295	0	0	6
Leones, Oswel	.306	36	111	20	34	5	2	0	19	13	21	1	1	.379	.387	0	0	0
Mercado, Reidy	.280	14	50	9	14	3	1	1	2	2	12	5	0	.321	.440		0	2
Nicasia, Kaylan	.190	16	42	6	.8	0	0	0	.3	8	18	1	1	.320	.190		0	1
Parra, Jesus	.200	35	105	9	21	5	0	2	15	4	35	0	0	.261	.305		1	8
Perez, Hedbert	.333	32	120	19	40	11	0	6	21	8	34	2	0	.394	.575		0	2
Raabe, Zack	.107	11	28	3	3	0	0	0	.1	6	10	0	0	.257	.107	0	1	2
Roa, Carlos	.146	34	96	9	14	4	0	3	13	9	33	0	1	.231	.281	0	1	7
Sibrian, Joseq	.227	.7	22	3	.5	2	0	0	1	0	5	0	0	.292	.318		0	1
Smith, Drew	.294	12	34	8	10	2	0	0	5	4	.4	2	1	.405	.353		1	0
Valdez, Alwinson	.306	10	36	. 2	. 11	2	0	0	. 4	0	13	.5	.1	.342	.361	0	0	0
TOTALS	.256	51	1487	245	380	72	13	33	212	163	464	49	18	.344	.388	0	6	65

#### TEAM DITCHING

IEAWI	TICHING																		
Pitcher		W-L	ERA	G	GS	CG	SHO	SV	IP	H	R	ER	HR	HB	BB	SO	WP	BK	
Cabrera, Jhor	nnys	0-0	0.00	2	0	0	0	0	0.2	0	0	0	0	0	0	1	0	0	
Carrasco, Ra		2-1	6.00	13	0	0	0	2	33.0	29	24	22	1	6	27	21	8	1	
Carvajal, Brei	ner	0-0	6.14	6	0	0	0	0	7.1	5	7	5	0	3	10	11	3	1	
Castaneda, C		1-0	9.00	1	0	0	0	0	2.0	5	3	2	0	- 1	0	3	0	0	
Elizondo, Sar		0-0	13.50	2	2	0	0	0	1.1	5	2	2	1	- 1	1	0	0	1	
Garabitos, Pa	blo	2-0	1.35	9	0	0	0	3	13.1	11	2	2	0	- 1	1	17	2	0	
Garcia, Andy		1-4	7.03	10	8	0	0	0	32.0	37	34	25	3	5	25	36	3	2	
Herrera, Yuja	nyer	2-3	9.79	8	3	0	0	0	26.2	39	33	29	6	4	20	30	7	0	
Jordan, Brant	ion	1-0	0.00	2	0	0	0	0	2.0	0	0	0	0	0	0	4	0	0	
Maldonado, F	raudy	2-0	2.60	16	0	0	0	2	17.1	11	8	5	0	3	21	24	6	1	
McCarville, K	eegan	0-0	4.50	3	0	0	0	0	4.0	6	2	2	0	0	1	5	2	0	
Miller, Justin		1-2	5.93	9	0	0	0	1	13.2	10	9	9	1	3	7	14	5	0	
Morales, Karl	OS	1-0	0.00	1	0	0	0	0	1.2	1	0	0	0	1	1	2	0	0	
Morelo, Fray		1-0	4.50	3	0	0	0	0	4.0	3	2	2	0	0	5	5	1	0	
Olguin, Ferna	ndo	4-1	2.87	10	3	0	0	0	31.1	26	11	10	4	0	8	30	2	0	
Pena, Jeison		0-1	5.14	11	.2	0	0	1	28.0	30	23	16	1	5	18	35	11	1	
Puello, Israel		1-4	4.94	10	10	0	0	0	27.1	24	18	15	2	3	9	37	4	0	
Rodriguez, Br	ailin	2-2	4.76	.8	6	0	0	0	28.1	30	17	15	1	4	15	32	.5	0	
Rodriguez, Ye	rlin	1-2	6.69	10	8	0	0	1	35.0	33	28	26	3	3	32	50	14	0	
Segura, Migu	el	1-0	1.86	5	3	0	0	0	19.1	7	4	4	1	0	14	22	3	0	
Shook, T.J.		0-0	1.93	.2	2	0	0	0	4.2	.1	.1	.1	1	0	3	10	0	0	
Silverio, Phil		0-2	5.59	13	0	0	0	0	19.1	16	17	12	0	6	20	30	6	3	
Small, Ethan		0-0	0.00	1	1	0	0	Ü	1.0	2	0	0	0	0	0	1	Ü	0	
Tietz, Trevor		0-0	0.00	3	0	0	0	0	4.1	1	0	0	0	0	1	.5	1	0	
Tripp, Christia	ın	1-0	0.00	4	Ų	0	Ü	2	9.2	2	1	Ü	Ų	Ü	3	15	1	0	
Vire, Caden		0-0	3.38	3	1	0	0	0	2.2	1	3	1	1	1	4	2	4	0	
Zhao, Jolon		2-1	1.04	6	0	0	0	.0	8.2	6	2	1	0	0	2	13	1	1	
TEAM TOTAL	_	27-24	4.90	51	51	0	3	12	378.2	341	251	206	26	50	248	455	.2428	9 1733	



2021 in Review: The DSL Brewers 1 went 31-28 and finished third in the DSL San Pedro Division, 3.5 games back of the second place DSL Rangers2 and 6.5 games behind the DSL Phillies White. Jose Gonzalez led the DSL Brewers1 with 24 RBI and Diego Larez hit a team high three home runs in 43 games. On the bump, Patricio Aquino and Stiven Cruz both made a team-leading 11 starts. Cruz posted an impressive 1.37 ERA in 12 appearances and had a team-high 73 strikeouts in 52.2 innings pitched.

#### DOMINICAN REPUBLIC ACADEMY

Carretera San Pedro - Ramon Santana #24 Seccion Monte Cristi, San Pedro de Macoris Dominican Republic www.brewers.com

Dominican Summer League Manager: Fidel Peña (6th) Coach: Joan Abreu (4th) Pitching Coach: Juan Sandoval (1st) Hitting Coach: Austin Turner (1st)

Coordinator, Latin America Operations:
Manuel Vargas
Athletic Trainer: Jay Williams

Athletic Trainer: Jay Williams S&C Specialist: Teresita Gonzalez Special Instructor: Robinson Diaz

#### 2021 Statistics

31-28 Overall Record

TEAM BATTING																		
Player	AVG	G	AB	R	H	2B	3B	HR	RBI	BB	SO	SB	CS	OBP		SAC	SF	Е
Alvís, Deivid	.155	26	71	6	11	4	1	1	16	4	27	0	2	.241	.282	0	3	2
Barrios, Gregory	.208	30	101	19	21	4	0	0	6	14	14	9	1	.302	.248	0	1	10
Briceno, Miguel	.237	52	177	31	42	10	3	2	22	17	18	10	3	.306	.362	0	1	7
Burciaga, Sebastian	.088	27	68	12	6	2	1	1	4	8	17	3	0	.205	.191	0	0	1
Castillo, Luis	.252	43	139	14	35	7	0	0	13	15	24	3	1	.327	.302	0	- 1	1
Ciprian, Alberto	.378	12	37	6	14	5	0	0	8	5	8	2	0	.465	.514	0	0	3
Ferreira, Mendy	.195	38	82	14	16	5	0	0	10	24	34	16	3	.380	.256	0	- 1	0
Gonzalez, José	.276	42	145	30	40	10	2	1	24	14	30	9	1	.350	.393	0	1	1
Larez, Diego	.228	43	123	27	28	1	5	3	19	15	29	4	3	.362	.390	0	0	0
Martinez, Éric	.230	24	61	10	14	1	0	0	4	12	11	3	1	.390	.246	0	0	3
Martinez, Rafael	.257	24	70	13	18	3	0	2	14	13	24	8	2	.388	.386	0	0	3
Mendez, Hendry	.296	21	54	10	16	5	1	1	9	7	2	0	0	.391	.481	0	- 1	2
Nino, Bryan	.226	22	62	7	14	3	0	0	4	10	23	- 1	1	.333	.274	0	0	1
Ollarve, Jason	.206	19	63	. 8	13	.4	0	0	. 8	3	11	1	0	.296	.270	0	0	2
Ordonez, Edgardo	.298	27	84	13	25	10	1	0	15	14	20	3	1	.427	.440	0	0	2
Riera, Pedro	.170	31	88	16	15	4	0	0	12	22	40	- 1	1	.348	.216	0	2	3
Rodriguez, Arnys	.160	33	94	14	15	2	0	1	8	17	24	1	2	.288	.213	0	Ü	4
Ruiz, Manuel	.250	.6	12	0	3	0	0	0	3	4	.3	Ó	0	.438	.250	0	0	1
Winterdaal, Egduard	.171	14	35	6	6	1	Ü	Ü	.3	.5	12	.1	Ü	.326	.200	1	Ü	- 1
Zalm, Jamal	.274	38	117	27	32	9	.1	.1	15	13	26	15	_1	.370	.393	0	0	4
TOTALS	.228	59	1683	283	384	90	15	13	217	236	397	90	23	.340	.323	- 1	11	61

#### TEAM PITCHING

I EAW FITCHING																		
Pitcher	W-L	ERA	G	GS	CG	SHO	SV	IP	H	R	ER	HR	HB	BB	SO	WP	BK	
Alcantara, Erovis	1-0	5.40	1	0	0	0	0	1.2	1	1	1	1	0	0	4	0	0	
Aquino, Patricio	1-2	2.66	11	11	0	0	0	44.0	35	17	13	0	5	27	54	9	0	
Briceno, Kevin	2-0	3.12	12	2	0	0	2	26.0	19	11	9	0	0	7	26	3	1	
Caldera, Albert	2-3	5.93	10	0	0	0	0	13.2	10	10	9	0	2	17	12	6	2	
Cruz, Stive	3-3	1.37	12	11	0	0	0	52.2	31	13	8	0	2	23	73	5	0	
Cuevas, Nelson	1-3	2.81	18	0	0	0	4	25.2	22	15	8	0	4	15	29	8	0	
De La Cruz, Leoni	3-0	1.45	11	0	0	0	2	18.2	14	8	3	1	0	8	29	7	0	
Encarnacion, Stanley	4-1	3.89	18	0	0	0	2	37.0	38	21	16	- 1	- 1	17	38	4	1	
Geraldo, Dencer	0-1	11.88	7	0	0	0	0	8.1	8	11	11	1	3	10	12	7	0	
Gonzalez, Arielbi	3-2	2.08	11	10	0	0	0	43.1	36	14	10	0	2	18	38	9	2	
Guzman, Delson	0-1	9.64	2	2	0	0	0	4.2	7	6	5	0	1	3	5	2	0	
Mendoza, Raul	2-2	2.84	11	0	0	0	2	19.0	13	7	6	2	2	7	22	3	0	
Morelo, Fray	0-2	4.00	7	2	0	0	1	18.0	15	9	8	0	- 1	11	22	2	0	
Perez, Anthony	1-2	6.85	13	7	0	0	0	22.1	14	18	17	0	7	25	25	9	0	
Reyes, Rosmel	3-0	5.50	11	0	0	0	0	18.0	14	12	11	1	4	18	27	5	0	
Rivero, Jesus	1-1	2.49	8	6	0	0	0	25.1	14	7	7	2	2	19	32	5	0	
Sanchez, Dikember	3-3	4.54	15	4	0	0	1	39.2	34	26	20	0	- 1	29	35	15	1	
Segura, Miguel	1-0	1.50	6	4	0	0	0	18.0	6	3	3	0	1	7	25	1	0	
Vasquez, Hamlet	0-2	7.15	10	0	0	0	.0	11.1	13	10	9	0	6	8	17	3	0	
TOTALS	31-28	3.50	59	59	0	8	12	447.1	344	219	174	9	44	269	525	103	7	



#### **DSL Brewers 2 (Rookie)**



2021 in Review: The DSL Brewers2 finished the 2021 season 29-30, good for fifth in the DSL Northeast Division, 10.0 games behind DSL Colorado. Eduarh Colina led the team with 29 RBI, while Jackson Chourio paced the team in total bases, notching 71, including seven doubles, a triple and five home runs. On the mound, Jared Albir made team-leading 12 starts and Domingo Mejia had a team-high 67 strikeouts, going 4-2 with a 1.98 ERA in 11 games started.

## DOMINICAN REPUBLIC ACADEMY

Macoris Dominican Republic www.brewers.com

#### Dominican Summer League

Carretera San Pedro - Ramon Santana #24 Seccion Monte Cristi, San Pedro de Hitting Coach: Jesús Hernández (4th) Asst. Admin. Coor/Video: Juan De Leon Hitting Coach: Luis De Los Santos (13th) \$8&C Specialist: Luis Fermin Coach: José Peña (13th) Latin Am. S&C Liason: Luis Rios-Reyes

TE	DATTINI	$\sim$
$I \vdash \Delta I \setminus I$	BATTIN	( -:
		v

Player	AVG	G	AB	R	Н	2B	3B	HR	RBI	BB	SO	SB	CŞ	OBP		SAC	SF	E
Areinamo, Jadher	.276	44	152	32	42	/	2	0	10	17	22	5	4	.366	.349	0	1	/
Bautista, Angel	.207	24	58	7	12	1	0	0	2	5	14	1	0	.266	.224	0	1	2
Chourio, Jackson	.296	45	159	31	47	7	1	5	25	23	28	8	3	.386	.447	0	4	2
Colina, Éduarh	.278	50	162	28	45	8	0	3	29	16	38	2	1	.358	.383	0	5	1
Curbata, Issac	.174	10	23	0	4	1	0	0	2	1	10	0	0	.240	.217	0	0	2
Feliz, Emmanuel	.154	16	39	7	6	1	0	0	2	7	14	2	2	.283	.179	0	0	2
Garcia, Duncan	.224	39	125	25	28	5	0	3	12	18	44	15	5	.336	.336	0	0	2
Garcia, Mauro	.273	8	22	3	6	0	0	0	2	2	3	0	0	.333	.273	0	0	0
Herrera, Yesbel	.232	30	82	14	19	5	0	2	11	6	27	4	1	.308	.366	0	0	2
Leon, Henry	.160	10	25	2	4	0	0	0	3	4	7	0	0	.290	.160	0	1	1
Lora, Darlin	.222	20	54	7	12	3	0	1	9	4	13	2	0	.283	.333	0	1	6
Ollarve, Jason	.667	1	3	1	2	0	0	0	1	0	1	1	0	.750	.667	0	0	0
Oropeza, Brayan	.216	12	37	5	8	0	0	0	5	4	12	1	0	.310	.216	0	0	2
Perez, Alexander	.214	44	140	23	30	7	0	1	20	21	36	7	0	.323	.286	0	3	9
Perez, Yeison	.244	43	156	15	38	9	1	1	27	9	41	1	0	.293	.333	0	0	4
Reyes, Erick	.082	27	73	6	6	2	0	0	4	10	31	1	2	.193	.110	0	0	6
Rojas, Richard	.132	26	76	5	10	0	0	0	5	12	24	1	2	.267	.132	0	0	9
Serrano, Ney	.255	43	149	26	38	11	0	1	17	19	39	11	6	.358	.349	0	0	9
Valderrama, Felipe	.255	34	106	16	27	5	0	0	13	12	31	1	0	.368	.302	0	0 7	6
Watter, Luis	.211	34	95	16	20	2	1	1	9	16	28	12	2	.342	.284	0	0	5
Winterdaal, Egduard	.000	3	7	0	0	0	0	0	1	0	4	0	0	.000	.000	0	1	0
TOTALS	.232	59	1743	269	404	74	5	18	209	206	467	75	28	.327	.311	0	17 8	8

TEAM PITCHING																	
Pitcher	W-L	ERA	G	GS	CG	SHO	SV	IP	H	R	ER	HR	HB	BB	SO	WP	BK
Albir, Jared	0-3	4.50	12	12	0	0	0	46.0	42	30	23	1	8	34	32	9	0
Alcantara, Erovis	0-0	0.00	1	0	0	0	0	0.1	0	2	0	0	0	2	1	0	0
Baez, Gregory	2-1	5.13	17	0	0	0	1	26.1	23	20	15	1	3	19	23	14	1
Bautista, Angel	0-0	0.00	2	0	0	0	0	2.0	0	0	0	0	0	1	1	0	0
Calzadilla, Gerson	2-3	2.80	13	8	0	0	1	45.0	41	21	14	1	2	15	35	10	0
Camacho, Rafael	4-4	2.20	16	3	0	0	1	45.0	36	16	11	1	0	11	42	6	0
Castillo, Jairo	0-0	11.57	3	0	0	0	0	2.1	0	4	3	0	1	8	3	4	1
Castillo, Junior	1-3	3.05	13	7	0	0	0	41.1	28	17	14	1	1	21	36	10	1
Ciprian, Braudin	1-2	5.11	9	0	0	0	0	12.1	8	12	7	0	7	11	13	5	0
Cruz, Jonathan	3-2	6.20	17	0	0	0	3	24.2	16	20	17	1	5	26	35	11	2
Feliz, Enmanuel	0-0	9.00	1	0	0	0	0	1.0	2	2	1	0	0	0	0	0	0
Garrido, Henry	0-1	9.82	5	5	0	0	0	11.0	11	15	12	0	1	14	7	5	2
Herrera, Yesbel	0-1	27.00	1	0	0	0	0	0.2	0	3	2	0	1	3	0	1	0
Jimenez, Edwin	1-1	1.72	5	.4	0	0	0	15.2	10	.5	3	0	1	.7	21	2	0
Mejia, Domingo	4-2	1.98	11	11	0	0	0	50.0	38	15	11	0	3	13	67	9	0
Mota, Henrison	6-1	3.20	17	0	0	0	2	25.1	14	12	9	2	5	16	34	0	2
Ozuna, Erik	1-1	30.00	10	0	0	0	0	6.0	_7	20	20	3	6	23	.3	7	1
Perdomo, Michael	1-3	3.00	18	0	0	0	1	36.0	28	19	12	2	3	8	47	2	2
Rivero, Jesus	0-0	0.00	.2	0	0	0	0	3.0	.1	_1	.0	0	0	_2	_6	.5	0
Rodriguez, Waldin	1-2	7.58	15	0	0	0	1	19.0	19	21	16	3	2	20	25	10	0
Vallecillo, Alexander	2-0	1.80	9	9	0	0	0	40.0	25	9	8	3	3	13	36	5	U
TOTALS	29-30	3.93	59	59	0	8	10	453.0	349	264	198	19	52	267	466	117	29 19

#### JOEY WIEMER • 2021 ROBIN YOUNT PERFORMANCE AWARD WINNER • PLAYER OF THE YEAR



Position: Outfielder Born: 2/11/99 in Sylvania, OH

Resides: Temperance, MI HT: 6-4 WT: 220 Bats: Right Throws: Right

How Acquired: Selected in the fourth round of the 2020 First-Year Player Draft out of the

University of Cincinnati

Joey Wiemer hit .295 with 27 HR and 77 RBI over 109 games between Class-A Carolina and Class-A Wisconsin in 2021. The 22-year-old led the Brewers farm system in home runs (27) and total bases (220), ranked second in hits (117) and runs (86), third in RBI (77) and extra-base hits (47) and tied for third in stolen bases (30).

Selected in the fourth round of the 2020 First-Year Player Draft, Wiemer began his first professional season with Carolina. After hitting .276 with 13 HR and 44 RBI in 75 games with the Mudcats, he was promoted to Wisconsin on Aug. 9. Wiemer played 34 games with the Timber Rattlers, batting .336 with 14 HR and 33 RBI.

He was one of Milwaukee's two Minor League Players of the Month for July, posting a 14-game hitting streak from July 13-28.

#### ETHAN SMALL • 2021 ROBIN YOUNT PERFORMANCE AWARD WINNER • PITCHER OF THE YEAR



Position: Left-Handed Pitcher Born: 2/14/97 in Jackson. TN

Resides: Spring Hill, TN HT: 6-2 WT: 201 Bats: Left Throws: Left

How Acquired: Selected in the first round (28th overall) of the 2019 First-Year Player Draft

out of Mississippi State University

Ethan Small, drafted in the first round of the 2019 First-Year Player Draft, split the 2021 season between Double-A Biloxi and Triple-A Nashville, going 4-2 with a 1.98 ERA (77.1ip, 17er) and 92 strikeouts over 18 starts.

The 24-year-old went 2-2 with a 1.96 ERA (41.1ip, 9er) with 67 strikeouts in eight starts for the Shuckers before his promotion to Nashville on June 22. He made three starts for the Sounds before going on the injured list July 15. He made one rehab start with ACL Brewers Gold on Aug. 24 before rejoining Nashville on Aug. 28. He went 2-0 with a 2.06 ERA (35ip, 8er) with 24 strikeouts over nine starts with the Sounds.

Small was named one of Milwaukee's two Minor League Pitchers of the Month for June after allowing just one earned run over 24.1 innings for a 0.37 ERA in four starts with Biloxi before posting a 2.08 ERA (8.2ip, 2er) in two starts at the Triple-A level in June.

#### ROBIN YOUNT PERFROMANCE AWARD WINNERS

2021 2019 2018 2017 2016 2015 2014 2013 2012 2011	Player Joey Wiemer Trent Grisham Corey Ray Lewis Brinson Isan Diaz Orlando Arcia Clint Coulter Jason Rogers Hunter Morris Taylor Green Erik Komatsu	Pitcher Ethan Small Aaron Ashby Zack Brown Corbin Burnes Brandon Woodruff Jorge López Jimmy Nelson Johnny Hellweg Hiram Burgos Mike Fiers Jake Odorizzi	Year 2009 2008 2007 2006 2005 2004 2003* 2002 2001 2000 1999	Player Logan Schafer Alcides Escobar/Mat Gamel Taylor Green Ryan Braun Nelson Cruz Vinny Rottino Prince Fielder Brad Nelson Bill Hall Been Sheets Kevin Barker	Pitcher Amaury Rivas Jeremy Jeffress Manny Parra Yovani Gallardo Tim Dillard Ben Hendrickson Luis Martinez Ben Hendrickson Nick Neugebauer Ben Sheets Allen Levrault
2010	Erik Komatsu	Jake Odorizzi		the Pohin Yount Performance Award beginning	

#### Brewers' Monthly Award Winners

Distance of the March

Pitcher of the	MONTH
May	RHP Bowden Francis and RHP Taylor Floyd
June	LHP Ethan Small and RHP Abner Uribe
July	LHP Brandon Knarr and RHP Victor Castaneda
	RHP Evan Reifert and Brailin Rodriguez
•	•

Player of th	e Month
May	OF Korry Howell and OF Joe Gray Jr.
June	INF/OF Weston Wilson and C/INF Zavier Warren
July	OF Joey Wiemer and C/INF Thomas Dillard
Διιάμετ	



# 2021 INDIVIDUAL LEAGUE AWARDS

PLAYER AND PITCHER OF THE MONTH AWARDS

High-A Central Player of the Month (May)	OF Korry Howell
High-A Central Pitcher of the Month (June)	•
Low-A East Player of the Month (June)	
Double-A South Player of the Month (September)	OF Mitch Longo
High-A Central Player of the Month (September)	OF Joey Wiemer
Low-A Fast Player of the Month (September)	INF Alex Binelas

#### PITCHER OF THE WEEK AWARDS

Low-A East Pitcher of the Week (May 10-16)	RHP Justin Bullock
High-A Central Pitcher of the Week (May 24-30)	
Triple-A East Pitcher of the Week (May 31-June 6)	
Double-A South Pitcher of the Week (May 31-June 6)	LHP Ethan Small
Low-A East Pitcher of the Week (July 12-18)	LHP Brendan Murphy
Dominican Complex League Pitcher of the Week (July 19-25)	RHP Miguel Segura
Double-A South Pitcher of the Week (August 16-22)	RHP Jesús Castillo
Low-A East Pitcher of the Week (August 16-22)	RHP Zach Mort
Dominican Complex League Pitcher of the Week (August 23-29)	RHP Domingo Mejia
Arizona Complex League Pitcher of the Week (August 30-September 5)	RHP Alexander Cornielle

#### PLAYER OF THE WEEK AWARDS

I EALER OF THE WEEK AWARDS	
Triple-A East Player of the Week (May 24-30)	OF Tyrone Taylor
Low-A East Player of the Week (May 24-30)	OF Joe Gray Jr.
Low-A East Player of the Week (May 31-June 6)	OF Joe Gray Jr.
Low-A East Player of the Week (June 7-13)	INF Felix Valerio
Double-A South Player of the Week (June 14-20)	INF Luis Castro
High-A Central Player of the Week (June 28-July 4)	OF Garrett Mitchell
Arizona Complex League Player of the Week (July 5-11)	C Jesús Chirinos
Double-A South Player of the Week (July 19-25)	INF Chad Spanberger
Arizona Complex League Player of the Week (July 19-25)	OF Erys Bautista
Low-A East Player of the Week (August 2-8)	OF Joey Wiemer
Arizona Complex League Player of the Week (August 2-8)	OF Hedbert Pérez
Low-A East Player of the Week (August 9-15)	INF Felix Valerio
Low-A East Player of the Week (September 6-12)	INF Alex Binelas
Double-A South Player of the Week (September 13-19)	OF Mitch Longo

#### POST SEASON ALL-STAR SELECTIONS

RHP Luke Barker	Triple-A East (Nashville)
OF Joey Wiemer	Low-A East (Carolina)
DH Felix Valerio	Low-A East (Carolina)





Mitch Longo (left) was named the Double-A South Player of the Month for September, while INF/OF Korry Howell was named the High-A Central Player of the Month for May when he was with the Wisconsin Timber Rattlers.



## Hitting

			·	
	Games	At Bats	Batting Average	
Nashville (AAA)	Zach Green10	Zach Green 327	Jamie Westbrook	
Biloxi (AA)	Cam Devanney87	Alexander Palma320	Mitch Longo	
Wisconsin (A+)	Carlos Rodríguez94	Carlos Rodríguez 345	LG Castillo	280
Carolina (A)	Noah Campbell100	Noah Campbell341	Felix Valerio	314
ACL Brewers Blue (R)	Jheremy Vargas44	Luis Medina149	Jheremy Vargas	230
ACL Brewers Gold (R)	Jesús Chirinos42	Jesús Chirinos131	Jesús Chirinos	
DSL Brewers 1 (R)	Miguel Briceno52	Miguel Briceno 177	José González	
DSL Brewers 2 (R)	Eduarh Colina50	Eduarh Colina162	Jackson Chourio	
Organization	Brice Turang117	Brice Turang431	Cuckour Cricurio	200
	Runs	Hits	Doubles	
Nashville (AAA)	Tim Lopes52	Dustin Peterson79	Zach Green	18
Biloxi (AA)	Mitch Longo 47	Mitch Longo81	Three tied	
Wisconsin (A+)	Korry Howell65	Carlos Rodríguez 92	C. Rodríguez/J. Ward	
Carolina (A)	N. Campbell/F. Valerio71	Felix Valerio97	Felix Valerio	
ACL Brewers Blue (R)		Luis Medina34	José Caballero	
	Jheremy Vargas22			
ACL Brewers Gold (R)	Jesús Chirinos26	Hedbert Pérez40	Hedbert Pérez	
DSL Brewers 1 (R)	Miguel Briceno31	Miguel Briceno42	Three tied	
DSL Brewers 2 (R)	Jadher Areinamo32	Jackson Chourio47	Ney Serrano	
Organization	Felix Valerio90	Felix Valerio124	Felix Valerio	37
	Triples	Home Runs	RBI	
Nashville (AAA)	Tim Lopes4	Weston Wilson 16	Zach Green	
Biloxi (AA)	D. Hamilton/M. Longo4	Alexander Palma13	Alexander Palma	55
Wisconsin (A+)	David Hamilton7	Thomas Dillard 16	Thomas Dillard	67
Carolina (A)	Joe Gray Jr7	Joey Wiemer 13	Felix Valerio	63
ACL Brewers Blue (R)	L. Medina/J. Vargas3	E. Bautista/A. Cipion 4	Erys Bautista	
ACL Brewers Gold (R)	Alberis Ferrer4	E. Fernandez/H. Pérez 6	J. Chirinos/E. García	
DSL Brewers 1 (R)	Diego Larez5	Diego Larez3	José González	
DSL Brewers 2 (R)	Jadher Areinamo2	Jackson Chourio5	Eduarh Colina	
Organization	David Hamilton11		Joe Gray Jr	
Organization	David Hamilton	Joey Wiemer27	Jue Gray Ji	90
Pitching				
9	WINS	LOSSES	ERA	
Nashville (AAA)	Luke Barker7	Alec Bettinger7	Josh Lindblom	3 10
Biloxi (AA)	Four tied5	Jesús Castillo9	Noah Zavolas	
Wisconsin (A+)	H. Chirino/B. Schanuel6	V. Castañeda/J. Jarvis 7	Victor Castañeda	
Carolina (A)	Brandon Knarr7	Michele Vassalotti 8	Brandon Knarr	
		Samuel Dario5		
		Samuel Dano	Alexander Cornielle	
ACL Brewers Blue (R)	Alexander Cornielle4		Farmer In Otal 1	
ACL Brewers Gold (R)	Fernando Olguin4	A. García/I. Puello4	Fernando Olguin	2.87
ACL Brewers Gold (R) DSL Brewers 1 (R)	Fernando Olguin4 Stanley Encarnacion4	A. García/I. Puello 4 Four tied	Stiven Cruz	2.87 1.37
ACL Brewers Gold (R)	Fernando Olguin4	A. García/I. Puello4		2.87 1.37
ACL Brewers Gold (R) DSL Brewers 1 (R)	Fernando Olguin4 Stanley Encarnacion4	A. García/I. Puello 4 Four tied	Stiven Cruz	2.87 1.37
ACL Brewers Gold (R) DSL Brewers 1 (R) DSL Brewers 2 (R) Organization	Fernando Olguin	A. García/l. Puello	Stiven CruzAlexander Vallecillo	2.87 1.37 1.80
ACL Brewers Gold (R) DSL Brewers 1 (R) DSL Brewers 2 (R)	Fernando Olguin	A. García/l. Puello       4         Four tied       3         Rafael Camacho       4         Jesús Castillo       9	Stiven CruzAlexander Vallecillo	2.87 1.37 1.80
ACL Brewers Gold (R) DSL Brewers 1 (R) DSL Brewers 2 (R) Organization  Nashville (AAA)	Fernando Olguin	A. García/l. Puello	Stiven CruzAlexander Vallecillo	2.87 1.37 1.80
ACL Brewers Gold (R) DSL Brewers 1 (R) DSL Brewers 2 (R) Organization  Nashville (AAA) Biloxi (AA)	Fernando Olguin4 Stanley Encarnacion4 Henrison Mota	A. García/I. Puello       4         Four tied       3         Rafael Camacho       4         Jesús Castillo       9         Games Started       Josh Lindblom       20         Noah Zavolas       22	Stiven Cruz Alexander Vallecillo  Saves Luke Barker Matt Hardy	2.87 1.37 1.80
ACL Brewers Gold (R) DSL Brewers 1 (R) DSL Brewers 2 (R) Organization  Nashville (AAA) Biloxi (AA) Wisconsin (A+)	Fernando Olguin	A. García/I. Puello	Stiven Cruz Alexander Vallecillo Saves Luke Barker Matt Hardy Taylor Floyd	2.87 1.37 1.80
ACL Brewers Gold (R) DSL Brewers 1 (R) DSL Brewers 2 (R) Organization  Nashville (AAA) Biloxi (AA) Wisconsin (A+) Carolina (A)	Fernando Olguin	A. Garcia/I. Puello	Stiven Cruz	1.37 1.80 13 6 6
ACL Brewers Gold (R) DSL Brewers 1 (R) DSL Brewers 2 (R) DSL Brewers 2 (R) Organization  Nashville (AAA) Biloxi (AA) Wisconsin (A+) Carolina (A) ACL Brewers Blue (R)	Fernando Olguin         4           Stanley Encarnacion         4           Henrison Mota         6           J. Bullock/B. Knarr         8           Games         Luke Barker         53           Braden Webb         41           Nash Walters         43           Miguel Guerrero         31           Karlos Morales         18	A. Garcia/I. Puello	Stiven Cruz Alexander Vallecillo  Saves Luke Barker Matt Hardy Taylor Floyd Cam Robinson Junior Montero	2.87 1.37 1.80 13 6 6 8
ACL Brewers Gold (R) DSL Brewers 1 (R) DSL Brewers 2 (R) Organization  Nashville (AAA) Biloxi (AA) Wisconsin (A+) Carolina (A) ACL Brewers Blue (R) ACL Brewers Gold (R)	Fernando Olguin	A. García/I. Puello	Stiven Cruz Alexander Vallecillo  Saves Luke Barker Matt Hardy Taylor Floyd Cam Robinson Junior Montero Pablo Garabitos	2.87 1.37 1.80 13 6 6 8 12
ACL Brewers Gold (R) DSL Brewers 1 (R) DSL Brewers 2 (R) DSL Brewers 2 (R) Organization  Nashville (AAA) Biloxi (AA) Wisconsin (A+) Carolina (A) ACL Brewers Blue (R) ACL Brewers Gold (R) DSL Brewers 1 (R)	Fernando Olguin	A. Garcia/I. Puello	Stiven Cruz Alexander Vallecillo  Saves Luke Barker Matt Hardy Taylor Floyd Cam Robinson Junior Montero Pablo Garabitos Nelson Cuevas	2.871.371.80136812334
ACL Brewers Gold (R) DSL Brewers 1 (R) DSL Brewers 2 (R) DSL Brewers 2 (R) Organization  Nashville (AAA) Biloxi (AA) Wisconsin (A+) Carolina (A) ACL Brewers Blue (R) ACL Brewers Gold (R) DSL Brewers 1 (R) DSL Brewers 2 (R)	Fernando Olguin	A. Garcia/I. Puello	Stiven Cruz — Alexander Vallecillo	2.871.371.801368
ACL Brewers Gold (R) DSL Brewers 1 (R) DSL Brewers 2 (R) DSL Brewers 2 (R) Organization  Nashville (AAA) Biloxi (AA) Wisconsin (A+) Carolina (A) ACL Brewers Blue (R) ACL Brewers Gold (R) DSL Brewers 1 (R)	Fernando Olguin	A. Garcia/I. Puello	Stiven Cruz Alexander Vallecillo  Saves Luke Barker Matt Hardy Taylor Floyd Cam Robinson Junior Montero Pablo Garabitos Nelson Cuevas	2.871.371.801368
ACL Brewers Gold (R) DSL Brewers 1 (R) DSL Brewers 2 (R) Organization  Nashville (AAA) Biloxi (AA) Wisconsin (A+) Carolina (A) ACL Brewers Blue (R) ACL Brewers Gold (R) DSL Brewers 1 (R) DSL Brewers 2 (R) Organization	Fernando Olguin	A. Garcia/I. Puello	Stiven Cruz Talexander Vallecillo	2.87 1.37 1.80 13 66 68 3 3 3 3
ACL Brewers Gold (R) DSL Brewers 1 (R) DSL Brewers 2 (R) DSL Brewers 2 (R) Organization  Nashville (AAA) Biloxi (AA) Wisconsin (A+) Carolina (A) ACL Brewers Blue (R) ACL Brewers Gold (R) DSL Brewers 1 (R) DSL Brewers 2 (R) Organization  Nashville (AAA)	Fernando Olguin	A. Garcia/I. Puello	Stiven Cruz Alexander Vallecillo  Saves Luke Barker Matt Hardy Taylor Floyd Cam Robinson Junior Montero. Pablo Garabitos Nelson Cuevas Jonathan Cruz L. Barker/C. Robinson  Strikeouts Josh Lindblom	2.871.371.801.801.80
ACL Brewers Gold (R) DSL Brewers 1 (R) DSL Brewers 2 (R) DSL Brewers 2 (R) Organization  Nashville (AAA) Biloxi (AA) Wisconsin (A+) Carolina (A) ACL Brewers Blue (R) ACL Brewers Gold (R) DSL Brewers 1 (R) DSL Brewers 2 (R) Organization  Nashville (AAA) Biloxi (AA)	Fernando Olguin	A. Garcia/I. Puello	Stiven Cruz Alexander Vallecillo  Saves Luke Barker Matt Hardy Taylor Floyd Cam Robinson Junior Montero Pablo Garabitos Nelson Cuevas Jonathan Cruz L. Barker/C. Robinson Strikeuts Josh Lindblom Noah Zavolas	2.871.371.801368
ACL Brewers Gold (R) DSL Brewers 1 (R) DSL Brewers 2 (R) DSL Brewers 2 (R) Organization  Nashville (AAA) Biloxi (AA) Wisconsin (A+) Carolina (A) ACL Brewers Blue (R) ACL Brewers Gold (R) DSL Brewers 1 (R) DSL Brewers 2 (R) Organization  Nashville (AAA)	Fernando Olguin         4           Stanley Encarnacion         4           Henrison Mota         6           J. Bullock/B. Knarr         8           Games         Luke Barker         53           Luke Barker         43         44           Nash Walters         43         43           Miguel Guerrero         31         52           Karlos Morales         18         18           Fraudy Maldonado         16         N. Cuevas/S. Encarnacion         18           Michael Perdomo         18         Luke Barker         53           Innings Pitched         Josh Lindblom         104.2           Noah Zavolas         120.2         Yotor Castañeda         97.0	A. Garcia/I. Puello	Stiven Cruz T. Alexander Vallecillo  Saves Luke Barker. Matt Hardy Taylor Floyd Cam Robinson Junior Montero. Pablo Garabitos Nelson Cuevas. Jonathan Cruz. L. Barker/C. Robinson.  Strikeouts Josh Lindblom Noah Zavolas. Victor Castañeda	2.871.371.8013
ACL Brewers Gold (R) DSL Brewers 1 (R) DSL Brewers 2 (R) DSL Brewers 2 (R) Organization  Nashville (AAA) Biloxi (AA) Wisconsin (A+) Carolina (A) ACL Brewers Blue (R) ACL Brewers Gold (R) DSL Brewers 1 (R) DSL Brewers 2 (R) Organization  Nashville (AAA) Biloxi (AA)	Fernando Olguin	A. Garcia/I. Puello	Stiven Cruz Alexander Vallecillo  Saves Luke Barker Matt Hardy Taylor Floyd Cam Robinson Junior Montero Pablo Garabitos Nelson Cuevas Jonathan Cruz L. Barker/C. Robinson  Strikeouts Josh Lindblom Noah Zavolas Victor Castañeda Brandon Knarr	2.8713718013
ACL Brewers Gold (R) DSL Brewers 1 (R) DSL Brewers 2 (R) Organization  Nashville (AAA) Biloxi (AA) Wisconsin (A+) Carolina (A) ACL Brewers Blue (R) ACL Brewers Gold (R) DSL Brewers 1 (R) DSL Brewers 2 (R) Organization  Nashville (AAA) Biloxi (AA) Wisconsin (A+)	Fernando Olguin	A. Garcia/I. Puello	Stiven Cruz Alexander Vallecillo  Saves Luke Barker Matt Hardy Taylor Floyd Cam Robinson Junior Montero Pablo Garabitos Nelson Cuevas Jonathan Cruz L Barker/C. Robinson  Strikeouts Josh Lindblom Noah Zavolas Victor Castañeda Brandon Knarr Rafael García	2.871.371.8013
ACL Brewers Gold (R) DSL Brewers 1 (R) DSL Brewers 2 (R) DSL Brewers 2 (R) Organization  Nashville (AAA) Biloxi (AA) Wisconsin (A+) Carolina (A) ACL Brewers Blue (R) ACL Brewers Gold (R) DSL Brewers 1 (R) DSL Brewers 2 (R) Organization  Nashville (AAA) Biloxi (AA) Wisconsin (A+) Carolina (A)	Fernando Olguin	A. Garcia/I. Puello	Stiven Cruz Alexander Vallecillo  Saves Luke Barker Matt Hardy Taylor Floyd Cam Robinson Junior Montero Pablo Garabitos Nelson Cuevas Jonathan Cruz L. Barker/C. Robinson  Strikeouts Josh Lindblom Noah Zavolas Victor Castañeda Brandon Knarr	2.871.371.8013
ACL Brewers Gold (R) DSL Brewers 1 (R) DSL Brewers 2 (R) Organization  Nashville (AAA) Biloxi (AA) Wisconsin (A+) Carolina (A) ACL Brewers Blue (R) ACL Brewers Gold (R) DSL Brewers 1 (R) DSL Brewers 1 (R) DSL Brewers 2 (R) Organization  Nashville (AAA) Biloxi (AA) Wisconsin (A+) Carolina (A) ACL Brewers Blue (R) ACL Brewers Gold (R)	Fernando Olguin	A. Garcia/I. Puello	Stiven Cruz Alexander Vallecillo	
ACL Brewers Gold (R) DSL Brewers 1 (R) DSL Brewers 2 (R) Organization  Nashville (AAA) Biloxi (AA) Wisconsin (A+) Carolina (A) ACL Brewers Blue (R) ACL Brewers Gold (R) DSL Brewers 1 (R) DSL Brewers 2 (R) Organization  Nashville (AAA) Biloxi (AA) Wisconsin (A+) Carolina (A) ACL Brewers Blue (R) ACL Brewers Blue (R) ACL Brewers Blue (R) ACL Brewers Gold (R) DSL Brewers 1 (R)	Fernando Olguin	A. Garcia/I. Puello	Stiven Cruz Alexander Vallecillo  Saves Luke Barker Matt Hardy Taylor Floyd Cam Robinson Junior Montero Pablo Garabitos Nelson Cuevas Jonathan Cruz L Barker/C. Robinson  Strikeouts Josh Lindblom Noah Zavolas Victor Castañeda Brandon Knarr Rafael García Yerlin Rodríguez Stiven Cruz	
ACL Brewers Gold (R) DSL Brewers 1 (R) DSL Brewers 2 (R) Organization  Nashville (AAA) Biloxi (AA) Wisconsin (A+) Carolina (A) ACL Brewers Blue (R) ACL Brewers Gold (R) DSL Brewers 1 (R) DSL Brewers 1 (R) DSL Brewers 2 (R) Organization  Nashville (AAA) Biloxi (AA) Wisconsin (A+) Carolina (A) ACL Brewers Blue (R) ACL Brewers Gold (R)	Fernando Olguin	A. Garcia/I. Puello	Stiven Cruz Alexander Vallecillo	



**Shuckers History** 

Total Selections: 21 (14 college, 7 high school) Pitchers: 9 (4 LH, 5 RH), C: 2, 1B: 0, 2B: 2, 3B: 1, SS: 2, OF: 4, TWP: 1

Rd.	Overall	Name	Pos.	B-T	HT	WT	Bom	School	Signed
1	15	Sal Frelick	OF	L/R	5'9"	175	4/19/00	Boston College (MA)	7/20
CB	33	Tyler Black	2B	L/R	6'2"	190	7/26/00	Wright State University (OH)	7/20
2	51	Russell Smith	LHP	L/L	6'9"	235	9/10/98	Texas Christian University (TX)	7/23
3	86	Alex Binelas	3B	L/R	6'3"	225	5/26/00	University of Louisville (KY)	7/20
4	116	Logan Henderson		R/R	5'11"	194	3/2/02	McLennan CC (TX)	7/25
5	147	Ethan Murray	SS	R/R	6'0"	200	5/13/00	Duke University (NC)	7/22
6	177	Carlos Rodríguez	RHP	R/R	6'0"	180	11/27/01	Florida SouthWestern State (FL)	7/25
7	207	Tristan Peters	OF	L/R	6'0"	180	2/29/00	Southern Illinois University (IL)	7/26
1									
8	237	Zack Raabe	2B	R/R	5'10"	180	8/18/99	University of Minnesota (MN)	7/25
9	267	Brannon Jordan	RHP	R/R	6'2"	190	7/20/98	University of South Carolina (SC)	7/23
10	297	Wes Clarke	С	R/R	6'2"	236	1/0/13/99	University of South Carolina (SC)	7/22
11	327	Roc Riggio	OF	L/R	5'9"	178	6/11/02	Thousand Oaks High School (CA)	
12	357	Caden Vire	LHP	L/L	6'6"	170	9/9/03	Skyview High School (WA)	8/1
13	387	Quinton Low	TWP	L/R	6'6"	215	9/5/02	Chatfield High School (CO)	8/1
14	417	Jace Avina	OF	R/R	6'2"	180	6/6/03	Spanish Springs High School (NV)	7/30
15	447	Hunter Hollan	LHP	L/L	6'5"	195	3/5/02	San Jacinto North College (TX)	1700
16	477	Kaylan Nicasia	SS	S/R	6'2"	176	4/10/02	Champagnat Catholic School (FL)	7/23
									1123
17	507	Will Rogers	С	R/R	6'1"	215	2/19/03	Mounds View High School (MN)	
18	537	Ryne Moore	RHP	R/R	6'4"	210	11/27/98	Old Dominion University (VA)	7/23
19	567	Carter Holton	LHP	L/L	5'11"	195	9/4/02	Benedictine Military School (GA)	
20	597	Samuel Mendez	RHP	R/R	6'7"	185	2/26/93	Cisco Junior College (TX)	
								3 ( )	

#### Brewers Minor League Single-Season Records

		BATTING			PITCHING		
Category	Record	Player/Team	Year	Category	Record	Player/Team	Year
Batting Average	.395	LaVell Freeman - El Paso	1987	Wins	22	Mark Bomback - Vancouver	1979
Hits	208	LaVell Freeman - El Paso	1987	ERA (Starter)	1.30	Bill Wegman - Stockton	1983
Doubles	47	Darrell Nicholas - El Paso	1997	Innings Pitched	246.0	Mark Bomback - Vancouver	1979
Triples	19	David Green - Holyoke	1979	Games	62	Michael Ignasiak - Denver	1992
Home Runs	51	Gorman Thomas - Sacramento	1974			Jamie Cangemi - Stockton	1990
Runs	121	John Jaha - El Paso	1991	Complete Games	16	Mark Bomback - Vancouver	1979
RBI	134	John Jaha - El Paso	1991	Shutouts	5	Mark Bomback - Vancouver	1979
Stolen Bases	92	Mike Felder - Stockton	1982	Strikeouts	188	Yovani Gallardo -	2006
						Brevard County/Huntsville	
				Saves	38	Sean Maloney - El Paso	1996

#### MLB PIPELINE TOP 30

<ol> <li>Sal Frelick, OF</li> </ol>	<ol><li>Felix Valerio, INF</li></ol>	<ol><li>Carlos Rodriguez, OF</li></ol>
2. Joey Wiemer, OF	12. Eduardo Garcia, SS	22. Alec Bettinger, RHP
3. Garrett Mitchell, OF	13. Joe Gray Jr., OF	23. Taylor Floyd, RHP
4. Brice Turang, INF	14. Antoine Kelly, LHP	24. Dylan File, RHP
5. Jeferson Quero, C	15. Hendry Mendez, OF	25. Victor Castaneda, RHP
6. Tyler Black, 2B	16. Russell Smith, LHP	26. Cam Robinson, RHP
7. Ethan Small, LHP	17. Zavier Warren, INF	27. Gabe Holt, INF
8. Hedbert Perez, OF	18. Logan Henderson, RHP	28. Johan Barrios, SS
9. Jackson Chourio, OF	19. Abner Uribe, RHP	29. Jhonny Severino, SS
10. Freddy Zamora, SS	20. Mario Feliciano, C	30. Jheremy Vargas



# 2021 In Review



## 2021 FINAL STATISTICS

Cody Beckman   L   0   3   6.36   30   2   0   0   10   3   0   0   46.2   50   36   33   6   4   30   53   272   7   7   1																										
Schemys Cabrers   R	layer	Bats	AVG	ì	G A	λB	R	Н	TB	2E	3 E	3 HR	RE	BI B	ΒΙ	BB	SO	SB	CS	OB	BP S	SLG	OP	S	PA	HBP
Heyden Cantrelle   S	yan Aguilar,	L	.146	3	74 2	13	41	31	53	4	0	6	21	1 3	7	0	90	9	1	.28	36	249	.53	5	258	5
Dariel Castlot	ohnnys Cabrera	R	.000	)	1	1	0	0	0	0	0	0	0	C	)	0	1	0	0	.00	00 .	.000	.00	0	1	0
Daniel Cassillo   R	layden Cantrelle	S	.143	3	13 3	35	9	5	9	0	2	0	2	5	;	0	12	1	1	.30	)2	.257	.55	9	43	3
Version Cocco		R	.143	3	4	7	0	1	1	0	0	0	0	1		0	3	0	0	.25	50	.143	.39	3	8	0
Version Cocco					63 2	31	30	49	86						4		89			.30	)5	372			262	7
Cam Devanney	eison Coca	S	.211	l	5	19	4	4		3	0	0				0	5	0	0	.25	50	368	.61	8	20	0
Pener   Diaz   R   2.08   58   178   21   37   59   7   0   5   24   15   0   68   2   2   3.307   .331   .638						-									1	-									334	8
Thomas Dillard   S						-	_					_				-									206	11
Light   Ligh						-																			110	1
Typer Finis																									112	0
David Fly   R																									119	0
Gabriel Garcia   R	,	_	_		-		_	_					_			-			_				_		299	6
David Hamilton					-	-										_							_	-	126	2
Payton Henry   R								_	_							-		_								
Gabe Holti L316							_													_					150	0
Korry Howell   R	, ,																	_	_						125	2
Mitch Longo   L   308   75   263   47   81   137   15   4   11   36   23   0   56   18   2   3.70   5.21   891     Jesus Lujano   L   304   17   46   2   14   18   4   0   0   3   2   0   11   0   1   3.33   391   7.724     Trisien Lutz   R   217   64   240   25   52   87   12   1   7   31   20   0   86   2   5   291   363   654     Garrett Mitchell   L   186   35   129   16   24   34   1   0   3   10   18   0   41   5   1   291   264   555     Alexander Palma,   R   250   85   320   33   80   133   14   0   13   55   19   2   61   0   2   289   416   705     Alexander Palma,   R   250   85   320   33   80   133   14   0   13   55   19   2   61   0   2   289   416   705     Alexander Palma,   R   250   85   320   33   80   133   14   0   13   55   19   2   61   0   2   289   416   705     Alexander Palma,   R   250   85   320   33   80   133   14   0   13   55   19   2   61   0   2   289   416   705     Alexander Palma,   R   250   85   320   33   80   133   14   0   13   55   19   2   61   0   0   2   289   384   673     Alexander Palma,   R   250   85   320   33   80   133   14   0   13   55   19   2   61   0   0   2   289   384   673     Alexander Palma,   R   250   85   320   33   80   133   14   0   13   55   19   2   61   0   0   0   0   0   0   0   0   0																-		_							45	10
								_								_			_					•	111	10
Tristen Lulz					-			-	_						-	_				_	-	-			293	4
Garrett Mitchell   L   .186   35   129   16   24   34   1   0   3   10   18   0   41   5   1   .291   .264   .555     Alexander Palma, R   .250   85   320   33   80   133   14   0   13   55   19   2   61   0   2   .289   .416   .705     Alexander Palma, R   .250   85   320   33   80   133   14   0   13   55   19   2   61   0   2   .289   .416   .705     Alexander Palma, R   .250   85   320   33   80   133   14   0   13   55   19   2   61   0   2   .289   .416   .705     Alexander Palma, R   .261   19   69   12   13   15   112   41   31   2   111   2   0   .289   .384   .673     Brice Turang   L   .264   73   288   40   76   111   14   3   5   39   28   1   48   11   7   .329   .385   .714     Jamie Westbrook   R   .261   19   69   12   18   24   1   1   7   7   9   0   12   1   0   .354   .348   .702     Team Total   .230   .114   .3698   .476   .852   .1376   .166   .23   .104   .446   .387   .7   .1098   .84   .36   .312   .372   .684     Player   T   W   L   .274   .368   .376	esus Lujano	L			17 4	16				4	0	0	3			0	11	0	1				.72	4	48	0
Alexander Palma,   R   .250   85   320   33   80   133   14   0   13   55   19   2   61   0   2   .289   .416   .705		R	.217		-	40	_	-	_	12	1	7	31	1 2	0	0	86	2	5			363	.65	4	268	6
Rekai Rios	Sarrett Mitchell	L	.186	3	35 1	29	16	24	34	1	0	3	10	) 1	В	0	41	5	1	.29	91 .	.264	.55	5	148	1
Chad Spanberger   L   204   86   294   38   60   113   15   1   12   41   31   2   111   2   0   289   384   673	lexander Palma,	R	.250	) ;	85 3	20	33	80	133	14	0	13	55	5 1	9	2	61	0	2	.28	39	416	.70	5	347	1
Brice Turang	ekai Rios	R	.105	5	6 '	19	0	2	3	1	0	0	0	2		0	6	1	0	.19	90 .	.158	.34	8	21	0
Player   T   W   L   ERA   G   GS   CG   SHO   GF   HLD   SV   SVO   IP   H   R   ER   HR   HB   BB   SO   AVG   WP   BF   COdy Beckman   L   0   3   6.36   6.30   2   0   0   10   3   0   0   46.2   50   36   33   6   4   30   53   2.72   7   1   1   1   1   1   1   1   1   1	had Spanberger	L	.204		86 2	94	38	60	113	15	1	12	41	1 3	1	2	111	2	0	.28	39	.384	.67	3	332	5
Player   T   W   L   ERA   G   GS   CG   SHO   GF   HLD   SV   SVO   IP   H   R   ER   HR   HB   BB   SO   AVG   WP   EV   EV   SHO   ST   ST   ST   ST   ST   ST   ST   S	rice Turang	L	.264		73 2	88	40	76	111	14	3	5	39	9 2	В	1	48	11	7	.32	29	.385	.71	4	320	1
Player			.261				12									0	12		0			348			82	2
Player										16	6 23	3 104	44			_		84	_						4188	65
Cody Beckman																					-					
Cody Beckman	Plaver	Т	w	L	ERA	G	GS	CG	SHO	GF I	ILD :	sv s	VO	IP	Н	R	ER	HR	НВ	BB	SO	AVG	WP	ВК	GIDP	TBF
Nick Bennett		L	0	3	6.36	30	2	0	0	10	3	0	0 4	46.2	50	36	33	6	4	30	53	.272	7	1	3	222
Zack Brown   R			-	-				0	_	_	0	-	-	_									3	0	4	198
Justin Bullock   R   2   5   6.55   8   8   0   0   0   0   0   0   34.1   41   30   25   8   3   12   30   .293   1   0																_								_	3	93
Series   S			-						_															-	3	155
Luis Contreras   R   0   1   5.19   3   3   0   0   0   0   0   0   8.2   9   7   5   2   1   3   19   .250   0   0   0   3   3   8   0   0   0   0   0   0   0   0   0																									12	401
Jake Cousins			-	-		_	_	_	_	_	-	-	-		_				-					-	0	40
Leo Crawford   L   2   5   4.92   25   9   0   0   4   4   1   1   64.0   60   37   35   10   5   26   66   242   2   1			-			_		_	_	_	-				_						_		-	-	0	38
Bubba Derby         R         1         2         9.72         12         3         0         0         2         1         0         0         2.50         34         27         27         6         6         11         25         .318         0         0           Lucas Erceg         R         2         6         5.29         22         13         0         0         5         1         0         47.2         28         35         28         5         4         35         45         218         8         0           Taylor Floyd         R         1         0         0.00         7         0         0         4         2         2         7.11         4         0         0         0         2         12         2.160         1           Bowden Francis         R         3         1         3.86         4         4         0         0         0         0         0         1         1         2         6         .222         0         0         0         3.2         5         4         4         1         0         0         0         0         0         3.3         3			-				_						-		_	_	_							-	3	281
Lucas Erceg         R         2         6         5.29         22         13         0         0         5         1         0         0         47.2         38         35         28         5         4         35         45         .218         8         0           Taylor Floyd         R         1         0         0.00         7         0         0         4         2         2         7.1         4         0         0         0         2         12         160         1         0           Bowden Francis         R         3         1         3.86         4         4         0         0         0         2.10         18         9         9         5         1         5         26         .222         0         0         0         0         2.2         2         0         0         0         2.2         5         4         4         1         0         2         6         .333         1         0         0         0         0         2.2         1         1         0         2         2         1         0         0         0         3         3         3         5.5 <td></td> <td></td> <td></td> <td></td> <td>_</td> <td>_</td> <td></td> <td></td> <td></td> <td></td> <td></td> <td>•</td> <td></td> <td>0</td> <td></td>					_	_						•													0	
Taylor Floyd         R         1         0         0.00         7         0         0         4         2         2         7.1         4         0         0         0         2         12         .160         1         0           Bowden Francis         R         3         1         3.366         4         4         0         0         0         2.10         18         9         9         5         1         5         26         2222         0         0           Brooks Hall         R         0         0         9.82         2         2         0         0         0         3.2         5         4         4         1         0         2         6         3.33         3         1         0         0         0         0         0         2.2         4         4         1         0         2         2.2         0         0         0         0         3.2         5         4         4         1         0         2         2.2         0         0         0         0         2.2         1         1         1         1         1         1         1         1         1									_						_				_					_		126
Brooks Hall   R   0   0   9.82   2   2   0   0   0   0   0   0   0				_								-	-								_			_	5	213
Brooks Hall	, ,	• •	•	_														_	-					-	1	27
Matt Hardy										_		-	-		_	_	_				_			-	0	87
J.T. Hintzen			-	-									-	-	_				_		_			_	1	17
Robbie Hitt   R				-						_		-						_		_	_			_	1	175
Nathan Kirby   L   0   1   1.93   17   0   0   0   2   4   0   1   18.2   12   8   4   1   2   13   19   .182   1   1				_									_											_	2	237
Carlos Luna         R         1         3         3.07         6         6         0         0         0         0         22.1         27         10         10         4         0         4         26         .241         1         0           Andy Olero         L         5         0         2.10         16         7         0         0         1         2         0         51.1         33         13         12         5         2         8         65         181         1         0           Cam Robinson         R         0         0         0.00         1         0	Robbie Hitt	R	4	1	2.98	36	0	0	0	16	3	1	1 4	42.1	33	18	14	4	5	20		.208	4	0	1	187
Andy Otero         L         5         0         2.10         16         7         0         0         1         2         0         51.1         33         13         12         5         2         8         65         .181         1         0           Cam Robinson         R         0         0         0.00         1         0	Nathan Kirby	L	-	•			0	0	0		•	-		-		-							1		2	82
Cam Robinson         R         0         0         0.00         1         0         0         0         0         1         0	Carlos Luna	R	1	3	3.07	6	6	0	0	0	0	0	0 :	29.1	27	10	10	4	0	4	26	.241	1	0	0	117
Ethan Small         L         2         2         1.96         8         8         0         0         0         0         41.1         26         10         9         1         2         21         67         .184         6         0           Peter Strzelecki         R         0         2         3.45         36         0         0         0         12         8         1         1         47.0         42         19         18         5         4         17         65         .237         1         1         Justin Topa         R         0         0         2.25         4         0         0         0         2         0         0         4.1         1         0         0         2         2.154         0         0         0         2         0         0         4.2         19         18         5         4         17         65         .237         1         1         Justin Topa         8         0         0         0         0         0         0         0         0         0         0         0         0         0         0         0         0         0         0         0	Andy Otero	L	5	0	2.10	16	7	0	0	1	2	0	0 ;	51.1	33	13	12	5	2	8	65	.181	1	0	2	192
Peter Strzelecki R	Cam Robinson	R	0	0	0.00	1	0	0	0	0	0	0	0	1.0	1	0	0	0	0	0	2	.250	0	0	0	4
Peter Strzelecki R	Ethan Small	L	2	2	1.96	8	8	0	0	0	0	0	0 4	41.1	26	10	9	1	2	21	67	.184	6	0	4	164
Justin Topa         R         0         0         2.25         4         0         0         0         0         0         2.25         4         0         0         0         2         0         0         4.0         2         1         1         0         0         2         2         1.54         0         0           Zach Vennaro         R         1         3         7.61         37         0         0         9         8         2         6         36.2         47         35         31         8         5         23         50         .311         3         0           Bobby Wahl         R         0         0         21.60         2         0         0         0         0         1.2         3         4         4         2         0         2         4         .375         0         0           Braden Webb         R         4         7         4.59         41         0         0         0         22         4         3         8         49.0         40         29         25         7         3         30         67         .223         6         0		R				36			0		8				42			5						1	3	199
Zach Vennaro         R         1         3         7.61         37         0         0         9         8         2         6         36.2         47         35         31         8         5         23         50         .311         3         0           Bobby Wahl         R         0         0         21.60         2         0         0         0         0         1.2         3         4         4         2         0         2         4         .375         0         0           Braden Webb         R         4         7         4.59         41         0         0         0         22         4         3         8         49.0         40         29         25         7         3         30         67         .223         6         0												0											0	0	1	15
Bobby Wahl         R         0         0         21.60         2         0         0         0         0         0         0         0         0         1.2         3         4         4         2         0         2         4         3.75         0         0           Braden Webb         R         4         7         4.59         41         0         0         0         22         4         3         8         49.0         40         29         25         7         3         30         67         .223         6         0			-	-			_	_	_	_		-	-			35		_	-				-	-	3	181
Braden Webb R 4 7 4.59 41 0 0 0 22 4 3 8 49.0 40 29 25 7 3 30 67 .223 6 0			•	-		_		-		-	-		-				_	_	-	_			-	-	0	10
			-	-			_	_	_	_		-	-		_				-				-	-	4	215
Nosh Zavolac P 5 7 // / / 22 22 / / / / / / / / / / / /	Noah Zavolas	R		7	4.40	22	22	0	0	0	0	0		20.2	113		59	18	8	31	121	.248	4	0	8	500
																										4176
Team Total 45 69 4.46 114 114 0 7 114 48 22 34 972.0 899 545 482 150 74 388 1088 .244 68 4	eam IOtal		40 b	3	4.40	114	114	U	1	114	48	22	o4 9	11 2.0	899	545	482	100	14	388	1088	.244	80	4	66	41/6

		Y-BY-DAY						
G#	Date	Орр.	Score	Record	Pos. / G+-	Win / Loss / Save	Time	Att.
1	5/5	@BIR (G1)		0-1		Battenfield (1-0) / Crawford (0-1) / -	1:58	-
2	5/5	@BIR (G2)		0-2	4th/-1.5 GB	Perez (1-0) / Strzelecki (0-1) / -	2:20	2,771
3	5/6	@BIR	W, 14-6	1-2	3rd/ -2.0 GB	Francis (1-0) / Hansen (0-1) / -	3:17	4,850
4	5/7	@BIR	L, 3-7	1-3	3rd / -2.0 GB	Vargas (1-0) / Small (0-1) / -	2:48	4,910
5	5/8	@BIR	L, 2-8	1-4	T-3rd / -3.0 GB	Pilkington (1-0) / Contreras (0-1) / -	2:54	4,589
6	5/9	@BIR	L, 4-10	1-5	4th / -3.0 GB	Gomez / <b>Beckman (0-1)</b> / -	3:19	3,136
	5/10	OFF DAY				D 1 11 1 DU 544		
-	5/11		ld Unplayab		411 / 0.5.00	Rescheduled as DH on 5/14	0.00	4 400
7	5/12	MIS	L, 3-6	1-6	4th / -3.5 GB	Kingham (1-1) / Zavolas (0-1) / White (1)	3:09	1,109
8	5/13	MIS	W, 7-5	2-6	4th / -2.5 GB	Hardy (1-0) / Latcham (0-1) / Cousins (1)	2:55	2,101
9	5/14		W, 3-2 (7)	3-6	44b / 2.0 CD	Francis (2-0) / Vodnik (0-1) / Cousins (2)2:07	2.20	2 000
10	5/14	MIS	L, 0-2 (7)	3-7	4th / -3.0 GB	McLaughlin (1-0) / Erceg (0-1) / Graham (1)	2:38	2,889
11	5/15	MIS	W, 1-0 W, 14-10	4-7	T-3rd / -2.0	Small (1-1) / Mora (0-1) / Hardy (1)	2:42	3,482
12	5/16 5/17	MIS OFF DAY	VV, 14-10	5-7	2nd / -1.0 GB	Hintzen (1-0) / Stallings (0-2) / -	3:44	2,257
13	5/18	@ TNS	L, 4-7	5-8	2nd / -2.0 GB	Effross (2-0) / Beckman (0-2) / -	3:04	2,252
14	5/19		L, 4-7 L, 5-6 (10)	5-9	4th / -2.0 GB	Rodriguez (1-1) / <b>Strzelecki (0-2)</b> / -	3:27	2,210
15	5/20	@ TNS	W, 7-2	6-9	T-3rd / -2.0 GB	Francis (3-0) / Assad (0-2) / -	2:59	3,863
16	5/21	@ TNS	W, 8-6	7-9	3rd / -2.0 GB	Webb (1-0) / Lugo (0-3) / Cousins (3)	3:14	4,912
17	5/22	@ TNS	L, 2-7	7-10	T-3rd / -2.0 GB	Mekkes (1-0) / Hardy (1-1) / -	2:48	6,856
18	5/23	@ TNS	W, 7-3	8-10	2nd / -3.0 GB	Zavolas (1-1) / Short (0-1) / -	2:58	3,398
.0	5/24	OFF DAY	.,, , ,	0 10	207 0.0 00	Eurolas (1 1)/ onore (0 1)/	2.00	3,000
19	5/25	PNS	L, 1-4	8-11	T-2nd / -4.0 GB	Meyer (2-1) / Francis (3-1) / Hock (4)	2:40	1,701
20	5/26	PNS	L, 4-5	8-12	T-3rd / -5.0 GB	McKenna (3-0) / Cousins (0-1) / -	2:49	1,559
21	5/27	PNS	W, 3-1	9-12	T-2nd / -4.0 GB	Crawford (1-1) / Leibrandt (0-2) / Webb (1)	2:46	2,508
22	5/28	PNS	L, 4-5	9-13	3rd/ -5.0 GB	Leban (1-0) / <b>Webb (1-1)</b> / Hock (5)	3:02	2.844
23	5/29	PNS	W, 8-3	10-13	3rd/ -4.0 GB	Bennett (1-0) / Stewart (0-2) / -	2:27	3,034
24	5/30	PNS	L, 1-9	10-14	3rd/ -5.0 GB	Stevens (3-0) / Beckman (0-3) / -	2:45	2,243
	5/31	OFF DAY	,			(,.		,
25	6/1	@ MTG	L, 2-5	10-15	3rd / -6.0 GB	Shaffer (4-0) / Kirby (0-1) / Palaez (6)	2:42	1,639
26	6/2	@ MTG	W, 9-5	11-15	3rd / -5.0 GB	Zavolas (2-1) / Carrera (1-2) / -	3:21	1,689
27	6/3	@ MTG	L, 6-9	11-16	3rd / -5.0 GB	Baz (1-4) / Crawford (1-2) / Brink (1)	3:36	2,691
28	6/4	@ MTG	L, 1-6	11-17	4th / -6.0 GB	Plassmeyer (1-1) / Bennett (1-1) / -	2:42	2,962
29	6/5	@ MTG	L, 6-7	11-18	4th / -7.0 GB	Myers (2-1) / Castillo (0-1) / Pelaez (7)	3:06	3,946
30	6/6	@ MTG	W, 7-3	12-18	4th / -6.0 GB	Vennaro (1-0) / Peguero (0-4) / -	3:37	1,801
	6/7	OFF DAY				( ,		
31	6/8	MIS	L, 6-10	12-19	4th / -7.0 GB	Hoekstra (2-0) / Zavolas (2-2) / -	3:28	1,659
32	6/9	MIS	L, 4-5	12-20	4th/ -7.0 GB	Javier (3-0) / Crawford (1-3) / -	2:38	1,469
33	6/10	MIS	L, 4-6	12-21	4th/ - 8.0 GB	McLaughlin (3-1) / Erceg (0-2)/ White (6)	2:48	2,621
34	6/11	MIS	N, 4-3 (10)	13-21	4th/-7.0 GB	Webb (2-1) / White (0-1) / -	2:39	2,805
35	6/12	MIS	L, 0-3	13-22	4th/-7.0 GB	Kingham (3-1) / Small (1-2) / Hoekstra	2:32	2,954
36	6/13	MIS	L, 2-11 (7)	13-23	4th/ -8.0 GB	Wilson (1-1) / Zavolas (2-3) / -	2:48	1,702
	6/14	OFF DAY						
37	6/15	@RCT	L, 6-8	13-24	4th / -9.0 GB	Ortega (1-2) / Crawford (1-4) / Higgins (5)	3:01	4,714
38	6/16	@RCT	L, 0-3	13-25	4th / -9.0 GB	Criswell (3-3) / Bennett (1-2) / Bates (1)	2:28	5,064
39	6/17	@RCT	W, 9-1	14-25	4th / -9.0 GB	Otero (1-0) / J. Diaz (1-1) / -	3:13	6,882
40	6/18	@RCT	W, 13-1	15-25	4th / -8.5 GB	Small (2-2) / Hernandez (1-1) / -	3:11	7,500
	6/19	@RCT	Pos	tponed - F	Rain	Doubleheader on 6/20		
41	6/20	@RCT	L, 2-3 (7)	15-26	-	Detmers (2-2) / Zavolas (2-4) / Ortega (3)	1:53	-
42	6/20	@RCT	L, 1-6 (7)	15-27	4th / -11.0 GB	Tyler (4-1) / Crawford (1-4) / -	2:05	6,961
	6/21	OFF DAY						
	6/22	MTG		tponed - F		Doubleheader on 6/26, then rescheduled to 7/30		
43	6/23	MTG	L, 3-4	15-28	4th / -11.5 GB	Battenfield (2-0) / Bennett (1-3) / Valverde (1)	3:16	2,493
44	6/24	MTG	L, 12-1	15-29	4th/ -11 GB	Myers (3-3)Castillo (0-2) / -	3:10	2,628
45	6/25	MTG	L, 3-2	15-30	4th/ -11.5 GB	Pelaez (3-4)/ Webb (2-1) / -	2:48	2,701
46	6/26	MTG	L, 13-10	15-31	4th/ -13.5 GB	York (1-0)/ <b>Derby (0-1)</b> / Valverde	4:12	3,471
47	6/27		L, 6-5 (10)	15-32	4th/ -13.5 GB	Peguero (1-5)/ <b>Webb(2-3) /-</b>	4:00	1,480
	6/28	OFF DAY						
48	6/29	@ PNS	L, 3-5	15-33	4th / -14.5 GB	Meyer (4-1) / Bennett (1-4) / Hock (11)	2:32	4,409
49	6/30	@ PNS	L, 3-4	15-34	4th / -14.5 GB	Cabrera (1-0) / Castillo (0-3) / Leban (1)	2:49	5,038
50	7/1	@ PNS	W, 3-0	16-34	4th / -14.5 GB	Otero (2-0) / Guillen (0-1) / Webb (2)	2:38	4,001
51	7/2	@ PNS	L, 4-7	16-35	4th / -14.5 GB	Roberson (1-0) / Vennaro (1-1) / Hock (12)	2:59	5,038
52	7/3	@ PNS	L, 3-6	16-36	4th / -15.5 GB	Mesa Jr (2-0) / <b>Webb (2-4)</b> / Bice (1)	2:47	5,038
53	7/4		L, 4-5 (10)	16-37	4th / -16.5 GB	McInvale (1-0) / Hitt (0-1) /-	3:21	5,038
7/5	OFF [		1 25	10.00	44- / 16 F CD	Deduc (2.3) / Contille (0.4) / Cours (2)	0.40	1 510
54	7/6	BIR	L, 2-5	16-38	4th / -16.5 GB	Parke (2-3) / Castillo (0-4) / Sousa (3)	2:18	1,516
55	7/7	BIR	W, 5-1	17-38	4th / - 16.0 GB	Otero (2-0) / Bilous (1-2) / Crawford (1)	2:22	1,730
56	7/8	BIR	L, 2-12	17-39	4th / -17.5 GB	McClure (2-3) / Derby (0-2) / -	2:50	2,622
57	7/9	BIR	L, 2-5	17-40	4th/ -18.5 GB	Pilkington (3-4) / Zavolas (2-5) / -	2:32	3,210
58	7/10	BIR	W, 6-5	18-40	4th / -18.5 GB	Hintzen (2-0) / Perez (2-1) / -	2:50	2,808
59	7/11 7/12	BIR	W, 6-3	19-40	4th / - 17.5 GB	Castillo (1-4) / Parke (2-4) / Hardy (2)	2:39	1,888
	1117	OFF DAY						



G# 60 61 62 63 64 65 66 67	Date 7/13 7/14 7/15 7/16	Opp. @ MTG @ MTG	Score L, 2-7	Record 19-41	Pos. / G+-	Win / Loss / Save	Time	Att.
61 62 63 64 65	7/13 7/14 7/15	@ MTG		19-41	44- / 40 5 00		0.40	
61 62 63 64 65	7/14 7/15				4th / -18.5 GB	Myers (5-3) / Hintzen (2-1) / -	2:40	1,587
62 63 64 65 66	7/15		L, 3-12	19-42	4th / -19.5 GB	Romero (1-0) / Vennaro (1-2) / -	3:06	1,492
63 64 65 66		@ MTG	L, 4-5	19-43	4th / - 19.5 GB	Muller (1-0) / Webb (2-5) / -	2:22	3,390
64 65 66		@ MTG	L, 8-9 (11)	19-44	4th / - 20.5 GB	Peguero (2-5) / <b>Hardy (1-2)</b> / -	5:52	3,007
66 66	7/17	@ MTG	_, ( · · · )			Postponed - Rain. DH on 7/18		-,
65 6	7/18	@ MTG	L, 1-2 (7)	19-45	4th / -20.0 GB	Moats (2-0) / Castillo (1-5) / Muller (5)	2:32	_
6	7/18	@ MTG	L, 5-6 (7)	19-46		Paleaz (6-5) / Hardy (1-3) / -	1:59	3,225
	7/19	OFF DAY		13-40	-	r alea2 (0-3) / flatuy (1-3) / -	1.55	3,223
	7/20			20-46	4th/ -19.0 GB	Toyolog (2.5) / Javiar (5.2) / Hardy (2)	2:19	1 606
1		@ MIS	W, 1-0			Zavolas (3-5) / Javier (5-3) / Hardy (3)		1,696
	7/21	@ MIS	W, 14-3	21-46	4th / -18.0 GB	<b>Derby (1-2)</b> / Vodnik (0-3) / -	3:45	2,015
8	7/22	@ MIS	W, 5-4	22-46	4th / -17.0 GB	Hitt (1-1) / Elder (3-1) / Hardy (4)	2:46	3,009
9	7/23	@ MIS	W, 4-2	23-46	4th / -16.0 GB	Webb (3-5) / White (3-2) / Vennaro (1)	2:33	2,451
0	7/24	@ MIS	W, 13-1	24-46	4th / -15.0 GB	Castillo (2-5) / Strider (1-4) / -	3:18	3,139
1	7/25	@ MIS	W, 4-3	25-46	4th / - 14.0 GB	Hitt (2-1) / Javier (5-4) / Hardy (5)	2:51	1,849
	7/26	OFF DAY						
2	7/27	MTG	W, 5-4 (7)	26-46	4th / -14.5 GB	Luna (1-0) / Murray (0-1) / Vennaro (2)	2:40	1,928
3	7/28	MTG	L, 5-13	26-47	4th / -15.5 GB	York (2-0) / Erceg (0-3) / Faucher (1)	3:40	1,322
4	7/29	MTG	W, 8-3	27-47	4th / -15.5 GB	Castillo (3-5) / Muller (1-1) / -	2:50	2,204
5	7/30	MTG	W, 4-1 (7)	28-47	_	Bullock (1-0) / Sterner (0-1) / Hardy (6)	2:11	-
3	7/30	MTG	W, 3-1	29-47	4th / -14.5 GB	Hintzen (3-1) / Ogando (1-1) / Hardy (6)	1:55	2,841
7	7/31	MTG	L, 4-6	29-48	4th / - 15.0 GB	Brink (4-0) / <b>Zavolas (3-6)</b> / -	3:24	2,904
8	8/1	MTG	L, 2-11	29-49	4th / -15.0 GB	Murray (1-1) / Luna (1-1) / -	2:34	1,625
•	8/2	OFF DAY	L, Z-11	2543	7u1/-1J.U GD	munay (1-1)/ Luna (1-1)/-	2.04	1,020
9	8/3	PNS	L, 2-5	29-50	4th / -16.0 GB	Nicolas (1.0) / Eroce (0.4) / Cuillon (1)	2.20	1,306
)	o/3 8/4					Nicolas (1-0) / Erceg (0-4) / Guillen (1)	2:30	
		PNS	L, 6-9	29-51	4th / -16.0 GB	Meyer (5-1) / Castillo (3-6) / -	3:23	1,203
1	8/5	PNS	W, 10-2	30-51	4th / -16.0 GB	Bullock (2-0) / McCambley (0-4) / -	3:07	1,726
2	8/6	PNS	W, 4-0	31-51	4th / -15.5 GB	Zavolas (4-6) / Eder (3-5) / -	2:34	2,430
3	8/7	PNS	L, 0-4	31-52	4th / -16.0 GB	Stewart (5-5) / Luna (1-2) / -	2:40	2,65
ļ	8/8	PNS	W, 5-2	32-52	4th / - 16.0 GB	<b>Webb (4-5)</b> / Lindgren (3-8) / -	2:43	1,632
	8/9	OFF DAY						
5	8/10	@ MIS	L, 2-8	32-53	4th / -17.0 GB	Tarnock (2-0) / Castillo (3-7) / -	2:43	1,359
;	8/11	@ MIS	L, 0-6	32-54	4th / -18.0 GB	Rangel (1-1) / Bullock (2-1) / -	2:29	1,416
,	8/12	@ MIS	L, 4-5	32-55	4th / -19.0 GB	White (4-2) / Webb (4-6) / -	2:33	2,019
3	8/13	@ MIS	L, 1-4	32-56	4th / -20.0 GB	Vodnik (1-4) / Luna (1-3) / -	2:38	2,136
)	8/14	@ MIS	L, 0-4	32-57	4th / -21.0 GB	Elder (7-1) / Erceg (0-5) / -	2:34	3,322
)	8/15	@ MIS	W, 11-3	33-57	4th / - 20.0 GB	Hintzen (4-1) / Tarnock (2-1) / -	3:11	1,321
	8/16	OFF DAY	, 0	00 0.	1017 2010 02	1111 <b>231</b> (1 1)7 (21)7	0	.,02
	8/17	@ PNS	L, 1-2	33-58	4th / - 21.0 GB	Nicolas (2-0) / Bullock (2-2) / Hock (14)	2:46	2,557
2	8/18	@ PNS	L, 3-4 (13)	33-59	4th / - 22.0 GB	Guillen (1-1) / Hintzen (4-2) / -	3:42	2,333
3	8/19	@ PNS	W, 2-1	34-59	4th / -21.5 GB	Crawford (2-5) / Leban (1-1) / Webb (3)	2:39	3,989
	8/20		W, 4-1	35-59				
4 5		@ PNS			4th / - 22.0 GB	Erceg (1-5) / Stewart (5-7) / Hintzen (1)	3:00	4,222
	8/21	@ PNS	L, 2-3	35-60	4th / -22.5 GB	Hock (2-1) / <b>Webb (4-7)</b> / -	2:44	5,038
6	8/22	@ PNS	L, 1-9	35-61	4th / -23.0 GB	Velez (1-0) / Bullock (2-3) / -	2:45	2,501
_	8/23	OFF DAY						
7	8/24	RCT	L, 3-4	35-62	4th / -23.0 GB	Smith (1-2) / <b>Zavolas (4-7)</b> / Ingram (1)	2:33	1,301
3	8/25	RCT	W, 1-0	36-62	4th / -22.5 GB	Hintzen (5-2) / Daniel (1-3) / Floyd (1)	2:19	1,10
9	8/26	RCT	W, 6-2	37-62	4th / -22.0 GB	Erceg (2-5) / Pina (0-2) / -	2:43	1,698
00	8/27	RCT	L, 3-4	37-63	4th / - 22.5 GB	Junk (2-2) / Castillo (3-8) / Ingram (2)	2:32	2,008
	8/28	RCT				CANCELLED - HURRICANE IDA		
	8/29	RCT				CANCELLED - HURRICANE IDA		
	8/30	OFF DAY						
	8/31	MIS				CANCELLED - M-BRAVES COVID-19		
	9/1	MIS				CANCELLED - UNPLAYABLE GROUNDS		
)1	9/2	MIS	L, 8-16	37-64	4th / -23.5 GB	Ferguson (1-0) / Bullock (2-4) / -	3:06	1,668
)2	9/3	MIS	W. 9-2	38-64	4th / -22.5 GB	Otero (4-0) / Rangel (2-2) / -	2:48	3,526
3	9/4	MIS	L, 4-6	38-65	4th / -23.5 GB	Ferguson (2-0) / <b>Vennaro (1-3)</b> / Deal (1)	3:09	2.31
14	9/5	MIS	L, 4-0 L, 2-7	38-66	4th / -24.5 GB		2:59	2,17
+	9/6		L, Z-1	30-00	+u1/-24.0 GB	Strider (3-6) / Erceg (2-6) / -	2.09	۷,۱/۱
١.		OFF DAY	W 4 9	20.00	4th / 04 F OD	Castilla (4.9) / Nicolas (2.9) / History (2)	0.50	2.80
)5	9/7	@ PNS	W, 4-2	39-66	4th / -24.5 GB	Castillo (4-8) / Nicolas (3-2) / Hintzen (2)	2:59	,
6	9/8	@ PNS	W, 5-3	40-66	4th / -24.5 GB	Otero (5-0) / Meyer (6-2) / Hitt (1)	3:21	2,16
7	9/9	@ PNS	W, 5-2	41-66	4th / -24.5 GB	Zavolas (5-7) / McCambley (1-6) / Hintzen (2)	3:01	3,66
8	9/10	@ PNS	W, 4-2	42-66	4th / -24.5 GB	Hitt (3-1) / Stewart (5-8) / Floyd (2)	2:50	5,03
9	9/11	@ PNS	L, 0-6	42-67	4th / -24.5 GB	Lindgren (6-8) / Bullock (2-5) / -	2:25	5,03
0	9/12	@ PNS	L, 2-3	42-68	4th / -24.5 GB	Velez (2-0) / Castillo (2-5) / Hock (18)	2:32	3,44
	9/13	OFF DAY						
	9/14	TNS				CANCELLED - RAIN FROM TROPICAL STORM NICHOLAS		
	9/15	TNS				CANCELLED - RAIN FROM TROPICAL STORM NICHOLAS		
1	9/16	TNS	L, 4-6	42-69	4th / -24.5 GB	Jensen (1-0) / <b>Hintzen (5-3)</b> / Kobos (3)	2:54	1,70
•	9/17	TNS	_, . •	00	2.10 00	Game Postponed - Unplayable Grounds DH on 9/18		.,. 5
2	9/18	TNS	\\\ \/_2 \/7\	43-69		Floyd (1-0) / King (0-1)/ -	2:21	
			W, 4-2 (7)		4th / 24 0 CD	Hitt (4-1) / Ramos (0-2) / -		4 10
3	9/18	TNS	W, 1-0 (7)	44-69	4th / -24.0 GB		2:17	4,10
4	9/19	TNS	W, 5-0	45-69	4th/ -23.5 GB	Castillo (5-9) / Nahas (0-4) / -	3:05	2,910

## **2021 TRANSACTIONS** Opening Day Roster April: Pitchers (14) Cody Beckman, Luis Contreras, Jake Cousins, Leo Crawford, Bowden Francis, Matt Hardy, J.T. Hintzen,

Robbie Hitt, Nathan Kirby, Ethan Small, Peter Strzelecki, Zach Vennaro, Braden Webb, Noah Zavolas Catchers (2) Jhonnys Cabrera, Payton

Her	nry Infielde	rs (7) Daniel C	Castillo, Cam Deva	nney, Lucas	Erceg, Tyler
Frii	s, David Fry	, Gabriel Gard	ia, Brice Turang O	utfielders (	4) Ryan Aguila
Jes	us Lujano,	Tristen Lutz, A	lexander Palma		
#	Date	Add/Delete	Player	Position	To/From
1	5/6/21	DELETE	Noah Zavolas	Р	Nashville
2	5/6/21	ADD	Mitch Longo	OF	FA

Noah Zavolas

Luis Castro

Bobby Wahl

Chad Spanberger OF

INF

Nashville

Nashville

Nashville

Biloxi

3

4

5

5/11/21 ADD

5/11/21 ADD

5/11/21 ADD

5/11/21 ADD

7	5/11/21	DELETE	Gabriel Garcia	INF	Wisconsin
8	5/11/21	DELETE	Jesus Lujano	OF	Wisconsin
9	5/11/21	ADD	Jamie Westbrook	INF	Biloxi
10	5/11/21	DELETE	Daniel Castillo	INF	ACL
11	5/14/21	ADD	Brent Diaz	С	Nashville
12	5/14/21	DELETE	Jhonnys Cabrera	С	ACL
13	5/18/21	DELETE	Bobby Wahl	RHP	Nashville
14	5/20/21	DELETE	Leo Crawford	LHP	Dev. List
15	5/20/21	ADD	Andy Otero	LHP	ACL
16	5/25/21	DELETE	Alexander Palma	OF	Temp. Inactive
17	5/25/21	DELETE	Luis Castro	INF	Temp. Inactive
18	5/27/21	ADD	Leo Crawford	LHP	Dev. List
19	5/28/21	DELETE	Luis Contreras	RHP	Injured List
20	5/28/21	DELETE	Jake Cousins	RHP	Nashville
21	5/29/21	DELETE	Bowden Francis	RHP	Nashville
22	5/29/21	ADD	Nick Bennett	LHP	Wisconsin
23	5/30/21	ADD	Cam Robinson	RHP	Carolina
24	6/2/21	DELETE	Cam Robinson	RHP	Carolina
25	6/3/21	ADD	Jesus Castillo	RHP	Nashville
26	6/4/21	DELETE	Jamie Westbrook	INF	Nashville
27	6/8/21	ADD	Luis Castro	INF	Temp. Inactive
28	6/8/21	DELETE	Alexander Palma	OF	Temp. Inactive
29	6/12/21	ADD	Brooks Hall	RHP	Free Agent
30	6/15/21	DELETE	Mitch Longo	OF	Nashville
31	6/22/21	DELETE	Ethan Small	LHP	Nashville
32	6/23/21	DELETE	Payton Henry	С	Nashville
33	6/23/21	ADD	Gabriel Garcia	INF	Wisconsin
34	6/24/21	ADD	Bubba Derby	RHP	Nashville
35	7/2/21	ADD	Jesus Lujano	OF	Nashville
36	7/2/21	DELETE	Tristen Lutz	OF	7-Day IL
37	7/4/21	DELETE	Nathan Kirby	LHP	Pittsburgh
38	7/5/21	ADD	Garrett Mitchell	OF	Wisconsin
39	7/7/21	ADD	Yeison Coca	INF	Nashville
40	7/721	DELETE	Tyler Friis	INF	Temp. Inactive
41	7/13/21	ADD	Mitch Longo	OF	Biloxi
42	7/13/21	DELETE	Yeison Coca	INF	Wisconsin
43	7/13/21	DELETE	Jesus Lujano	OF	Wisconsin
44	7/20/21	ADD	Justin Topa	RHP	ACL (Rehab)
45	7/21/21	DELETE	Andy Otero	LHP	Nashville
46	7/27/21	ADD	Carlos Luna	RHP	Wisconsin
47	7/27/21	ADD	Justin Bullock	RHP	Wisconsin
48	7/27/21	DELETE	Tyler Friis	INF	Released
49	7/30/21	ADD	Zack Brown	RHP	ACL
50	7/30/21	DELETE	Brooks Hall	RHP	IL
51	8/1/21	DELETE	Nick Bennett	LHP	Wisconsin

60	8/17/21	DELETE	Jesus Lujano	OF	Dev. List
61	8/17/21	ADD	Hayden Cantrelle	INF	Wisconsin
62	8/17/21	ADD	Taylor Floyd	RHP	Wisconsin
63	8/17/21	ADD	Gabe Holt	INF	Carolina
64	8/19/21	ADD	Tristen Lutz	OF	Injured List
65	8/19/21	DELETE	Gabriel Garcia	INF	Dev. List
66	8/24/21	DELETE	Bubba Derby	RHP	Released
67	8/27/21	ADD	Andy Otero	LHP	Nashville
68	8/27/21	ADD	Jesus Lujano	OF	Dev. List
69	8/27/21	DELETE	Carlos Luna	RHP	Injured List
70	9/1/21	DELETE	David Fry	INF/C	Nashville
71	9/1/21	ADD	Gabriel Garcia	INF	Dev. List
72	9/3/21	ADD	Kekai Rios	С	Wisconsin
73	9/3/21	DELETE	Gabriel Garcia	INF	Dev. List
74	9/15/21	DELETE	Peter Strzelecki	RHP	Nashville
75	9/17/21	ADD	Gabriel Garcia	INF	Dev. List

## IN HIRED LIST

Player	Type	Games	Date(s)
Luis Contreras	60-Day IL	92	5/28-9/19
Brooks Hall	7-Day IL		6/21-27
Brooks Hall	60-Day IL	71	6/28-9/19
Tristen Lutz	7-Day IL	42	7/2-8/19
Matt Hardy	7-Day IL	29	8/9-9/19
Carlos Luna	7-Day IL	14	8/27-9/19

109

8/17/21 DELETE

ADD

ADD

ADD

ADD

DELETE

DELETE

8/3/21

8/9/21

8/9/21

8/9/21

8/17/21

52 8/3/21

53

54

55 8/9/21

56

57

58

DELETE Brice Turang

David Hamilton

Thomas Dillard

Jesus Lujano

Korry Howell

Matt Hardy

Ryan Aquilar

Luis Castro

INF

INF

OF

OF

RHP

INF

INF/OF

INF/C

Nashville

Wisconsin

Wisconsin

Wisconsin

Wisconsin

Released

Released

**Shuckers History** 

# 2021 HIGHS AND LOWS

Team Miscellaneous	
Longest Winning Streak	
Longest Winning Streak, Home	3 (3X, 9/18-19; 7/29-30; 7/10-27)
Longest Winning Streak, Road	6 (7/20-25)
Longest Losing Streak	
Longest Losing Streak, Home	7 (6/13-7/6)
Longest Losing Streak, Road	
Longest Game, Innings	13.0 (8/18 @ PNS)
Longest Game, Time, Extra Inn	
Shortest Game, Time, Extra Inn.	
Longest Game, Time, 9 Innings	
Shortest Game, Time, 9 Innings	
Longest Game, Time, 7 Innings	
Shortest Game, Time, 7 Innings	1:58 (5/5 G1 @ BIR)
Largest Margin, Victory	12 (2X, 7/25 @ MIS; 6/18 @ RCT)
Largest Margin, Loss	11 (6/24 vs. MTG)
Largest Home Crowd	
Largest Road Crowd	
Longest Rain Delay	
Best Homestand (by Pct)	
Worst Homestand (by Pct)	
Best Road Trip (by Pct)	
Worst Road Trip (by Pct)	( )
Most Players Used, Game	17 (5/9 @ BIR)

Team Batting

Most Runs, Game	14 (3X, last, 7/21 @ MIS) 
Most Runs, Inning	12 (5/6 @ BIR)
Most Batters, Inning	18 (6th, 5/6 @ BIR)
Innings Batted Around	16
Fewest Runs, Game	
Fawast Runs (Jama (hoth taams) 1	14 X 9/18 VS TNS (32 8/25 VS RCT 7/20 (6) MIS 5/15 VS MIS)
Most Hits, Game	
Fewest Hits, Game	1 (2X, 9/11 @ PNS; 8/13 @ MIS)
Most Doubles, Game	20 (7/21 @ MIS) 20 (7/21 @ MIS) 1 (2X, 9/11 @ PNS; 8/13 @ MIS) 4 (10X, last, 9/3 vs. MIS) 2 (3X, 9/19 vs. TNS; 9/8 @ PNS; 7/15 @ MTG) 4 (8/5 vs. PNS) 7 (2X, 7/30 vs. MTG G1; 5/9 @ BIR) 6 (9/8 @ PNS) 17 (8/11 @ MIS)
Most Triples, Game	
Most Home Runs, Game	
Most Extra Base Hits, Game	7 (2X, 7/30 vs. MTG G1; 5/9 @ BIR)
Most Stolen Bases, Game	
Most Strikeouts, Game	
rewest Strikeouts, Garrie	
Most Walks Drawn, Game	
Most Walks Drawn, Inning	
Most Hit-By-Pitch, Game	
Most Double Plays, Game	4 (7/3 @ PNS) 3 (7/25 @ MIS) 14 (2X, 7/21 @ MIS; 6/27 vs. MTG)
Most LOB, Game	
Largest Comeback	

Individual Batting

Most Runs Scored, Game
Most Hits, Game
Most At Bats
Most Strikeouts, Game
Most Walks, Game
Most Doubles, Game
Most Triples, Game
Most Home Runs, Game
Most Runs Batted in, Game
Most Total Bases, Game
Most Stolen Bases, Game
Most Con. Games, HR
Fry, 8/8-9; Hamilton, 8/5-6; Mitchell, 8/1-8/3; Garcia, 7/14-15; Castro, 6/17-18; Lutz, 5/12-13)
Longest Hitting Streak
Most Consecutive at-bats w/hit
,

Team Pitching/Defense	
Most Runs Allowed, Game	16 (9/2 vs. MIS)
Most Runs Allowed, Inning	10 (6/24 vs. MTG)
Most Batters Faced, Inning	14 (6/24 MTG)
Most Hits Allowed, Game	17 (9/2 vs. MIS)
Fewest Hits Allowed, Game	
Most Home Runs Allowed, Game	7 (9/2 vs. MIS)
Most Home Runs Allowed, Inning	3 (4th), 5/9 @ BIR)
Most Stolen Bases Allowed, Game	7 (7/28 vs. MTG)
Most Strikeouts Recorded, Game	2X, last, 8/18 @ PNS, & 5/16 vs. MIS)
Most Walks Issued, Game	10 (7/4 @ PNS)
Most Walks Issued, GameFewest Walks Issued, Game	0 (6X, last, 9/18 vs. TNS G1)
Most Hit-hy-Pitch	4 (8/22 @ PNS)
Most Errors Committed, Game	3 (7X, last, 8/1 vs. MTG)
Frrorless Games	53
Most Double Plays Turned, Game	4 (2X, 8/17 @ PNS & 7/6 vs. BIR)
Most Triple Plays Game	
Most Runners Stranded, Game	12 (3X, last, 7/4 @ PNS)
Largest Lead Blown, Gm (Win or Lose)	4 (8/12 @ MIS, Lose)
Most Runners Stranded, Game Largest Lead Blown, Gm (Win or Lose)	
Longest Outing	1.0 (ox, iast, Zavoias, 9/9 (@ PNS)
Longest Winning Streak, Starter	Otero (4, 7/1- 9/19)
Longest Winning Streak, Reliever	Hitt (4, 7/22-9/19)
Consec. Scoreless Innings, Starter	19.2 (Small, 5/26-6/12)
Consec. Scoreless Innings, Reliever	
Shortest Outing, Starter	0.2 (Castillo, 6/24 vs. MTG)
Most IP, Reliever	5.1 (Crawford, 6/26 vs. MTG)
Most K's, Game (Starter)	12 (Small, 6/1 vs. MIS)
Most K's, Game (Reliever)	en, 7/23 @ MIS; Hardy, 5/5 G2 @ BIR)
Most Runs Allowed, Game	11 (Derby 7/8 vs. BIR)
Most Hits Allowed, Game	
Most HR Allowed, Game	
Most Strikeouts, Game	12 (Small, 6/12 vs. MIS)
Most Walks, Game	6 (Bennett, 7/22 @ MIS)

	PINCH HITTING	3	
Player	H-AB	HR	RBI
Aguilar	0-1	-	-
Erceg	1-1	-	-
Friis	0-1	-	-
Holt	0-1	-	-
Palma	1-1	-	2
Lujano	0-2	-	-
Spanberger	0-0	-	1
TOTAL	2-7	-	3



## INNING-BY-INNING RUNS SCORED

	1	2	3	4	5	6	7	8	9	10	11	12	13	14	Tot.	Avg.
Opponent	63	73	76	71	47	59	67	42	40	5	1	-	1	-	545	4.8
Shuckers	61	46	62	58	31	73	51	49	42	3	0	-	0	-	476	4.2
Difference													-1	-	-69	-0.6

## MULTI-HIT GAMES

IVIULII-HII GAMES							_						
	Mι	ılti-H	lit G	ms.	Mul	ti-Rı	un G	ims.	Multi-RBI Gms.				
Player	2	3	4	5+	2	3	4	5+	2	3	4	5+	
Ryan Aguilar	5	-	-	-	7	-	2	-	4	-	-	-	
Jhonnys Cabrera	-	-	-	-	-	-	-	-	-	-	-	-	
Hayden Cantrelle	-	1	-	-	2	-	-	-	1	-	-	-	
Daniel Castillo	-	-	-	-	-	-	-	-	-	-	-	-	
Luis Castro	8	3	-	-	5	1	-	-	3	1	1	-	
Yeison Coca	-	-	-	-	-	-	-	-	-		-	-	
Cam Devanney	8	2	-	-	2	1	-	-	8	-	1	-	
Brent Diaz	3	-	-	-	2	-	-	-	2	2	-	1	
Thomas Dillard	3	3	-	-	2	-	-	-	-	-	-	-	
Lucas Erceg	5	-	-	-	1	-	-	-	4	1	-	-	
Tyler Friis	8	1	-	-	3	1	-	-	1	1	-	-	
David Fry	16	2	-	-	4	1	-	-	5	2	1	-	
Gabriel Garcia	5	-	-	-	1	-	-	-	2	-	-	-	
David Hamilton	7	1	-	-	4	-	-	-	1	1	-	-	
Payton Henry	10	1	1	-	1	-	-	-	3	1	-	-	
Gabe Holt	3	1	-	-	-	-	-	-	1	-	-	-	
Korry Howell	7	-	-	-	5	-	-	-	-	2	-	1	
Mitch Longo	13	9	2	-	5	3	-	-	8	-	-	1	
Jesus Lujano	3	-	1	-	1	-	-	-	-	-	-	-	
Tristen Lutz	11	3	-	-	4	1	-	-	4	3	1	-	
Garrett Mitchell	4	1	-	-	4	-	-	-	1	-	1	-	
Alexander Palma	15	4	-	-	3	-	-	-	8	4	-	-	
Kekai Rios	-	-	-	-	-	-	-	-	-	-	-	-	
Chad Spanberger	8	1	-	1	4	-	1	-	4	1	-	1	
Brice Turang	17	4	-	-	6	1	-	-	5	4	-	-	
Jamie Westbrook	2	1	-	-	1	1	-	-	1	-	-	-	

## HOME RUN LOG

Player	2019 HR	Hm.	Rd.	Day	Night	RHP	LHP	Solo	2-R	3-R	GS	LF	CF	RF	Last
Ryan Aguilar	6	3	3	1	5	4	2	4	2	-	-	2	-	4	8/5 vs. PNS
Luis Castro	8	4	4	-	8	6	2	6	1	1	-	8	-	-	7/11 vs. BIR
Cam Devanney	5	-	5	1	4	3	2	4	1	-	-	4	-	1	9/9 @ PNS
Brent Diaz	5	3	2	1	4	2	3	1	1	2	1	5	-	-	9/2 vs. MIS
Thomas Dillard	2	1	1	-	2	2	-	2	-	-	-	-	-	2	9/9 @ PNS
Lucas Erceg	3	1	2	-	3	3	-	1	1	1	-	-	1	2	7/1 @ PNS
David Fry	11	5	6	-	11	5	6	9	-	1	1	6	2	3	8/19 @ PNS
Gabriel Garcia	4	1	3	-	4	4	-	2	2	-	-	3	1	-	7/29 vs. MTG
David Hamilton	3	2	1	-	3	3	-	2	1	-	-	-	-	3	8/13 @ MIS
Payton Henry	1	-	1	-	1	1	-	-	1	-	-	-	-	1	5/7 @ BIR
Korry Howell	4	2	2	-	4	3	1	2	-	2	-	3	-	1	9/10 @ PNS
Mitch Longo	11	8	3	2	9	9	2	5	5	1	-	-	-	11	9/18 vs. TNS G1
Tristen Lutz	7	3	4	2	5	6	1	4	2	1	-	1	1	5	6/30 @ PNS
Garrett Mitchell	3	2	1	-	3	2	1	2	1	-	-	1	1	1	8/3 vs. PNS
Alexander Palma	13	5	8	3	10	9	4	9	3	1	-	12	-	1	9/16 vs. TNS
Chad Spanberger	12	6	6	1	11	11	1	8	2	2	-	2	2	8	9/18 vs. TNS
Brice Turang	5	3	2	1	4	5	-	2	2	1	-	1	-	4	7/31 vs. MTG
Jamie Westbrook	1	-	1	-	1	1	-	1	-	-	-	1	-	-	5/29 @ TNS
Totals	104	50	54	12	92	79	25	64	25	13	2	49	7	48	(Longo, 9/16)

Front Office

### LINEUP CARD (114 LINEUPS)

- 1. David Hamilton (14-18), Tristen Lutz (11-18), Garrett Mitchell (8-7), Tyler Friis (2-11), Cam Devanney (1-7), Ryan Aguilar (3-1), Brice Turang (1-2), Yeison Coca (1-2), Mitch Longo (2-1), Korry Howell (1-1), Gabe Holt (1-0), Jesus Lujano (0-1)
- 2. Brice Turang (25-38), Korry Howell (9-10), Mitch Longo (3-8), Garrett Mitchell (3-3), Tyler Friis (2-4), David Fry (2-2), Tristen Lutz (0-2), Hayden Cantrelle (1-0), David Hamilton (0-1), Ryan Aquilar (0-1)
- 3. Mitch Longo (11-14), David Fry (11-7), Jamie Westbrook (9-10), Garrett Mitchell (4-7), Luis Castro (1-9), Alexander Palma (3-5), Payton Henry (2-6), Brice Turang (2-4), Thomas Dillard (2-1), Lucas Erceg (0-3), Tristen Lutz (0-3),
- 4. Alexander Palma (21-39), Luis Castro (6-12), Thomas Dillard (5-4), Lucas Erceg (3-6), David Fry (3-2), Mitch Longo (4-0), Payton Henry (1-2), Chad Spanberger (2-1), Tristen Lutz (0-3)
- 5. Chad Spanberger (7-15), Luis Castro (11-9), David Fry (5-11), Alexander Palma (9-4), Payton Henry (2-8), Mitch Longo (4-4), Lucas Erceg (2-5), Tristen Lutz (3-3), Thomas Dillard (0-5), Brent Diaz (1-1), Gabriel Garcia (0-2), Garrett Mitchell (1-1), Rvan Aquilar (0-1)
- 6. Chad Spanberger (15-16), Tristen Lutz (5-9), David Fry (5-8), Cam Devanney (2-7), Mitch Longo (2-6), Luis Castro (4-4), Payton Henry (3-3), Gabriel Garcia (0-6), Thomas Dillard (3-2), Ryan Aguilar (2-2), Brent Diaz (1-3), Alexander Palma (1-2), Lucas Erceg (1-1), Jesus Luiano (1-0)
- 7. Chad Spanberger (6-14), Brent Diaz (9-9), Cam Devanney (5-7), David Fry (4-8), Gabriel Garcia (5-2), Tristen Lutz (4-3), Luis Castro (1-6), Lucas Erceg (3-2), Jesus Lujano (0-5), Ryan Aguilar (2-2), Thomas Dillard (2-2), Mitch Longo (1-3), Payton Henry (1-2), Gabe Holt (1-1), Korry Howell (0-2), Hayden Cantrelle (1-0), Tyler Friis (0-1)
- 8. Cam Devanney (12-15), Brent Diaz (8-12), Gabriel Garcia (5-12), Ryan Aquilar (6-5), Tyler Friis (3-5), Chad Spanberger (2-5), David Fry (2-4), Gabe Holt (3-2), Hayden Cantrelle (1-3), Korry Howell (1-1), Mitch Longo (0-2), Jesus Lujano (1-1), Kekai Rios (1-1), Thomas Dillard (0-1),
- 9. Ryan Aquilar (12-32), Cam Devanney (14-16), Brent Diaz (6-5), Hayden Cantrelle (3-2), Mitch Longo (3-2), Kekai Rios (2-2) Gabe Holt (1-3), Jesus Lujano (1-2), Daniel Castillo (0-2), Yeison Coca (2-0), Tyler Friis (1-1), David Fry (0-1), Korry Howell (0-1)

#### STARTS BY POSITION

- P: Noah Zavolas (7-15), Jesus Castillo (8-10), Lucas Erceg (5-8), Leo Crawford (4-5), Ethan Small (4-4), Justin Bullock (3-5), Andy Otero (4-3), Carlos Luna (3-3), Nick Bennett (2-4), Bowden Francis (3-1), Luis Contreras (1-2), Bubba Derby (0-3), Cody Beckman (0-2), Brooks Hall (0-2), J.T. Hintzen (0-1), Zack Brown (1-0), Matt Hardy (0-1)
- C: Brent Diaz (24-30), Payton Henry (8-19), David Fry (9-16), Kekai Rios (3-3), Thomas Dillard (1-1)
- 1B: Luis Castro (12-28), Ryan Aguilar (14-11), Chad Spanberger (10-14), Thomas Dillard (5-8), David Fry (4-3), Gabriel Garcia (0-3), Lucas Erceg (0-2)
- 2B; Cam Devanney (19-27), Tyler Friis (8-21), Hayden Cantrelle (5-5), Gabe Holt (3-2), Korry Howell (1-4), Yeison Coca (3-2), David Fry (2-2), Jamie Westbrook (3-1), David Hamilton (1-2), Daniel Castillo (0-2), Luis Castro (0-1)
- 3B: David Fry (13-19), Cam Devanney (12-19), Gabriel Garcia (10-17), Gabe Holt (3-4), Jamie Westbrook (2-5), Korry Howell (3-2), Lucas Erceg (1-2), Hayden Cantrelle (1-0), Luis Castro (0-1)
- SS: Brice Turang (28-42), David Hamilton (13-17), Cam Devanney (3-6), Korry Howell (1-3), Tyler Friis (0-1)
- LF: Mitch Longo (16-27), Alexander Palma (9-10), Luis Castro (7-9), Jesus Lujano (3-8), Chad Spanberger (1-7), Jamie Westbrook (3-2), David Fry (2-1), Ryan Aguilar (1-2), Gabriel Garcia (0-2), Tristen Lutz (1-1), Garrett Mitchell (1-0), Korry Howell
- CF: Ryan Aguilar (10-30), Garrett Mitchell (13-15), Mitch Longo (10-12), Tristen Lutz (8-6), Korry Howell (4-6)
- RF: Chad Spanberger (18-25), Tristen Lutz (13-30), Alexander Palma (5-9), Mitch Longo (5-1), Luis Castro (2-0), Garrett Mitchell (1-1), David Fry (0-1), Korry Howell (1-0), Ryan Aguilar (0-1), Jesus Lujano (0-1)
- DH: Alexander Palma (20-31), Lucas Erceg (8-13), Thomas Dillard (6-6), Chad Spanberger (3-5), Tristen Lutz (1-4), David Fry (2-1), Payton Henry (1-2), Garrett Mitchell (1-2), Jamie Westbrook (1-2), Brice Turang (0-2), Luis Castro (1-1), Brent Diaz (1-0)

#### HITTING STREAKS (6G OR MORE)

THE THE	_/ 1110	OC CIVING
Streak-Player	Start	End
15 - Turang	5/26	6/11
12- Hamilton	8/3	8/15
8 - Westbrook	5/13	5/20
8 - Palma	7/21	7/30
8 - Lutz	8/20	9/2
7 - Turang	5/15	5/23
7 - Palma	5/16	6/9
7 - Howell	8/24	9/4
7 - Palma	7/9	7/16
7 - B. Diaz	6/17	7/3
6 - Castro	6/23	6/29
6 - Longo	9/2	9/8
6 - Castro	5/12	5/18
6 - Turang	7/15	7/22

Streak-Playe	r Start	End
6 - Fry	7/16	7/22
6 - Longo	7/31	8/6
6 - Turang	6/26	7/2

(10G OR MOF	<u>RE)</u>	
Streak-Player	Start	End
19 - B. Diaz	5/16	7/7
18 - Hamilton	8/3	8/24
<u> 16 - Henry</u>	5/26	6/20
15 - Turang	5/26	6/11
14 - Turang	7/15	7/31
13 - Devanney	6/23	7/9
<u>13 - Fry</u>	7/28	8/10
13 - Westbroo	k 5/13	5/27
10 - Aguilar	5/16	5/30
10 - Turang	5/12	5/23
10 - Lutz	6/30	9/2
10 - Turang	6/20	7/2

ON-BASE STREAKS

**Shuckers History** 

SHUCKERS RECORD	WHEN
Home	22-38 6-12 39-57 1-5
Starting a LHP. Starting a RHP. Opening a LHP. Opening a RHP vs. LHP. vs. LHP. vs. RHP. vs. Opener LHP vs. Opener RHP	0-0 2-4 13-16 31-49 1-2
Starter Goes 6+	6-25 3-6
Scoring First Opponent Scores First	33-24 12-45
Leading After 6 Trailing After 6 Tied After 6	36-7 3-56 6-6
Leading After 8 Trailing After 8 Tied After 8	36-4 0-48 3-9
One-Run Games Two-Run Games Walk-Offs	9-7
Scoring 0-3 Runs	23-21 7-3 6-1
EJECTIONS Player	D

•		
	Series W-L-T	. 1-2 0-23 .18-11 .33-14 8-50
	Game 1 of Series	8-12 13-7 9-11 5-12 7-9
	MayJuneJulyAugustSeptember	5-20 .14-14 8-15
	Tuesday	5-14 12-8 11-9 6-12
	Jerseys White Blue Grey. Military Biloxi Dodgers. Special Jerseys	30-44 0-2 4-11

## TEAM LEADERS (AA SOUTH RANK)

Average	Palma, .250
Hits	Longo, 81
Doubles	Fry, Longo, Spanberger, 15
Triples	Hamilton & Longo, 4 (T-6th)
Home Runs	Palma, 13
RBI	Palma, 55 (8th)
Runs	Longo, 47
Stolen Bases	Longo, 18 (T-5th)
Wins	Castillo, Hintzen, Otero & Zavolas, 5
Saves	
ERA	Zavoals, 4.40 (4th)
Innings Pitched	Zavolas, 120.2 (1st)
	Zavolas, 121 (1st)
WHIP	Zavolas, 1.19 (1st)
	Webb, 41 (1st)

## SHUCKERS ALL-TIME (2015-21) -INCLUDING POSTSEASON

WON: 443 LOST: 389 PCT: .532

Date 6/9 Player Payton Henry

Umpire Austin Jones

Reason
Arguing Balls and Strikes from the Dugout



## WALK-OFF WINS

Date	Batter	Game-Winner	Inning	Score	Opponent
6/11	Cam Devanney	Sac Fly to score Mitch Longo	10	4-3	vs. MIS
7/10	Luis Castro	RBI single to score Yeison Coca	9	6-5	vs. BIR
9/18	Chad Spanberger	2-Run Homer	7	4-2	vs. TNS G1
9/18	Thomas Dillard	Bases-Loaded Walk	7	1-0	vs. TNS G2



# **Awards**

#### DOUBLE-A SOUTH PITCHER OF THE WEEK

Ethan Small - 5/31-6/6: (0-0, 0.00 ERA), 10.2 IP, 3 H, 6 BB, 19 K (led MiLB for Week) Jesus Castillo - 8/16-22: (0-0, 0.00 ERA), 6.0 IP, 3 H, 0 R, 1 BB, 2 K

## **DOUBLE-A SOUTH PLAYER OF THE WEEK**

Luis Castro (6/14-20) - .360/.360/.800/1.160, 2 2B, 3 HR, 7 RBI, 4 R Chad Spanberger (7/19-25) - .381/.435/.952/1.387, 3 2B, 3 HR, 11 RBI, 7 R Mitch Longo (9/14-19) - .500/.545/1.400, 2B, 2 HR, 5 RBI, 3 R

#### **DOUBLE-A SOUTH PLAYER OF THE MONTH**

Mitch Longo (September) - 11 G, .400/.413/.889/1.302, 3 2B,  $\overline{2}$  3B,  $\overline{5}$  HR, 12 RBI, 11 R, 5 SB, 18 H

2022 BILOXI SHUCKERS

### BREWERS MINOR LEAGUE PITCHER OF THE MONTH

Bowden Francis (May): (3-1, 3.86 ERA), 5 BB, 26 K, .222 BAA with Biloxi MLB Futures Game All-Star

Ethan Small

### BREWERS ROBIN YOUNT MINOR LEAGUE PITCHER OF THE YEAR

Ethan Smal

#### MILB.COM BREWERS ORGANIZATIONAL ALL-STARS

115

Thomas Dillard - 1B Korry Howell - OF Ethan Small - LHP



Ethan Small made 8 starts for the Shuckers en route to the Brewers' Minor League Pitcher of the Year award. Small pitched five hitless innings in his MGM Park debut on 5/15 and also tied the franchise record for strike



		GB	SOUTH	REC	GE
irmingham (CWS)	62-56		Mississippi (ATL)	67-44	
hattanooga (CIN)	58-54	1.0	Montgomery (TB)	62-55	8.0
ocket City (LAA)	54-56	4.0	Pensacola (MIA)	57-54	10.0
ennessee (CHC)	46-63	11.5	Shuckers (MIL)	45-69	23.5
, ,		***	,		9

NORTH	HOME	ROA
Birmingham (CHW)	3-3	1-5
D 1 10'1 (1 AA)	0.0	0.4

TOTALS	8-6	6-12	14-18	TOTALS	15-25	16-26	31-51	
Chattanooga (CIN)	0-0	0-0	0-0					
Tennessee (CHC)	3-1	3-3	6-4	Montgomery (TB)	4-8	2-10	6-18	
Rocket City (LAA)	2-2	2-4	4-6	Mississippi (ATL)	6-10	7-5	13-15	
Birmingham (CHW)	3-3	1-5	4-8	Pensacola (MIA)	5-7	7-11	12-18	
NORTH	HOME	ROAD	TOTAL	SOUTH	HOME	ROAD	TOTAL	
SHUCKERS VS. DOU	BLE-A 3	OUTH						



OPPONENTS

## Birmingham BARONS

1401 1st Avenue South Phone: (205) 988-3200 Birmingham, AL 35233 Fax: (205) 988-9698

www.barons.com @BhamBarons North Division 2021 Record: 62-56 League Titles: 1948, 1951, 1958, 1967, 1983, 1987, 1989, 1993, 2002, 2013

	TOTAL OTTICE
General Manager	Jonathan Nelson
Media Contact	Brad Klein (bklein@barons.com)
	Curt Bloom (cbgonzo@barons.com)

Divadeaser (cogonizo@barons.com)		
Fi	eld Staff	Visiting Team Hotel
Pitching Coach	Justin JirscheleRichard Dotson Charlie Romero	Hyatt Regency Birmingham - Wynfrey Hotel 1000 Riverchase Galleria, Birmingham, AL 35244 Phone(205) 705-1234
		Filotie(203) 703-1234

#### Justin Jirschele Manager

#### White Sox Top 20 Prospects By Baseball America

1998 2000 2000

2009-2010

at Birmingham (7:05 PM) at Birmingham (7:05 PM)

at Birmingham (7:05 PM) at Birmingham (7:05 PM)

.at Birmingham (6:30 PM)

.at Birmingham (4:00 PM) ..... Birmingham (6:35 PM)

Birmingham (6:35 PM)

. Birmingham (6:35 PM) . Birmingham (6:35 PM)

Birmingham (6:35 PM)
Birmingham (5:05 PM)

1. Colson Montgomery, SS	
2 Yolegui Cespedes OF	

- 3. Norge Vera, RHP
- 4. Wes Kath, 3B 5. Jose Rodriguez, SS

Bill Foster (HOF).
Satchel Paige (HOF).
Satchel Paige (HOF).
Willie Mays (HOF).
Tony La Russa.
Reggie Jackson (HOF).
Vida Blue.
Phil Gamer.
Bobby Thigpen.
Robin Ventura.
Frank Thomas (HOF).
Bo Jackson.
Mike Cameron.
Mike Cameron.

Mike Cameron ..... Magglio Ordonez ... Carlos Lee ...... Joe Crede ...... Jon Garland ....

Jon Garland .... Mark Buehrle .. Gordon Beckha Tyler Flowers .. Dayan Viciedo Jose Quintana

Jose Quintana . Trayce Thomps Marcus Semien.... Tim Anderson..... Carson Fulmer... Michael Kopech Eloy Jimenez.... Luis Robert.....

> April 19 April 20

April 21

April 22 April 23

April 24

May 10.

May 11 May 12

May 13 May 14

May 15

6. Andrew Dalquist, RHP 7. Jake Burger, 3B 8. Jared Kelley, RHP

Notable Alumni

2022 Schedule

- 9. Sean Burke, RHP
- 10. Matthew Thompson, RHP
- 11. Bryan Ramos, 3B
- 12. Jimmy Lambert, RHP 13. Jonathan Striever, RHP
- 14. Jason Bilous, RHP
- 15. Romy Gonzalez, SS/2B
- 16. Yolbert Sanchez, 2B/SS
- 17. Lenyn Sosa, SS 18. Micker Adolfo, OF 19. Tanner McDougal, RHP
- 20. Cristian Mena, RHP

#### The Chicago White Sox

Ballpark Name         Guaranteed R           Address         .333 West 35th Street, Chicago,           Phone         .(312) 6           Fax         .(312) 6           Website         .www.whitesox.	IL 60616 574-1000 574-5116
---	----------------------------------

#### Farm System

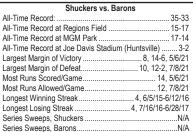
Triple-A	Charlotte Knights (International League)
Double-A	Birmingham Barons (Southern League)
High-A	Winston-Salem Dash (South Atlantic League)
Low-A	Kannopolis Cannon Ballers (Carolina League)

#### Minor League Complex

Complex	Camelback Ranch-Glendale
Address	10710 West Camelback Road
City	Glendale, AZ 85037
Phone	(623) 302-5200

Ballpark Name (Built)	Regions Field (2013)
2021 Total Attendance	417,324
Capacity	8,500
Dimensions	LF-320', CF-400', RF-325'
Press Box Phone	(205) 988-3200





Opponents



## Chattanooga LOOKOUTS

201 Power Alley

Phone: (423) 267-2208 Fax: (423) 267-4258

REI

Chattanooga, TN 37402 @ChattLookouts 2022 Record: 58-54

www.lookouts.com North Division League Titles: 1988, 2015, 2017



Jose Moreno Manager

1. Jose Barrero, SS

3. Nick Lodolo, LHP

2. Hunter Greene, RHP

Front Onice	
General Manager	Rich Mozingo
Media Contact	
Broadcaster	
	,

Field Staff	
Manager	Jose Moreno
Pitching Coach	Rob Wooten
Hitting Coach	Eric Richardson
Game Planning Coach	Nate Irving

6. Austin Hendrick, OF

7. Jay Allen, OF

8. Rece Hinds, 3B

_	Visiting Team Hotel	
	DoubleTree by Hilton	
	2322 Center Street	
	Chattanooga, TN 37421	
	Phone(504) 383-000	

#### Reds Top 20 Prospects By E

Notable Alumni
Notable Alumni
Harmon Killehrew (HOF)   1997, 1938   Ferguson Jenkins (HOF)   1944   1944   1944   1944   1944   1944   1945   1946
Ferguson Jenkins (HUF)         1994           Edgar Martinez         1985 1986           Reggie Sanders         1991           Dan Wilson         1991           Dan Wilson         1991           Trevor Hoffman         1991, 1992           Aaron Boone         1986, 1996           Jason LaRue         1998           Adam Dunn         2001           Mylly Mo Fears         2002           Willy Mo Fears         2003           Joey Wolt         2006           Jay Rruce         2007           Johnny Cuelto         2007           Jor Pederson         2013           Scott Schebler         2014           Corey Seager         2014
Ferguson Jenkins (HUF)         1994           Edgar Martinez         1985 1986           Reggie Sanders         1991           Dan Wilson         1991           Dan Wilson         1991           Trevor Hoffman         1991, 1992           Aaron Boone         1986, 1996           Jason LaRue         1998           Adam Dunn         2001           Mylly Mo Fears         2002           Willy Mo Fears         2003           Joey Wolt         2006           Jay Rruce         2007           Johnny Cuelto         2007           Jor Pederson         2013           Scott Schebler         2014           Corey Seager         2014
Reggle Sanders         1991           Dan Wilson         1991           Dan Wilson         1991           Trevor Hoffman         1991, 1992           Aaron Boone         1995, 1996           Jason LaRue         1998           Jason LaRue         1998           Adam Dunn         2001           Mily Mo Pera         2002           Edwin Encamacion         2003           Loner Salely         2004           Joe Horie         2007           John Y Cuelo         2007           Joe Pederson         2013           Yasiel Prüg         2013           Scott Schebler         2014           Corey Seager         2014
Dan Wilson         1991           Trevor Hoffman.         1991, 1992           Aaron Boone.         1985, 1996           Jason LaRue         1998           Adam Dunn.         2001           Auslin Keams         2002           Wily Mo Pene         2002           Edwin Encamacion.         2003 2004           Homer Bailey         2006           Jay Bruce.         2007           Johnny Cueto         2007           Joe Pederson         2013           Yasiel Prüg         2013           Scott Schebler         2014           Corey Seager         2014
Trevor Hoffman. 1991, 1992 Aaron Boone. 1998, 1996 Jason LaRue 1998 Jason LaRue 1998 Adam Dunn. 2001 Austin Kearns 2002 Edwin Encamacion 2002 Edwin Encamacion 2003 Joey Volto 2006 Joey Volto 2006 Joey Volto 2006 Joey Gerson 2011 Joe Pedeson 2013 Sootl Schebler 2013 Sootl Schebler 2014 Corey Seager 2014
Aaron Boone         1985, 1996           Jason LaRue         1918           Adam Dunn         2001           Austin Keans         2002           Wily Mo Pene         2002           Edwin Encamacion         2003           Homer Bailey         2006           Joey Volto         2006           Jay Bruce         2007           Johnny Cueto         2007           Joe Pederson         2013           Yasiel Prüg         2013           Scott Schebler         2014           Corey Seager         2014
Jason LaRue         1998           Adam Dunn         2001           Austin Kearns         2002           Willy Mo Pena         2022           Edwin Encamacion         2003           Josey Votto         2006           Joey Votto         2006           John William         2007           John William         2007           Vassiel Pluig         2013           Scott Schebler         2014           Corey Seager         2014
Adam Dunn.         2001           Auslin Keans         2002           Wily Mo Pene         2002           Edwin Encamacion.         2033 2004           Homer Bailey         2006           Joey Volto         2006           Jay Bruce.         2007           Johnry Cueto         2007           Joe Pederson         2013           Yasiel Prüg         2013           Scott Schebler         2014           Corey Seager         2014
Austin Keans         2002           Willy Mo Pena         2002           Edwin Encamacion         2003, 2004           Homer Balley         2006           Joey Votto         2006           Jayly Struce         2007           Johnny Cuclo         2013           John Step Cuclo         2013           Scott Schebler         2014           Scott Schebler         2014           Corey Seager         2014
Wify Mo Pena         2002           Experience         2003,2004           Homer Bailey         2006           Joey Volto         2006           Jay Bruce         2007           Johnny Cueto         2007           Joe Pederson         2013           Yasiel Prüg         2013           Scott Schebler         2014           Corey Seager         2014
Edwin Encamacion         2003, 2004           Homer Bailey         2006           Joey Votto         2006           Jay Struce         2007           Johnny Cuclo         2007           Vesiel Plug         2013           Scott Schebler         2014           Corey Seager         2014
Joey Volto         2006           Jay Bruce         2007           Johnny Cueto         2007           Joe Pederson         2013           Yasiel Pulg         2013           Scott Schebler         2014           Corey Seager         2014
Jay Bruce         2007           Johnny Cuelo         2007           John Sederson         2013           Yasiel Puig         2013           Sootl Schebler         2014           Corey Seager         2014
Johnny Cuelo         2007           Job Péderson         2013           Yasiel Puig         2013           Scott Schebler         2014           Corey Seager         2014
Joc Péderson         2013           Yasiel Pulg         2013           Scott Schebler         2014           Corey Seager         2014
Yasie Puig.         2013           Scott Schebler         2014           Corey Seager         2014
Scott Schebler
Corey Seager
Corey Seager
Misural Cono
Miguél Sano.         2015           Byron Buxton         2015
Max Kepler 2015
Mitch Garver 2016
Niko Goodrum
LaMonte Wade Jr 2017
Zack Littell 2017
Randy Rosario
Dereck Rodriguez
Luis Arraez

June 14	at Chattanooga (6:15 PM)
June 15	at Chattanooga (11:15 AM)
June 16	at Chattanooga (6:15 PM)
June 17	at Chattanooga (6:15 PM)
June 18	at Chattanooga (6:15 PM)
June 19	at Chattanooga (1:15 PM)
August 23	
August 24	
August 25	
August 26	
August 27	Chattanooga (6:35 PM)
August 28	

Shuckers vs. Lookouts		
All-Time Record:	33-21	
All-Time Record at AT&T Field	12-13	
All-Time Record at MGM Park	21-8	
Postseason (SL Championship 2015)	L 2-3	
Largest Margin of Victory	9, 14-5, 4/29/19	
Largest Margin of Defeat	10, 12-2, 6/21/18	
Most Runs Scored/Game	14, 4/29/19	
Most Runs Allowed/Game	12, 6/21/18	
Longest Winning Streak	5, 7/12-7/16/19	
Longest Losing Streak	4, 4/25-4/28/19	
Series Sweeps, Shuckers5		

Baseball America	
11. Mat Nelson, C	16. Christian Roa, RHP
12. Jose Torres, SS	17. Tyler Callihan, 2B
13. Carson Spiers, RHP	18. Ivan Johnson, 2B
14. Allan Cerda, OF	<ol><li>Daniel Vellojin, C</li></ol>
15 Dauri Moreta PHP	20 T   FriedLOF

#### The Cincinnati Reds

## Farm System

Triple-A	Louisville Bats (International League)
Double-A	Chattanooga Lookouts (Southern League)
	Dayton Dragons (Midwest League)
	Daytona Tortugas (Florida State League)

#### Minor League Complex

Complex	Goodyear Ballpark
	1933 S. Ballpark Way
City	Goodyear, AZ 85338
Phone	(623) 882-3120

Ballpark Name (Built)	
Capacity	6,362
DimensionsPress Box Phone	



Media Information



## Mississippi BRAVES

1 Braves Way

Rances

Pearl, MS 39208 www.mississippibraves.com South Division

Phone: (601) 932-8788 Fax: (601) 936-3567 @MBraves

League Titles: 2008, 2021

2022 Record: 67-44



**Bruce Crabbe** Manager

#### Front Office General Manager.... .....Pete Laven ......Chris Harris Broadcaster .....

Field Staff			
Manager	Bruce Crabbe		
Pitching Coach	Bo Henning		
Hitting Coach	Mike Bard		
Coach	Angel Flores		

Visiting Team Hotel		
Hilton Garden Inn, Jackson Flowood		
118 Laurel Park Cove		
Flowood, MS 39232		
Phone(601) 487-0800		

#### Braves Top 20 Prospects By Baseball America

1.	Michael Harris, OF
2.	Shea Langeliers, C

- 3. Cristian Pache, OF 4. Kyle Muller, LHP 5. Spencer Strider, RHP
- 6. Drew Waters. OF 7. Braden Shewmake, SS 8. Bryce Elder, RHP
- 9. Ryan Cusick, RHP 10. Jesse Franklin, OF
- 11. Freddy Tarnok, RHP 12. Vaughn Grissom, SS/3B 13. Tucker Davidson, LHP
- 14. Joey Estes, RHP 15. Jared Shuster, LHP
- 16. Darius Vines, RHP
- 17. Spencer Schwellenbach 18. AJ Smith-Shawver, RHP
- 19. Daysbel Hernandez, RHP
- 20. Brooks Wilson, RHP

#### Notable Alumni

Jeff Francoeur		.2005	٥
Brian McCann		2005	5
Yunel Escobar		2006	
Jarred Saltalamacchia	2006.	200	7
Matt Young			
Freddie Freeman	.2007	2000	?
Jayson Heyward		2005	9
Brandon Beachy		2005	9
Craig Kimbrel		2009	9
Mike Minor		2010	)
Andrelton Simmons		.2012	2
Christian Bethancourt			
Mallex Smith	2015-	-2016	ì
Rio Ruiz		2015	5
Sean Newcomb			
Dansby Swanson			
Ozzie Albies.		2010	,
Johan Camargo			
Max Fried.		2010	,
Mike Soroka			
Ronald Acuna		2011	,
Touki Toussaint		.2018	Ş
lan Anderson			
Drew Waters		2019	9

A 11.40	2022 Schedule vs. Mississippi (6:35 PM
	vs. Mississippi (6:35 PM
	vs. Mississippi (1:05 PM
May 17	
May 18	
	@ Mississippi (6:35 PM
	@ Mississippi (6:35 PM
	@ Mississippi (6:35 PM
May 22	@ Mississippi (2:05 PM
June 28	vs. Mississippi (6:35 PM
	vs. Mississippi (6:35 PM
	vs. Mississippi (6:35 PM
	vs. Mississippi (6:35 PM
July 2	vs. Mississippi (6:35 PM
July 3	vs. Mississippi (6:05 PM
August 2	
	@ Mississippi (6:35 PM
August 4	@ Mississippi (6:35 PM
August 6	
	vs. Mississippi (6:35 PM
September 7	vs. Mississippi (6:35 PM
September 8	vs. Mississippi (6:35 PM
September 9	vs. Mississippi (6:35 PM
	vs. Mississippi (6:35 PM
September 11	vs. Mississippi (5:05 PM

### The Atlanta Braves

Rallnark Name		Truist Park
	Battery Avenue Southea	
Fax		(404) 614-1391
Website		www.braves.com
	Farm System	
Triple-A	Gwinnett Stripers (	(International League)

## e-A......Mississippi Braves (Southern League) High-A.....Rome Braves (South Atlantic League) Low-A.....Augusta GreenJackets (Carolina League)

### Minor League Complex

ComplexCoolToday Par	k
Address	
City Venice, FL 3429	3
Phone (941) 413-500	0

#### Home Facility

	Trustmark Park (2005)
2021 Total Attendance	292,864
Capacity	8,480
Dimensions	LF-335', CF-402', RF-332'
Press Box Phone	(601) 664-7712

Shuckers vs. Braves		
All-Time Record:	71-68	
All-Time Record at Trustmark Park*	36-34	
All-Time Record at MGM Park	32-32	
Largest Margin of Victory	12, 13-1, 7/24/21	
Largest Margin of Defeat 10, (2x)	Last: 11-1, 5/29/18	
Most Runs Scored/Game 14 (3x), 8/24/19	9, 5/16/21, 7/21/21	
Most Runs Allowed/Game	16, 9/2/21	
Longest Winning Streak 6 (2x), 6/12-7/	2/15, 7/20-7/25/21	
Longest Losing Streak	5 8/10-8/14/21	

Series Sweeps, Shuckers ......6g (1x, 7/20-7/25/21) Series Sweeps, Braves ......N/A



<sup>\*</sup> The Shuckers went 3-2 in five games as home team in Pearl in 2015

Opponents

# Montgomery

League Titles: 2006, 2007

# BISCUITS





200 Coosa Street Montgomery, AL 36104 www.biscuitsbaseball.com South Division

Fax: (334) 323-2225 @BiscuitBaseball 2021 Record: 62-55

Phone: (334) 323-2255



Morgan Ensberg Manager

	Front Office
General Manager	Michael Murphy
Media Contact	Chris Adams-Wall (cadamswall@biscuitsbaseball.com)
Broadcaster	Chris Adams-Wall

Field Staff	
Manager	Morgan Ensberg
Pitching Coach	Jim Paduch
Hitting Coach	Wuanner Rincones
	Sean Smedley

	Visiting Team Hotel
_	Tru by Hilton - Prattville
	2633 Legends Parkway
	Prattville, AL 36066
	Phone(205) 613-1705

#### Rays Top 20 Prospects By B

1. Shane Baz, RHP
2. Josh Lowe, OF
3. Vidal Brujan, 2B/OF
4. Taj Bradley, RHP
5. Curtis Mead, 3B/1B

Shane Baz.

- 6. Greg Jones, SS 7. Carson Williams, SS
- 8. Xavier Edwards, 2B 9. Cole Wilcox, RHP 10. Willy Vasquez, SS

o. Our lis Micau, ob/ 15	10. Willy Vasquez, 00
Notab	le Alumni
Joey Gathright	
Scott Kazmir	2004
Melvin Upton Jr	2004
	2004-2005
Delmon Young	2005
Evan Longoria	2006-2007
David Price	2008
Desmond Jennings	2009
	2009
	2010
	2011
	2013
	2014
	2015
	2015
	2016
Brett Honeywell	2016-17
	2017-18
	2018
	2018
	2019
	2019
	2019
	2013

2021 Schedule	
May 3@	Montgomery (6:35 pm)
May 4@	Montgomery (6:35 pm)
May 5@	Montgomery (6:35 pm)
May 6@	Montgomery (6:35 pm)
May 7@	Montgomery (6:05 pm)
May 8@	Montgomery (3:33 pm)
May 24vs.	Montgomery (6:35 pm)
May 25vs.	Montgomery (6:35 pm)
May 26vs.	Montgomery (6:35 pm)
	Montgomery (6:35 pm)
	Montgomery (6:35 pm)
May 29vs.	Montgomery (5:05 pm)
	Montgomery (6:35 pm)
	Montgomery (6:35 pm)
July 7@	Montgomery (6:35 pm)
	Montgomery (6:35 pm)
	Montgomery (6:05 pm)
July 10@	Montgomery (3:33 pm)
	Montgomery (6:35 pm)
July 31vs.	
	Montgomery (6:35 pm)
	Montgomery (6:35 pm)
	Montgomery (6:35 pm) Montgomery (6:35 pm)
	Montgomery (6:05 pm)
	Montgomery (2:05 pm)
	, (=)

y Baseball America	
11. Carlos Colmenarez, SS	16. Cooper Kinney, 2B/3B
12. Seth Johnson, RHP	17. JJ Gross, RHP
13. Sandy Gaston, RHP	<ol><li>Nick Bitsko, RHP</li></ol>
14. Ian Seymour, LHP	19. Austin Shenton, 3B
15. Colby White, RHP	20. Jonathan Aranda, 2B

#### The Tampa Bay Rays

Address1 Phone Fax	Tropicana Field Tropicana Drive, St. Petersburg, FL 33705 (727) 825-3137 (727) 825-3365
Website	www.raysbaseball.com
	Farm System
Double-A	

### Minor League Complex

... Charleston RiverDogs (Carolina League)

Complex	Charlotte Sports Park
Address	2300 El Jobean Road
City	Port Charlotte, FL 33948
	(941) 206-4487

	Riverwalk Stadium (2004)
Capacity	
	(334) 323-2255

Shuckers vs. Bisc	uits
All-Time Record:	35-47
All-Time Record at Riverwalk Stadium.	19-28
All-Time Record at MGM Park	16-19
Largest Margin of Victory	8, 8-0, 4/8/18
Largest Margin of Defeat	15, 17-2, 6/9/16
Most Runs Scored/Game	11, 6/19/15
Most Runs Allowed/Game	17, 6/9/16
Longest Winning Streak	
Longest Losing Streak	. 11, 6/23/21-7/18/21
Series Sweeps, Shuckers	N/A
Series Sweeps, Biscuits	

Opponents

Royce Lewis ..

#### Pensacola

#### BLUE WAHOOS



**OPPONENTS** 

351 West Cedar Street Pensacola, FL 32502 www.bluewahoos.com South Division League Titles: 2017

Phone: (850) 934-8444 Fax: (850) 791-6256 @BlueWahoosBball 2022 Record: 57-54



**Kevin Randel** Manager

1. Eury Perez, RHP

2. Kahlil Watson, SS 3. Sixto Sanchez, RHP

Front Office
Jonathan Griffith
Erik Bremer

Field	Staff
Manager	Kevin Randel
Pitching Coach	Dave Eiland
Hitting Coach	Scott Seabol
Defensive Coach	Frank Moore

6. Jake Eder, LHP 7. Peyton Burdick, OF

8. Jose Salas, SS

Visiting Team Hotel Hilton Garden Inn - Pensacola Airport 1144 Airport Blvd. Pensacola, FL 32504 Phone ..... ....(850) 479-8900

### Twins Top 20 Prospects By Baseball America

<ol><li>Edward Cabrera, RHP</li></ol>	9. lan Lewis, 2B
5. Max Mayer, RHP	10. JJ Bleday, OF
o. max mayor, run	10.00 Bloddy, Of
Notabl	le Alumni
Didi Gregorius	2012
Billy Hamilton	2012
Donnie Joseph	
Michael Lorenzen	
Robert Stephenson	
	2016
	2016
Luis Castillo	
Tanner Rainey	
Nick Senzel	
Pouce Louis	2010

000 vs.	Pensacola Pensacola Pensacola Pensacola Pensacola Pensacola Pensacola Pensacola Pensacola Pensacola Pensacola Pensacola Pensacola	(6:35 (4:05 (6:35 (6:35 (6:35 (6:35 (1:05 (6:35 (6:35 (6:35	pm) pm) pm) pm) pm) pm) pm) pm) pm) pm)
. vs. vs. vs. vs. vs. vs. vs. vs. vs. vs	Pensacola Pensacola Pensacola Pensacola Pensacola Pensacola Pensacola Pensacola Pensacola Pensacola Pensacola Pensacola	(4:05) (6:35) (6:35) (6:35) (6:35) (1:05) (6:35) (6:35)	pm) pm) pm) pm) pm) pm) pm) pm) pm)
vs.	Pensacola Pensacola Pensacola Pensacola Pensacola Pensacola Pensacola Pensacola Pensacola Pensacola	(6:35 (6:35 (6:35 (6:35 (6:35 (6:35 (6:35 (6:35	pm) pm) pm) pm) pm) pm) pm) pm)
vs.	Pensacola Pensacola Pensacola Pensacola Pensacola Pensacola Pensacola Pensacola Pensacola	(6:35 (6:35 (6:35 (6:35 (6:35 (6:35 (6:35	pm) pm) pm) pm) pm) pm) pm)
vs.	Pensacola Pensacola Pensacola Pensacola Pensacola Pensacola Pensacola Pensacola	(6:35 (6:35 (6:35 (1:05 (6:35 (6:35	pm) pm) pm) pm) pm) pm) pm)
. vs. vs. vs vs	Pensacola Pensacola Pensacola Pensacola Pensacola Pensacola Pensacola	6:35 (6:35 (1:05 (6:35 (6:35 (6:35	pm) pm) pm) pm) pm) pm)
vs. vs. @@@@	Pensacola Pensacola Pensacola Pensacola Pensacola Pensacola	(6:35 (1:05 (6:35 (6:35 (6:35	pm) pm) pm) pm)
.v	Pensacola Pensacola Pensacola Pensacola Pensacola	(1:05 (6:35 (6:35 (6:35	pm) pm) pm)
	Pensacola Pensacola Pensacola Pensacola	(6:35 (6:35 (6:35	pm) pm)
 	Pensacola Pensacola Pensacola	6:35 (6:35	pm)
@ @	Pensacola Pensacola	(6:35	
⊚	Pensacola		nm)
.@			
	Pensacola		
VS.	Pensacola	(5:05)	pm)
@			
	Pensacola	(4:05	pm)
	. vs. vs vs	vs. Pensacola vs. Pensacola vs. Pensacola @ Pensacola @ Pensacola @ Pensacola @ Pensacola @ Pensacola	@ Pensacola (6:35 @ Pensacola (6:35 @ Pensacola (6:35

11. Dax Fulton, LHP	16. Zach McCambley, RHP
12. Joe Mack, C	<ol><li>Cody Morissette, 2B</li></ol>
13. Jose Devers, SS	18. Yiddi Cappe, SS
14. Braxton Garrett, LHP	19. Jordan McCants, SS
15. Nasim Nunez, SS	20. Jordan Holloway, RHP

#### The Miami Marlins

Ballpark Name	LoanDepot Park
Address	501 Marlins Way, Miami, FL 33125
Phone	(305) 480-1300
Wahsita	marline com

#### Farm System

Triple-A Jac	ksonville Jumbo Shrimp (International League)
Double-A	Pensacola Blue Wahoos (Southern League)
High-A	Beloit Snappers (Midwest League)
Low Class-A	Jupiter Hammerheads (Florida State League)

### Minor League Complex

	Roger Dean Chevrolet Stadium
City	Jupiter, FL 33458 (561) 775-1818

Ballpark Name (Built)	Blue Wahoos Stadium (2012)
2021 Total Attendance	366,342
Capacity	5,038
Dimensions	LF-342', CF-400', RF-335'
Press Box Phone	(850) 934-8444

Shuckers vs. Blue Wahoos			
All-Time Record:	69-66		
All-Time Record at Blue Wahoos Stadium	37-41		
All-Time Record at MGM Park	32-25		
Postseason (SL South 2015, 2018, 2019)	9-3		
Largest Margin of Victory	8 (2x), 10-2, 7/26/15, 8/5/21		
Largest Margin of Defeat	9, 2x, last: 11-2, 5/4/19		
Most Runs Scored/Game			
Most Runs Allowed/Game			
Longest Winning Streak			
Longest Losing Streak	5. 6x. last: 7/2/21-8/4/21		
Series Sweeps, Shuckers	5q, 2x, last: 6/7-6/11/19		
Series Sweens. Blue Wahoos	N/A		





# Rocket City

TRASH PANDAS 8121 Madison Blvd Suite 102

Madison, AL 35758

www.trashpandasbaseball.com North Division League Titles:

Phone: (256) 325-1403

@trashpandas 2021 Record: 54-56



**Andy Schatzley** Manager

	Front Of
Seneral Manager	

......Garrett Fahrmann 

Field Staff Manager .....Andy Schatzley Pitching Coach ......Michael Wuertz Hitting Coach......Kenny Hook

**Visiting Team Hotel** 

AVID Hotel 125 Graphics Dr. Madison, AL 35758

Phone ......(256) 325-1800

#### Angels Top 20 Prospects By Baseball America

- 1. Reid Detmers, LHP
- 2. Sam Bachman, RHP
- 3. Kyren Paris, SS/2B
- 5. Jeremiah Jackson, SS/2B
- 4. Jordyn Adams, OF

June 16

June 17

June 18 June 19 June 20. August 24 August 25

August 26 August 27 August 29

- 6. Ky Bush, LHP 7. Arol Vera, SS 8. Denzer Guzman, SS
- 9. Landon Marceaux, RHP

ule

@ Rocket City (6:35 pm)

w.vs. Rocket City (6:35 pm)

.vs. Rocket City (6:35 pm)

- 10. Alexander Ramirez, OF
- 11. Austin Warren, RHP 12. Chase Silseth, RHP
- 13. Davis Daniel, RHP 15. Jose Marte, RHP
- 14. D'Shawn Knowles, OF
- 16. Chris Rodriguez, RHP 17. Adrien Placencia, 2B/SS
- 18. Janson Junk, RHP 19. Orlando Martinez, OF
  - 20. Luke Murphy, RHP

## Rocket City Trash Pandas Notable Alumni

2022 Schedule

## The Los Angeles Angels of Anaheim

Ballpark Name.	Angel Stadium of Anaheim
Address	. 2000 E Gene Autry Way, Anaheim, CA 92806
Phone	(714) 940-2000
Fax	N/A
Website	www.angels.com

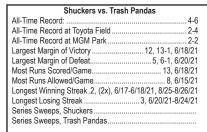
#### Farm System

Triple-A	Salt Lake Bees (Pacific Coast League)
Double-A	. Rocket City Trash Pandas (Southern League)
Advanced Clas	s-ATri-City Dust Devils (Northwest League)
Low Class-A	Inland Empire 66ers (California League)

### Minor League Complex

Complex	Tempe Diablo Stadium
	2200 W Alameda Dr.
City	Tempe, AZ 85282
Phone	(480) 350-5205

Ballpark Name (Built)	Toyota Field (2020)
2021 Total Attendance	469,362
Capacity	7,000
Dimensions	LF - 326, CF - 400, RF - 326
Press Box Phone	







## Tennessee SMOKIES

3540 Line Drive Phone: (865) 286-2300 Kodak, TN 37764 Fax: (865) 523-9913 @SmokiesBaseball www.smokiesbaseball.com North Division 2021 Record: 46-63 League Titles: 1974, 1978, 2004

11. James Triantos, 2B/SS

12. Miguel Amaya, C

13. Kevin Made, SS



Michael Ryan Manager

2. Cristian Hernandez, SS

4. Pete Crow-Armstrong, OF

3. Brailyn Marquez, LHP

1. Brennan Davis, OF

	Front Office
General Manager	Tim Voll
	Mick Gillispie (smokiesonradio@yahoo.com
Broadcaster	Mick Gillispie
Field Staff	Visiting Team Hotel

Field Staff		
Manager	Michael Ryan	
Pitching Coach	Jamie Vermilyea	
Hitting Coach	Rick Strickland	
Asst. Hitting Coach	Will Remillard	

6. Kevin Alcantara, OF

7. Caleb Killian, RHP

8. Owen Caissie, OF

9. DJ Herz, LHP

## Hampton Inn & Suites 105 Stadium Drive Kodak, TN 37764 Phone ......(865) 465-0590

16. Ryan Jensen, RHP 17. Ed Howard, SS

18. Kohl Franklin, RHP

### Cubs Top 20 Prospects By Baseball America

5. Jordan Wicks, LHP	10. Yohendrick Pinango, OF
Hal McRae	Alumni
Hal McRae	1967
Harold Baines Tony La Russa (Mgr) (HOF)	1978
Tony La Russa (Mgr) (HOF)	1978
Fred McGriff	
Cecil Fielder	
David Wells	
Pat Hentgen	
Jeff Kent	
Shawn Green	
Carlos Delgado	1993
Chris Carpenter	1995-1996, 2002-2003
Roy Halladay	1997, 2001
Vernon Wells	
Michael Young	
Jason Isringhausen	
Yadier Molina	
Dan Uggla	2005
Jeff Samardzija	2007-2008
Ryne Sandberg (Mgr)	2009
Starlin Castro	
Chris Archer	
Kyle Hendricks	2013
Kris Bryant	2014
Jake Arrieta	2014
Albert Almora Jr	
Wilson Contreras	2015
Kyle Schwarber	2015
Jörge Soler	
lan Happ David Bote	
Nico Hoerner	

June 7	2022 Schedulevs. Tennessee (6:35 pm)
June 8	vs. Tennessee (6:35 pm)
June 9	vs. Tennessee (6:35 pm)
June 10	vs. Tennessee (6:35 pm)
June 11	vs. Tennessee (6:35 pm)
June 12	vs. Tennessee (5:05 pm)
July 12	
Julý 13	
July 14	
Julý 16	
July 17	
	• , , ,



<ol><li>Reggie Preciado, 3B</li></ol>	19. Chase Strumpf, 3B/2B		
15. Nelson Velazquez, OF	20. Alexander Canario, OF		
The Chicago Cubs			
Ballpark Name	Wriglev Field		
Address 1060 West Addison Street, Chicago, IL 60613			
Phone	(773) 404-2827		
Fax	(773) 404-4129		
Waheita	www.cube.com		

i aiii Systeiii	
Triple-A	lowa Cubs (International League)
Double-A	Tennessee Smokies (Southern League)
Advanced Class-A	South Bend Cubs (Midwest League)
Low Class-A	Myrtle Beach Pelicans (Carolina League)

Farm Syctom

### Minor League Complex ..... Sloan Park City ......Mesa, AZ 85201 Phone ......(480) 668-0500

Home Facility	
Ballpark Name (Built)	Smokies Stadium (2000)
2021 Total Attendance	416,879
Capacity	6,000
Dimensions	LF-330', CF-400', RF-330'
Press Box Phone	(865) 286-2353

Shuckers vs. Smokies		
All-Time Record:	34-26	
All-Time Record at Smokies Stadium	15-16	
All-Time Record at MGM Park	19-10	
Largest Margin of Victory	7, 9-2, 7/13/15	
Largest Margin of Defeat	8, 11-3, 9/3/15	
Most Runs Scored/Game	9, 2x, last 5/21/16	
Most Runs Allowed/Game	11, 9/3/15	
Longest Winning Streak	6, 8/14/17-7/22/18	
Longest Losing Streak	5, 5/23/16-5/27/17	
Series Sweeps, Shuckers5g	2x, last: 8/7-8/11/19	
Series Sweeps, Smokies	N/A	



SOUTHERN LEAGUE

Regional Supervisor: Ronny Richardson

Roster Limits: 28 active players for the duration of the season. (No eligibility rules)

**2022 Opening Date:** April 8 **2022 Closing Date:** September 18

**Playoffs:** For the 2022 season, the Southern League will once again go with first and second half winners from each division meeting in the postseason. The two South Division teams and two North Division teams will play a best-of-three divisional series, with the two winners meeting in a best-of-three Championship series.

## Double-A South/Division Structure (with affiliation)

North Division

South Division Biloxi Shuckers (Milwaukee) Pensacola Blue Wahoos (Miami) Mississippi Braves (Atlanta) Montgomery Biscuits (Tampa Bay)

Birmingham Barons (Chicago-AL) Chattanooga Lookouts (Cincinnati) Tennessee Smokies (Chicago-NL) Rocket City Trash Pandas (Los Angeles-AL)



In 2013, the Southern League of Professional Baseball Člubs announced the creation of the Southern League Hall of Fame, sharing its inaugural Class of 2014 with the 50th anniversary of the "modern era" of the League, which began in 1964. The purpose of the Southern League Hall of Fame was to honor individuals for their accomplishments and/or contributions to the League on the field of play or in an administrative role.

### Inaugural Inductees

Billy Hitchcock Southern League Jimmy Bragan Southern League Huntsville Stars & SL Don Mincher Reggie Jackson J. Frank Burke Birmingham A's Chattanooga Lookouts Rosemary Hovatter Huntsville Stars Memphis Chicks Bo Jackson Jacksonville Suns Peter Bragan, Sr. Dale Murphy Savannah Braves Mike Darr Mobile BayBears Alan Trammell Montgomery Rebels Tim Wakefield Carolina Mudcats Ryne Sandberg Tennessee Smokies

### Class of 2015

Scott Brosius Huntsville Stars Rollie Fingers Birmingham A's Frank Thomas Birmingham Barons Trevor Hoffman Chattanooga Lookouts Razor Shines Memphis, Birmingham, Lookouts Randy Johnson Jacksonville Expos Chipper Jones Greenville Braves Turner Ward Mobile BayBears Montgomery Rebels Lou Whitaker Jason Kendall Carolina Mudcats Carlos Delgado Knoxville Smokies Harmon Killebrew Chattanooga Lookouts

#### Class of 2016

Peter Bragan, Jr.
Larry Schmittou
John Shoemaker
Larry Ward

Jacksonville Suns
Chattanooga Lookouts

## Class of 2017

Tom Glavine Greenville Braves
Gabe Kapler Jacksonville Suns
Tony La Russa Mobile, Birmingham, Knoxville

#### Class of 2018

Curt Bloom
Terry Francona
Andrés Galarraga
Willie Mays

Huntsville Stars, Birmingham
Memphis Chicks, Birmingham
Jacksonville Suns
Birmingham Black Barons

#### Class of 2019

Joe Engel Chattanooga Lookouts
Roy Halladay Knoxville/Tennessee Smokies
Sal Rende Chattanooga Lookouts, Memphis
Larry Walker Jacksonville Expos

### Class of 2020

Sparky Anderson Asheville Tourists
Edgar Martinez Chattanooga Lookouts
Frances Crockett Ringley Charlotte O's
Brian Snitker Greenville & Mississippi Braves
Wade Vadakin Mobile BayBears





ALL-TIME ROSTER					
	L (10)			S (20)	
Lambson, Mitch	LHP '	2016	Salas, Javier	RHP	2016-17
LaTorre, Tyler	C	2015	Sanchez, Miguel	RHP	2018
Lee, Brett	LHP	2016	#Santana, Domingo		2016
Lenord, Patrick	1B	2019	Scott, Tayler	RHP	2016-17
#Logan, Boone	LHP	2018	Seferina, Darren	INF	2018
Longo, Mitch	OF	2021	Segovia, Joantgel	OF	2019
Lopez, Jorge Lujano, Jesus	RHP OF	2015-17 2021	Seidenberger, Trevor Shaffer, Richie	INF/OF	2015 2018
Luna, Carlos	RHP	2021	Shaw, Nick	INF	2015-16
Lutz, Tristen	OF	2021	Small, Ethan	LHP	2021
Luiz, mistori	Oi	2021	Smith, Gage	RHP	2016
	M (13)	0045.40	#Smith, Will	LHP	2016
Macias, Brandon	INF	2015-16	Snow, Forrest	RHP	2017
Magnifico, Damien	RHP	2015 2015	Spanberger, Chad	OF/INF RHP	2021
Marzec, Eric		2018-19	Spurlin, Tyler	OF	2016-17, '19 2017-18
McDowell, Max McFarland, Chris	C INF	2016-19	Stokes Jr., Troy Strzelecki, Peter	RHP	2017-16
Medeiros, Kodi	LHP	2018	Strong, Mike	LHP	2015
Mejia, Natanael	C	2017	Supak, Trey	RHP	2018-19
Middlebrooks, Will		2016	+Suter, Brent	LHP	2015, '19
+Miley, Wade	LHP	2018	· outor, Bront		2010, 10
Mitchell, Garrett	OF	2021		T (6)	
Mojica, Johan	C	2018	Taylor, Tyrone	OF '	2015-17
Moore, Dylan	INF/OF	2018	Thomas, Dillon	OF	2018-19
Murray, A.J.	С	2017	Tillman, Daniel	RHP	2016
•			+Topa, Justin	RHP	2019, '21
<del></del>	N (2)		Torres-Costa, Quintin		2017-18
Noriega, Gabriel	INF .	2016-18	Turang, Brice	INF	2021
Nottingham, Jacob		2016-17		11.741	
Obispo, Wirfin	<i>O (8)</i> RHP	2015	Uhen, Josh	<i>U (1)</i> RHP	2016-18
Olczak, Jon	RHP	2018-19	Onon, ocon	TATI	2010 10
O'Neill, Michael	OF	2019		V (4)	
Orf, Nathan	INF	2015-16	Vennaro, Zach	RHP	2021
Ortéga, Angel	INF	2016-17	Ventura, Angel	RHP	2016-18
Ortega, Jorge	RHP	2015-16	Viramontes, Martin	RHP	2015-16
Ortiz, Luis	RHP	2016-18	#Vogt, Stephen	С	2018
Otero, Andy	LHP	2021		M/ (44)	
	P (9)		#Wahl, Bobby	<i>W (11)</i> RHP	2021
Palma, Alexander	OF/DH	2021	Wagner, Tyler	RHP	2015
+Peralta, Freddy	RHP	2017	Wang, Wei-Chung		2016
#Peralta, Wily	RHP	2015	Webb, Braden	RHP	2018-19, '21
Perdomo, Angel	LHP	2019	Weisenburger, Adam	C	2015
Perrin, Jon	RHP	2016-18	Wilkerson, Aaron	RHP	2017
Peterson, Stephen	LHP	2016	Williams, Devin	RHP	2019
Phillips, Brett	OF	2015-16	Williams, Taylor	RHP	2017
Ponce, Cody	RHP	2017-18	Wilson, Weston	INF	2018-19
Poppe, Tanner	RHP	2015	Woodruff, Brandon		2016
	R (15)		Wren, Kyle	OF	2015-16
Ramirez, Nick	INF/LHP	2015-16, 18/2017-18		Z (1)	
Rasmussen, Drew		2019	Zavolas, Noah	RHP	2021
Ray, Corey	OF	2018-19			
Reed, Michael	OF	2015, '17			y, 208 players have
Reynolds, Danny	RHP	2018			(96 position players
Rijo, Wendell	INF	2017-18			Clayton Andrews &
Rincon, Junior	RHP	2016			both a pitcher and
Rios, Kekai	C	2021		nave been in	ncluded in both cat-
Rivera, Yadiel	INF	2015	egories)		
Roache Victor	ΩF	2015-17			

2015-17

2017-18

2018-19 2019 2015

2021

**BOLD** - Played in Major Leagues

- \* Only appeared in postseason
- # Rehab Assignment + Played for Shuckers as Minor League player and appeared on Rehab Assignment

Robinson, Cam RHP Rodriguez, Wuilder RHP Roegner, Cameron LHP

Roaché, Victor

Rojas, Robie

Ross, Austin

OF

С

ŘHP

Opponents

				Aı	LL <b>-T</b> IME ROSTER
	MANAGER (2)			HITTING COACH (4)	
Subero, Carlos	.,	2015	Guerrero, Sandy	•	2015-17
Guerrero, Mike	PITCHING COACH (4)	2016-21	LeBoeuf, Al Santin, Danny		2018 2019
Hook, Chris	777 07711110 0071011 [4]	2015-17	Caufield, Chuckie		2019
Chavarria, Dave		2018			
Milacki, Bob		2019	D. I. OI	TRAINER (4)	0045.40
Childs, Nick		2021	Patera, Steve Creighton, Kevan		2015-16 2017-18
3	STRENGTH COACH (2)	)	Bodenhamer, Jeff		2017
Dine, Nate Morriss, Jason		2015-19 2021	Paxon, Jeff		2021
NUMERICAL ROS					
	(5)	9 (7	2015		
Shaw, Nick Garcia, Omar	2015 2016	Phillips, Brett Betancourt, Javier	2016	Taylor, Tyrone Stokes Jr., Troy	2015-17 2018
Ray, Corey	2018	Iskenderian, George	2017	Alvarez, Alexander	2019
Caldwell, Bruce	2019	Rijo, Wendell	2017	Henry, Payton	2021
Erceg, Lucas	2021	Houle, Dustin	2018	Dillard, Thomas	2021
2	(6)	Hummel, Cooper	2019	46 /	(E)
	<u>(6)</u> 2015	Lutz, Tristen	2021	Cuerrore Sandy (HC	
Arcia, Orlando Ortega, Angel	2015 2016-17	10 (	9)	Guerrero, Sandy (HC Medeiros, Kodi	c) 2015-17 2018
Hager, Jake	2018	Strong, Mike	2015	Barker, Luke	2019
Aviles Jr., Luis	2018	Rivera, Yadiel	2015-16	Hairston, Devin	2019
Wilson, Weston	2019	Garcia, Rene	2016-17	Hardy, Matt	2021
Turang, Brice	2021	Belza, Tom	2016	17 (	71
.3	(6)	Dubon, Mauricio LeBouef, Al	2017 2018 (HC)	Reed, Michael	2015
Subero, Carlos (MC		O'Neill, Michael	2018 (HC) 2019	Hader, Josh	2015-16
McFarland, Chris	2016	Segovia, Joantgel	2019	Davis, Johnny	2016-17
Allemand, Blake	2017	Fry, David	2021	Erceg, Lucas	2018
Gatewood, Jake	2018	44.7	21	Belisario, Johan	2019
Hinojosa, C.J.	2019	11 (		Contreras, Luis	2021
Zavolas, Noah	2021	Wren, Kyle Johnson, Hobbs	2015 2016	Cantrelle, Hayden	2021
4	(7)	Scott, Tayler	2016	18 (	(6)
Orf, Nate	2015-16	DeMuth, Dustin	2017	Viramontes, Martin	2015-16
Garcia, Rene	2016	Rijo, Wendell	2018	Barnes, Jacob	2016
Smith, Gage	2016	Noriega, Gabriel	2018	Moore, Dylan	2018
Franklin, Nick	2018	Aviles Jr., Luis	2019	Hiura, Keston	2018
Ghelfi, Mitch McDowell, Max	2018 2018-19	Castillo, Daneil	2021 2021	Diplan, Marcos Strzelecki, Peter	2019 2021
Castro, Luis	2010-19	Otero, Andy	2021	Stizelecki, Feter	2021
		12 (		19 (	9)
	(4)	Ross, Austin	2015	Eitel, Derek	2015
Green, Taylor	2015 2016	Houser, Adrian	2015, '18	Peterson, Stephen	2016
Wren, Kyle Noriega, Gabriel	2016	DeMuth, Dustin Coulter, Clint	2016 2017	Burgos, Hiram Derby, Bubba	2017 2017
Chuckie Caufield ((		Diplan, Marcos	2018	Miley, Wade	2018
,	,	Kurcz, Aaron	2019	Seferina, Darren	2018
	(6)	Ray, Corey	2019	Harber, Conor	2018
Roache, Victor	2015, 2017	Aguilar, Ryan	2019	Kirby, Nathan	2021
Noriega, Gabriel Grisham, Trent	2017 2018-19	Childs, Nick (PC)	2021	Mitchell, Garrett	2021
Benoit, Rodrigo	2010-19	13 (	2)	20 (	(5)
O'Neill, Michael	2019	Barreda, Manny	2015	Hall, Brooks	2015
Aguilar, Ryan	2021	Guerrero, Mike (MGF	R) 2016-21	Olczak, Jon	2018
7	(7)	44.0	(0)	Leonard, Patrick	2019
	2015	14 (1		Friis, Tyler	2021
Fellhauer, Josh Shaw, Nick	2015 2016	Ramirez, Nick Woodruff, Brandon	2015 2016	Holt, Gabe	2021
Jungmann, Taylor	2016	Jungmann, Taylor	2017	21 (	7)
Betancourt, Javier	2017	Bortnick, Tyler	2017	Berberet, Parker	2015-16
Allemand, Blake	2018-19	Gatewood, Jake	2017	Wang, Wei-Chung	2016
Gatewood, Jake	2019	Torres-Costa, Quintin		Houle, Dustin	2017
Crawford, Leo	2021	Wilson, Weston Williams, Devin	2018 2019	Miley, Wade Mojica, Johan	2018 2018
8	(7)	Olczak, Jon	2019	Francis, Bowden	2019
Weisenburger, Ada		Cousins, Jake	2021	Hintzen, J.T.	2021
Phillips, Brett	2016	Coca, Yeison	2021	/	-
Stokes Jr., Troy	2017	Hamilton, David	2021		
Heineman, Tyler	2018				
Rojas, Robie	2019				
Westbrook, Jamie Diaz, Brent	2021 2021				
LIGE, DIVIN				0000 0	·
<b>≫</b>	128			2022 Biloxi S	HUCKERS

ALL-TIME ROSTER					
22 (6		31 (7	7	40 (9	)
LaTorre, Tyler	2015	Gagnon, Drew	2015	Fields, Daniel	2015
Perrin, Jon	2016	Kohlscheen, Stephen	2016	Lambson, Mitch	2016
Middlebrooks, Will	2016	Scott, Tayler	2017	Guerra, Junior	2017
Ortiz, Luis	2018	Uhen, Josh	2018	Torres-Costa, Quintin	2017
Davies, Zach	2018 2019	Bettinger, Alec	2019 2021	Ventura, Angel	2017 2018
Santin, Danny (HC) Garcia, Gabriel	2019	Diaz, Brent Derby, Bubba	2021	Coulter, Clint Perdomo, Angel	2019
Odroid, Odbiioi	2021	Doiby, Dubba	2021	Feliciano, Mario	2019
23 (6)	)	32 (7	7	Castillo, Jesus	2021
Barnes, Jacob	2015	Magnifico, Damien	2015		,
Wang Wei-Chung	2016	Tillman, Daniel	2016	41 (4)	
Choice, Michael	2017	Ramsey, Matt	2017	Spurlin, Tyler	2016-17
Brown, Zack Spurlin, Tyler	2018 2019	Jankins, Thomas Topa, Justin	2018-19 2019	Hissong, Travis Rodriguez, Wuilder	2017 2017
Hitt, Robbie	2021	Peralta, Freddy	2019	Ponce, Cody	2019
Titt, Ttobbio	2021	Longo, Mitch	2021	r onoo, cody	2010
24 (6)		•		42 (RETII	RED)
Suter, Brent	2015	33 (5		Jackie Robinson	
Reed, Michael	2015	Macias, Brandon	2016	43 (2	11
Ramirez, Nick	2016 2017	Ortiz, Luis Ramirez, Nick	2016 2017-18	Bradley, Jed	2015
Williams, Taylor Griep, Nate	2018-19	Diplan, Nattino	2018-19	Westbrook, Jamie	2013
Vennaro, Zach	2021	Devanney, Cam	2021	Westbrook, Janie	2021
,		•		44 (4	
25 (8)		34 (6		Henderson, Jim	2015
Marzec, Eric	2015	Wagner, Tyler	2015	Salas, Javier	2016-17
Seidenberger, Trevor	2015	Archer, Tristan	2016-18	Coulter, Clint	2016
Barrios, Yhonathan	2015	Murray, A.J.	2017	Ponce, Cody	2017-18
Reed, Michael	2017 2018	Ames, Jeff	2018 2019	Wahl, Bobby	2021 2021
Reynolds, Danny Thomas, Dillon	2019	Rasmussen, Drew Beckman, Cody	2021	Floyd, Taylor	2021
Small, Ethan	2021	Dookinan, Oody	2021	45 (3	<i>y</i>
Brown, Zack	2021	35 (9	<i>y</i>	Santana, Domingo	2016
		Chapman, Jaye	2015	Peralta, Freddy	2017
26 (4)		Bradley, Jed	2016	Spanberger, Chad	2021
Burgos, Hiram	2015	Ventura, Angel	2016	46 (2	11
Lee, Brett Kuntz. Brad	2016 2018	Ortiz, Luis Vogt, Stephen	2017 2018	Obispo, Wirfin	2015
Bennett, Nick	2021	Supak, Trey	2018-19	Perrin, Jon	2017-18
Dominott, Mort	2021	Suter, Brent	2019	Knebel, Corey	2018
27 (7)	)	Cabrera, Jhonnys	2021	•	
Macias, Brandon	2015	Hall, Brooks	2021	47 (2	
Roache, Victor	2016	20.70	91	Horst, Jeremy	2015
Nottingham, Jacob	2016-17	36 (8		Charles, Art	2017
File, Dylan Francis, Bowden	2019 2021	Hellweg, Johnny Cooper, Garrett	2015 2015	48 (3	")
Howell, Korry	2021	Chapman, Jaye	2016	Rincon, Junior	2016
riowon, riony	2021	Uhen, Josh	2016	Snow, Forrest	2017
28 (3	)	Mejia, Natanael	2017	Luna, Carlos	2021
Lopez, Jorge	2015-17	Logan, Boone	2018	40.44	
Roache, Victor	2016	Andrews, Clayton	2019	<u>49 (1</u>	
Shaffer, Richie	2018	Palma, Alexander	2021	Topa, Justin	2021
Lujano, Jesus	2021	37 (4	"	50 (1	)
29 (6	)	Hook, Chris (PC)	2015-17	Chavarria, Dave (PC)	2018
Johnson, Hobbs	2015	Sanchez, Miguel	2018	, ( 0)	
Orf, Nate	2015-16	Roegner, Cameron	2019	52 (1)	)
Gagnon, Drew	2016	Rios, Kekai	2021	Milacki, Bob (PC)	2019
Roegner, Cam	2018	38 (5	7)	53 (1	1
Brown, Daniel	2019 2021	Peralta, Wily	2015	Albers, Matt	2018
Robinson, Cam	2021	Hall, Brooks	2016	Albers, Matt	2010
30 (6	"	Wilkerson, Aaron	2017	54 (1	)
Poppe, Tanner	2015	Ventura, Angel	2018	Contreras, Luis	2019
Cooper, Garrett	2016	Bullock, Justin	2021		
Gainey, Preston	2016		-1	55 (1)	/
Burnes, Corbin	2017	39 (5		Fry, David	2019
Gainey, Preston	2017	Ortega, Jorge	2015-16	81 (1	7
Webb, Braden	2018-21	Uhen, Josh Rodriguez, Wuilder	2017 2018	Smith, Will	2016
		Bender, Anthony	2019	Officer, with	2010
		Ortega, Jorge (Coach			
		<b>3</b> , <b>3</b> (****)	•		

Shuckers History

SINGLE-SEASON HIGHS AND LOWS **TEAM BATTING** HIGH YEAR(S) LOW YEAR(S) .254 .230 Average Runs Hits 1,115 Doubles Triples Home Runs RBI Walks Strikeouts 1.250 Stolen Bases Caught Stealing At-Bats 4,490 3,698 **TEAM PITCHING** HIGH YEAR(S) LOW YEAR(S) **ERA** 4.46 3.19 Complete Games Shutouts Saves Innings Pitched 1.214.1 972.0 Hits Allowed 1.100 Runs Allowed Earned Runs Allowed Home Runs Allowed Hit Batsmen Walks Allowed Strikeouts 1,230 1,075 Wild Pitches Average Against .244 .219 LOW **GENERAL** HIGH YEAR(S) YEAR(S) Wins Losses Winning Percentage .590 .395 Home Wins Home Losses Road Wins Road Losses Extra-Inning Games Extra-Inning Wins Extra-Inning Losses One-Run Games One-Run Wins 2015, '18 One-Run Losses Walk-Off Wins 2016. '21 Errors 

SINGLE-SEASON	INDIVIDUAL	RECORD
DINGI E=DEASON	INDIVIDUAL	KECORD

NDIVIDUAL BATTING		PLAYER	YEAR
verage (min. 2.7 PA/Game)	.307	Orlando Arcia	2015
	.301	Patrick Leonard	2019
	.263	Johnny Davis	2017
	.250	Alexander Palma	2021
	.248		
		Lucas Erceg	2018
	.234	Jacob Nottingham	2016
ames	135	Corey Ray	2018
	134	Tyrone Taylor	2016
	133	Johnny Davis	2017
	131	Nick Ramirez	2015
	131	Dillon Thomas	2019
	87	Cam Devanney	2013
		•	
:-Bats	532	, ,	2018
	512	Orlando Arcia	2015
	505	Johnny Davis	2017
	465	Tyrone Taylor	2016
	449	Dillon Thomas	2019
	320	Alexander Palma	2021
uns	86	Corey Ray	2018
ulio	74	Orlando Arcia	2016
	70	Weston Wilson	2019
	63	Johnny Davis	2017
	60	Brett Phillips	2016
	47	Mitch Longo	2021
its	157	Orlando Arcia	2015
	133		2017
	127	Corey Ray	2018
	119	Dillon Thomas	2019
	108	Tyrone Taylor	2016
	81	Mitch Longo	2021
oubles	37	Orlando Arcia	2015
	32	Corey Ray	2018
	25	Dillon Thomas	2019
	22	Garrett Cooper	2016
			2010
		C. Coulter, B. Allemand, J. Nottingham	
	15	D. Fry, M. Longo, C. Spanberger	2021
iples	7		2015
	7	Corey Ray	2018
	6	Brett Phillips	2016
	6	Johnny Davis	2017
	6	Dillon Thomas	2019
	4	M. Longo, D. Hamilton	2021
ome Runs	27	Corey Ray	2018
one runs	19		
		Weston Wilson	2019
	16	Brett Phillips	2016
	14	Nick Ramirez	2015
	14	Clint Coulter	2017
	13	Alexander Palma	2021

SINGLE-SEASON INDIVIDUAL RECORDS INDIVIDUAL BATTING **PLAYER** YEAR RBI 74 Corey Ray 2018 71 Dillon Thomas 2019 69 Orlando Arcia 2015 62 **Brett Phillips** 2016 55 Alexander Palma 2021 50 Angel Ortega 2017 Walks 67 **Brett Phillips** 2016 65 Trov Stokes Jr. 2018 64 Nick Ramirez 2015 62 Cooper Hummel 2019 42 Dustin DeMuth 2017 37 Ryan Aguilar 2021 Strikeouts 176 Corey Ray 2018 154 **Brett Phillips** 2016 140 Jake Gatewood 2019 119 Johnny Davis 2017 115 Nick Ramirez 2015 Chad Spanberger 2021 111 Stolen Bases 52 Johnny Davis 2017 37 Corey Ray 2018 27 Luis Aviles Jr. 2019 25 Orlando Arcia, Michael Reed 2015 18 Mitch Longo 2021 16 Johnny Davis 2016 Caught Stealing 12 Johnny Davis 2017 Dillon Thomas 2019 11 9 Kyle Wren 2015 8 Kyle Wren 2016 7 Corey Ray 2018 7 **Brice Turang** 2021 Slugging Percentage .477 Corey Ray 2018 .459 Patrick Leonard 2019 .453 Orlando Arcia 2015 .416 Alexander Palma 2021 .403 Clint Coulter 2017 .397 **Brett Phillips** 2016 .384 Cooper Hummel On-Base Percentage 2019 .378 Nathan Orf 2015 .356 Trent Grisham 2018 .339 Dustin DeMuth 2017 .332 Brett Phillips 2016 .289 2021 A. Palma, C. Spanberger 132 2022 BILOXI SHUCKERS

Front Office

The Shuckers

**Media Information** 

Milwaukee Brewers

2021 in Review

Opponents

Shuckers History

**Biloxi Pro Baseball** 

NAME OF TAXABLE PARTIES OF TAXAB		Single-Season Individu	
NDIVIDUAL PITCHING		PLAYER	YEAR
Home Runs Allowed	18	N. Zavolas/J. Castillo	2021
	14	Bowden Francis	2019
	13	Thomas Jankins	2018
	12	Luis Ortiz/Aaron Wilkerson	2017
	10	Brooks Hall	2015
	10	Jorge Ortega	2016
Hit Batters	12	Kodi Medeiros	2018
	10	Javier Salas	2016
	8	Cameron Roegner	2019
	8	Noah Zavolas	2021
	7	Hobbs Johnson	2015
	7	Josh Uhen	2017
Valks	77	Hobbs Johnson	2015
	49	Bowden Francis	2019
	45	Kodi Medieros	2018
	38	Javier Salas	2016
	38	Jorge Lopez	2017
	35	Lucas Erceg	2021
Strikeouts	157	Alec Bettinger	2019
74 moodio	143	Aaron Wilkerson	2017
	137	Jorge Lopez	2015
	124	Brandon Woodruff	2016
	121*	Noah Zavolas	2021
	116	Zack Brown	2018
Vild Pitches	17	Thomas Jankins	2018
	13	Jorge Lopez	2015
	13	Tayler Scott	2017
	8	Marcos Diplan	2019
	8	Lucas Erceg	2021
	9	Jorge Lopez	2016
Led Southern League		3. 3.	
Lou couliniii Louguo			

Opponents

### THE LAST TIME IT HAPPENED ... THE LAST TIME A SHUCKERS OFFENSE... Hit Back-To-Back HR......Angel Ortega, Javier Betancourt and Jacob Nottingham, 8/27/17 vs. Jacksonville (7th) Had 10+ Walks 13, 5/16/21 vs. Mississippi Was Shut Out 9/11/21 @ Pensacola THE LAST TIME A SHUCKERS PITCHING STAFF... Did Not Issue A Walk 9/18/21 vs. TNS, Game 1 Shut Out An Opponent 9/19/21 vs. Tennessee Had 3+ Errors 3. 8/1/21 vs. Montgomery THE LAST TIME A SHUCKER BATTER HAD... The Cycle Never 5+ Hits Chad Spanberger, 7/21/21 @ Mississippi 3+ Runs Mitch Longo, 3, 9/3/21 vs. Mississippi THE LAST TIME A SHUCKER PITCHER HAD... A No-Hitter Never A 9-Inning Complete Game ......Zack Brown, 6/15/2018 vs Mississippi 2 Consecutive Complete Games Never

2018

2019

2021

## YEARLY BATTING LEADERS

Runs	At-Bats	Games	Average	YEAR
Orlando Arcia- 74	Orlando Arcia- 512	Nick Ramirez- 129	Orlando Arcia307	2015
Brett Phillips- 60	Tryone Taylor- 465	Tyrone Taylor- 134	Jacob Nottingham234	2016
Johnny Davis - 63	Johnny Davs - 505	Johnny Davis - 133	Johnny Davis263	2017
Corey Ray - 86	Corey Ray - 532	Corey Ray - 135	Lucas Erceg248	2018
Weston Wilson - 70	Dillon Thomas - 449	Dillon Thomas - 131	Patrick Leonard301	2019
Mitch Longo - 47	Alexander Palma - 320	Cam Devanney - 87	Alexander Palma250	2021

		,		9
YEAR	Hits	Doubles	Triples	Home Runs
2015	Orlando Arcia- 157	Orlando Arcia- 37	Orlando Arcia- 7	Nick Ramirez- 14
2016	Tyrone Taylor- 108	Garrett Cooper- 22	Brett Phillips- 6	Brett Phillips- 16
2017	Johnny Davis - 133	Coulter/Nottingham/Allemand - 21	Johnny Davis - 6	Clint Coulter - 14
2018	Corey Ray - 127	Corey Ray - 32	Corey Ray - 7	Corey Ray - 27
2019	Dillon Thomas - 119	Dillon Thomas - 25	Dillon Thomas - 6	Weston Wilson - 19
2021	Mitch Longo - 81	Fry/Longo/Spanberger - 15	Hamilton/Longo - 4	Alexander Palma - 14
YEAR	Runs Batted In	Walks	Strikeouts	Stolen Bases
2015	Orlando Arcia- 69	Nick Ramirez- 64	Nick Ramirez- 115	Arcia/Reed- 25
2016	Brett Phillips- 62	Brett Phillips- 67	Brett Phillips- 154	Johnny Davis- 16
2017	Angel Ortega - 50	Dustin DeMuth - 42	Johnny Davis - 119	Johnny Davis - 52

Troy Stokes Jr. - 65

. Ryan Aguilar - 37

Cooper Hummel - 62

Jake Gatewood - 140

Chad Spanberger - 111

Corey Ray - 176

Corey Ray - 37

Luis Aviles Jr. - 27

Mitch Longo - 18

## SINGLE-SEASON BATTING LEADERS

Corey Ray - 74

Dillon Thomas - 71

Alexander Palma - 55

Batting Average (min. 300 AB)		Games			At-Bats			
Player	Avg.	Year	Player	No.	Year	Player	No.	Year
Orlando Arcia	.307	2015	Corey Ray	135	2018	Corey Ray	532*	2018
Patrick Leonard	.301	2019	Tyrone Taylor	134	2016	Orlando Arcia	512	2015
C.J. Hinojosa	.280	2019	Johnny Davis	133	2017	Johnny Davis	505	2017
Michael Reed	.278	2015	Nick Ramirez	131	2015	Angel Ortega	471	2017
Nathan Orf	.274	2015	Dillon Thomas	131	2019	Troy Stokes Jr.	467	2018

ŀ	Runs			Hits				Doubles		
Player	No.	Year	Player		No.	Year	Player	1	No.	Year
Corey Ray	86	2018	Orlando Arcia		157	2015	Orlando Arcia		37	2015
Orlando Arcia	74	2015	Johnny Davis		133	2017	Corey Ray	3	32#	2018
Troy Stokes Jr.	74	2018	Corey Ray		127	2018	Nathan Orf		26	2015
Weston Wilson	70	2019	Dillon Thomas		119	2019	Dillon Thomas		25	2019
Nathan Orf	65	2015	Tyrone Taylor		118	2015	C.J. Hinojosa		24	2019

Triples			Home	Home Runs			Runs Batted In		
Player	No.	Year	Player	No.	Year	Player	No.	Year	
Orlando Arcia/Corey Ray	7	2015/19	Corey Ray	27*	2018	Corey Ray	74	2018	
Brett Phillips/Johnny Davis	6	2016/'17	Jake Gatewood	19	2018	Dillon Thomas	71	2019	
Troy Stokes Jr./Dillon Thomas	6	2018/19	Troy Stokes Jr.	19	2018	Orlando Arcia	69	2015	
Cooper Hummel	5	2019	Weston Wilson	19	2019	Nick Ramirez	63	2015	
Michael Reed	5	2015	Cooper Hummel	17	2019	Brett Phillips	62	2016	

Walks			Striked	Strikeouts			Stolen Bases		
Player	No.	Year	Player	No.	Year	Player	No.	Year	
Brett Phillips	67	2016	Corey Ray	176	2018	Johnny Davis	52*	2017	
Troy Stokes Jr.	65	2018	Brett Phillips	154	2016	Corey Ray	37*	2018	
Nick Ramirez	64	2015	Troy Stokes Jr.	147	2018	Mauricio Dubon	31	2017	
Nathan Orf	63	2015	Jake Gatewood	140	2019	Luis Aviles Jr.	27	2019	
Trent Grisham	63	2018	Jacob Nottingham	138	2016	Orlando Arcia/Michael Reed	25	2015	

<sup>\*</sup> Led Southern League # Tied for Southern League Lead

			YEAR	RLY PITCHING LEADERS
YEAR	Wins	Losses	ERA (min. 112 IP)	Games
2015	Jorge Lopez- 12*	Brooks Hall/ Hobbs Johnson- 8	Tyler Wagner- 2.25*	Damien Magnifico- 42
2016	Brandon Woodruff- 10	Jorge Ortega- 9	Brandon Woodruff- 3.01	Stephen Peterson- 52
2017	Aaron Wilkerson - 11	Jorge Lopez - 8	Aaron Wilkerson - 3.16	Nick Ramirez - 48
2018	Thomas Jankins/Jon Olczak - 10	Thomas Jankins - 9	Zack Brown - 2.44*	Nate Griep - 51*
2019	Trey Supak - 11#	Bowden Francis - 8	Trey Supak - 2.20*	Nate Griep - 43
2021	Castillo/Hintzen/Otero - 5	Jesus Castillo - 9	Noah Zavolas - 4.40	Braden Webb - 41*
YEAR	Saves	Innings-Pitched	Runs	Earned Runs
2015	Damien Magnifico- 20		Brooks Hall/Hobbs Johnson- 56	Brooks Hall- 52
2016	Stephen Kohlscheen- 23	Brandon Woodruff- 113.2		Jorge Ortega- 54
2017	Matt Ramsey - 27	Aaron Wilkerson - 142.1	Aaron Wilkerson - 54	Aaron Wilkerson - 50
2018	Nate Griep - 34*	Thomas Jankins - 130.1	Thomas Jankins - 69	Thomas Jankins - 64
2019	Nate Griep - 22*	Alec Bettinger - 146.1	Alec Bettinger - 62	Bowden Francis - 57
2021	Matt Hardy - 6	Noah Zavolas - 120.2*	Noah Zavolas - 61	Noah Zavolas - 59
YEAR	Walks	Strikeouts	Complete Games	Shutouts
2015	Hobbs Johnson- 77	Jorge Lopez- 137	Tyler Wagner- 2	Tyler Wagner- 1#
2016	Javier Salas- 38	Brandon Woodruff- 124	Brandon Woodruff- 1	N/A
2017	Jorge Lopez - 38	Aaron Wilkerson - 143	Aaron Wilkerson - 2	Aaron Wilkerson - 2
2018	Kodi Medeiros - 45	Zack Brown - 116	Zack Brown - 1	Zack Brown - 1
2019	Bowden Francis - 49	Alec Bettinger - 157	Bettinger/Supak/Jankins - 1	Trey Supak - 1
2021	Lucas Freed - 35	Noah Zavolas - 121*	N/A	N/A

<sup>\*</sup> Led Southern League/Double-A South

# Tied for Southern League/Double-A South Lead

## SINGLE-SEASON PITCHING LEADERS

Wins				
Player	No.	Year		
Jorge Lopez	12*	2015		
Trey Supak	11#	2019		
Tyler Wagner	11	2015		
Aaron Wilkerson	11	2017		
Woodruff/Jankins/Olczak	10 20	)16/18/18		

Player	No.	Year
J. Ortega/Jankins	9	2016/18
Jesus Castillo	9	2021
Brooks Hall/Jorge Lopez	z 8	2015/'17
H.Johnson/B Woodruf	f 8	2015/'16
Bowden Francis	8	2019
Save	:	

Losses

Player	ERA	Year
Trey Supak	2.20*	2019
Tyler Wagner	2.25*	2015
Jorge Lopez	2.26	2015
Zack Brown	2.44*	2018
Brandon Woodruff	3.01	2016

Games				
Player	No.	Year		
Stephen Peterson	52#	2016		
Nate Griep	51*	2018		
Stephen Kohlscheen	50	2016		
Tristan Archer	49	2016		
Ramirez/Ramsey	48	2017/17		

Saves			
Player	No.	Year	
Nate Griep	34*	2018	
Matt Ramsey	27*	2017	
Stephen Kohlscheen	23	2016	
Nate Griep	22*	2019	
Damien Magnifico	20	2015	

Pitched	
No.	Year
152.1	2015
146.1	2019
143.1	2015
142.1	2017
130.1	2018
	No. 152.1 146.1 143.1 142.1

Runs				
Player	No.	Year		
Jorge Ortega	62	2016		
Alec Bettinger	62	2019		
Noah Zavolas	61	2021		
Bowden Francis	61	2019		
B. Hall/H.Johnson	56	2015		

Earneu Runs				
Player	No.	Year		
Thomas Jankins	64	2018		
Noah Zavolas	59	2021		
Bowden Francis	57	2019		
Alec Bettinger	56	2019		
Jorge Ortega	54	2016		

Walks		
Player	No.	Year
Hobbs Johnson	77	2015
Jorge Lopez	52	2015
Bowden Francis	49	2019
Tyler Wagner	45	2015
Kodi Medeiros	45	2018

Strikeouts				
Player	No.	Year		
Alec Bettinger	157	2019		
Bowden Francis	145	2019		
Aaron Wilkerson	143	2017		
Jorge Lopez	137	2015		
Brandon Woodruff	124	2016		

Complete Games				
Player	No.	Year		
Aaron Wilkerson	2#	2017		
Tyler Wagner	2	2015		
Hobbs Johnson	1	2015		
Brandon Woodruff	1	2016		
Burnes/Ortiz/Lopez	1	2017		
Zack Brown	1	2018		
Jankins/Supak/Bettinger	1	2019		

Shutouts			
Player	No.	Year	
Aaron Wilkerson	2*	2017	
Tyler Wagner	1#	2015	
Corbin Burnes	1	2017	
Luis Ortez	1	2017	
Jorge Lopez	1	2017	
Zack Brown	1	2018	
Trey Supak	1	2019	

<sup>\*</sup> Led Southern League # Tied For Southern League Lead

## CAREER BATTING LEADERS

Player	No.
Tyrone Taylor	287
Nick Ramirez	286
Clint Coulter	222
Blake Allemand	221
Javier Betancourt	217

Player	No.
Tyrone Taylor	1,004
Jake Gatewood	797
Nick Ramirez	751
Jacob Nottingham	740
Johnny Davis	723

At-Bats

Runs	
Player	No.
Nick Ramirez	118
Tyrone Taylor	114
Jake Gatewood	103
Clint Coulter	98

Johnny Davis

98

95

No.

247

179

176

175

174

RBI	
Player	No.
Nick Ramirez	116
Jake Gatewood	113
Clint Coulter	96
Jacob Nottingham	85
Tyrone Taylor	83

Doubles	
Player	No
Tyrone Taylor	41
Orlando Arcia	37
Clint Coulter	36
Blake Allemand	36
Ramirez/Nottingham	35

Triples		
Player	No.	
Johnny Davis	10	
Brett Phillips	9	
Orlando Arcia	7	
Corey Ray	7	
Retancourt/Stokes Ir/Tho	mac 6	

Home Run	S
Player	No.
Jake Gatewood	36
Nick Ramirez	31
Clint Coulter	27
Corey Ray	27
Troy Stokes Jr.	25
Hits	

#### Stolen Bases Player No. Johnny Davis 68 Luis Aviles Jr. 41 Corey Ray 40 Mauricio Dubon 31 Michael Reed 30

#### **Grand Slams** Player Nick Ramirez 9 Tied No. Player 3 Tyrone Taylor Clint Coulter Blake Allemand Angel Ortega Jake Gatewood

## CAREER PITCHING LEADERS

No.
22
17
15
13
ns 11

Losses	
Player	No.
Jorge Lopez	17
Luis Ortiz	14
Braden Webb	11
Brooks Hall/Cody Ponce	10
Angel Ventura/Marcos Diplan	10
Trey Supak	10

Innings Pitched		
No.		
292.1		
209.1		
185.2		
184.2		
152.1		

Walks	
Player	No.
Hobbs Johnson	97
Marcos Diplan	73
lorge Lopez	68
uis Ortiz	65
Angel Ventura	63

Games Sta	rted
Player	No.
Jorge Lopez	45
Luis Ortiz	37
Trey Supak	36
Adrian Houser	28
Brooks Hall	28

Saves	
Player	No.
Nate Griep	56
Matt Ramsey	27
Stephen Kohlscheen	23
Jaye Chapman	21
Damien Magnifico	20

Strikeouts	
Player	No.
Jorge Lopez	289
Bowden Francis	171
Trey Supak	166
Luis Ortiz	160
Alec Bettinger	157

Complete Gar	nes
Player	No.
Tyler Wagner	2
Aaron Wilkerson	2
9 Tied	1

Shutouts	
Player	No.
Aaron Wilkerson	2
Tyler Wagner	1
Corbin Burnes	1
L. Ortiz/J. Lopez	1
Zack Brown/Trey Supa	k 1

nberger (2021), Luis Aviles Jr. (2019), Johnny Davis (2017), Garrett Cooper (2015)
Ryan Aguilar (7/24/21 @ MIS & 5/6/21 @ BIR), Chad Spanberger (7/21/21 @ MIS)
(9/10/19 vs. JXN), Weston Wilson, 4/20/19 vs. JAX), Clint Coulter (8/6/16 vs. PNS), Jake Gatewood (5/21/18), Blake Allemand (6/6/17), Javier Bentancourt (5/12/17)
nberger (7/21/21), Corey Ray (7/11/18), Michael Choice (7/10/17), Brett Phillips (5/7/16)
o Dubon (4/29/17), Angel Ortega (4/29/17), Brett Phillips (6/1/16), Nate Orf (6/1/16)
4, Trent Grisham (6/1/19)
Hamilton (9/8/21), Tyler Friis (5/26/21), Luis Aviles Jr. (6/9/19), Corey Ray (7/15/18)
4, Trent Grisham (5/31-6/3/19), Jake Hager (6/7-6/10/18)
Individual Pitching
9.0 IP, Zack Brown (6/15/18), Aaron Wilkerson (7/23/17), Adrian Houser (9/11/15)
12, Ethan Small (6/12/21), Bowden Francis (6/11/19), Alec Bettinger (6/7/19),
7, Taylor Jungmann (8/18/16), Hobbs Johnson (8/28/15)11, Bubba Derby (7/8/21 vs. BIR), Angel Ventura (4/10/17) - 0 ER
Team Hitting15, 7/27/18 @ JXN & 4/20/18 @ MOB
20, 7/21/21 @ MIS, 8/2/17 vs. JAX, 5/13/15 @ JXN
7, 4/10/16 vs. CHA, 5/30/15 @ CHA
13, 5/6/21 @ BIR (6th)
Team Pitching
0, 5/15/21 vs. MIS; 8/14/17 (Game 2) vs. TNS
Team Miscellaneous
9, 6/20-6/30/21
9, 7/2-7/18/21
4:12, 6/26/21 vs. MTG
4:55, 4/29/17 @ PNS (15 innings)
15, 6/9/16 @ MTG
13, 8/2/17 vs. JAX 15, 6/9/16 @ MTG 5, 5/27/15 vs. CHA 20, 6/1/16 v s. MIS 9, 4/10/17 @ MTG

The Shuckers

## YEAR-BY-YEAR RESULTS

YEAR	PARENT CLUB	W-L	Home	Road	PCT.	Div. FINISH	MANAGER
2015	Milwaukee Brewers	78-59	38-30 (23-20)^	40-29	.569	1st*	Carlos Subero
2016	Milwaukee Brewers	72-67	41-28	31-39	.518	3rd	Mike Guerrero
2017	Milwaukee Brewers	71-66	35-35	36-31	.518	2nd	Mike Guerrero
2018	Milwaukee Brewers	81-59	47-23	34-36	.579	1st*	Mike Guerrero
2019	Milwaukee Brewers	82-57	44-25	38-32	.590	1st*	Mike Guerrero
2021	Milwaukee Brewers	45-69	23-31	22-38	.395	4th	Mike Guerrero
TOTAL		429-377	228-172	201-205	.532		

## YEAR-BY-YEAR ATTENDANCE

YEAR	ATTENDANCE (SL RANK)	OPENINGS	AVERAGE (SL RANK)	<b>CUMULATIVE TOTAL</b>	
2015	164,076 (8)	63	2,604 (3)	164,076	
2016	180,384 (8)	67	2,692 (3)	344,460	
2017	167,151 (8)	65	2,572 (8)	511,611	
2018	160,364 (7)	66	2,430 (7)	671,975	
2019	146,845 (8)	63	2,331(8)	818,820	
2021	114,276 (8)	51	2,241 (T-7th)	933,096	
TOTAL	933,096	375	2,488	933,096	

### MGM PARK SHUCKERS ATTENDANCE HIGHS

RANK	DATE	ATTENDANCE	OPPONENT	RESULT
1	7/3/15	6,231	MIS	L 4-3
2	7/4/17	6,098	PNS	L 4-0
3	4/20/16	6,098	PNS	W 5-2
4	7/4/16	5,821	JAX	W 5-1
5	7/3/18	5,779	MOB	W, 2-0 (7)
6	7/3/19	5,498	MOB	L, 2-0
7	5/13/17	5,227	MIS	L 6-4
8	7/2/15	5,216	MIS	W 4-1
9	8/8/15	5,098	MIS	L 2-1
10	6/6/15	5,065	MOB	W 5-4 (14)
11	8/27/16	5,002	JXN	L 4-1
12	6/20/15	4,910	MTG	W 1-0 (15)
13	8/15/15	4,895	PNS	L 2-1
14	5/12/18	4,859	PNS	W, 1-0
15	7/18/15	4,595	CHA	L 5-3

## MGM PARK EVENT ATTENDANCE HIGHS

RANK	DATE	ATTENDANCE	OPPONENT	RESULT	
1	7/3/15	6,231	MIS	L 4-3	
2	7/4/17	6,098	PNS	L 4-0	
3	4/20/16	6,098	PNS	W 5-2	
4	3/11/20	6,029	Mississippi State vs. Texas Tech	State W, 3-2	
5	7/4/16	5,821	JAX	W 5-1	
6	3/8/22	5,799	Mississippi State vs. Texas Tech	State W, 11-5	
7	7/3/18	5,779	MOB	W, 2-0 (7)	
8	3/10/20	5,752	Mississippi State vs. Texas Tech	State W, 6-3	
9	7/3/19	5,498	MOB	L, 2-0	
10	3/9/22	5,382	Mississippi State vs. Texas Tech	Tech W, 7-2	
11	5/13/17	5,227	MIS	L 6-4	
12	5/28/17	5,216	C-USA Final: USM vs. Rice	Rice W, 5-4	
13	7/2/15	5,216	MIS	W 4-1	
14	8/8/15	5,098	MIS	L 2-1	
15	6/6/15	5,065	MOB	W 5-4 (14)	

<sup>\*</sup> Southern League South Champions
^The Shuckers went 23-20 at MGM Park during the 2015 season, but played several games as the 'home' team as they waited for their ballpark to be completed.

## **OPENING DAY LINEUPS**

2015	4/9 at PNS (W, 4-0)	2016	4/7 vs. CHA (W, 4-0)	2017	4/6 @ MTG (W, 6-2)
Kyle Wren	LF	Kyle Wren	LF	Mauricio Dubon	SS
Orlando Arcia	SS	Nathan Orf	2B	Johnny Davis	CF
Nathan Orf	3B	Brett Phillips	CF	Michael Reed	LF
Nick Ramirez	1B	Jacob Nottingham	ı C	Victor Roache	DH
Michael Reed	RF	Tyrone Taylor	RF	Dustin DeMuth	1B
Tyrone Taylor	CF	Garrett Cooper	1B	Jacob Nottinghar	m C
Yadiel Rivera	2B	Victor Roache	DH	Clint Coulter	RF
Adam Weisenbur	ger C	Brandon Macias	3B	Angel Ortega	3B
Brooks Hall	Р	Javier Betancourt	SS	Javier Betancour	t 2B
		Josh Hader	SP	Aaron Wilkerson	SP
2018	4/5 @ MTG (L, 2-3)	<u>2019 4/5</u>	vs. BIR, G1 (W, 5-3)	<u>2021 5</u>	5/5 @ BIR, G1 (L, 6-1)
Z018 Trent Grisham	4/5 @ MTG (L, 2-3) RF	2019 4/5 Trent Grisham	vs. BIR, G1 (W, 5-3) CF	2021 5 Brice Turang	5/5 @ BIR, G1 (L, 6-1) SS
Trent Grisham	RF	Trent Grisham	CF	Brice Turang	SS
Trent Grisham Troy Stokes Jr.	RF LF	Trent Grisham C.J. Hinojosa	CF 2B	Brice Turang Tristen Lutz	SS CF DH
Trent Grisham Troy Stokes Jr. Lucas Erceg	RF LF 3B	Trent Grisham C.J. Hinojosa Weston Wilson	CF 2B 3B	Brice Turang Tristen Lutz Lucas Erceg	SS CF DH
Trent Grisham Troy Stokes Jr. Lucas Erceg Tyler Heineman	RF LF 3B C	Trent Grisham C.J. Hinojosa Weston Wilson Patrick Leonard	CF 2B 3B 1B	Brice Turang Tristen Lutz Lucas Erceg Alexander Palma	SS CF DH RF
Trent Grisham Troy Stokes Jr. Lucas Erceg Tyler Heineman Jake Gatewood	RF LF 3B C 1B	Trent Grisham C.J. Hinojosa Weston Wilson Patrick Leonard Dillon Thomas	CF 2B 3B 1B RF	Brice Turang Tristen Lutz Lucas Erceg Alexander Palma David Fry	SS CF DH RF 3B
Trent Grisham Troy Stokes Jr. Lucas Erceg Tyler Heineman Jake Gatewood Corey Ray	RF LF 3B C 1B CF	Trent Grisham C.J. Hinojosa Weston Wilson Patrick Leonard Dillon Thomas Michael O'Neill	CF 2B 3B 1B RF LF	Brice Turang Tristen Lutz Lucas Erceg Alexander Palma David Fry Ryan Aguilar	SS CF DH RF 3B 1B
Trent Grisham Troy Stokes Jr. Lucas Erceg Tyler Heineman Jake Gatewood Corey Ray Blake Allemand	RF LF 3B C 1B CF 2B	Trent Grisham C.J. Hinojosa Weston Wilson Patrick Leonard Dillon Thomas Michael O'Neill Blake Allemand	CF 2B 3B 1B RF LF DH	Brice Turang Tristen Lutz Lucas Erceg Alexander Palma David Fry Ryan Aguilar Peyton Henry	SS CF DH RF 3B 1B
Trent Grisham Troy Stokes Jr. Lucas Erceg Tyler Heineman Jake Gatewood Corey Ray Blake Allemand Wendell Rijo	RF LF 3B C 1B CF 2B DH	Trent Grisham C.J. Hinojosa Weston Wilson Patrick Leonard Dillon Thomas Michael O'Neill Blake Allemand Luis Aviles Jr.	CF 2B 3B 1B RF LF DH SS	Brice Turang Tristen Lutz Lucas Erceg Alexander Palma David Fry Ryan Aguilar Peyton Henry Cam Devanney	SS CF DH RF 3B 1B C 2B

2015 4/	21 vs. JAX (W, 6-0)*	2015 6/6 vs	. MOB (W, 5-4)**	2016	4/7 vs. CHA (W, 4-0)
Kyle Wren	LF	Kyle Wren	CF	Kyle Wren	LF
Yadiel Rivera	2B	Tyrone Taylor	LF	Nathan Orf	2B
Orlando Arcia	SS	Orlando Arcia	SS	Brett Phillips	CF
Nick Ramirez	1B	Nick Ramirez	1B	Jacob Nottingham	n C
Michael Reed	RF	Michael Reed	RF	Tyrone Taylor	RF
Nathan Orf	3B	Nathan Orf	2B	Garrett Cooper	1B
Tyrone Taylor	CF	Taylor Green	3B	Victor Roache	DH
Adam Weisenburg	ger C	Adam Weisenburger	С	Brandon Macias	3B
Brooks Hall	SP	Tyler Wagner	SP	Javier Betancourt	SS
				Josh Hader	SP
*Game played in	Jacksonville, Fla.	**Game played at MC	GM Park		

<u>2017</u>	4/12 vs. PNS (L, 0-3)
Mauricio Dubo	n SS
Johnny Davis	CF
Michael Reed	RF
Victor Roache	LF
Jacob Nottingh	am C
Art Charles Jr.	1B
Angel Ortega	3B
Javier Betanco	urt 2B
Aaron Wilkerso	on SP
Aaron Wilkers	JII SP

2018	4/11	vs.	MIS	(1
Corey Ray				
Troy Stokes Jr.				
Lucas Erceg				
Jaka Catawaad				

2018	4/11 vs. MIS (W, 2-0)
Corey Ray	CF
Troy Stokes Jr.	LF
Lucas Erceg	3B
Jake Gatewood	1B
Trent Grisham	RF
Blake Allemand	2B
Tyler Heineman	С
Jake Hager	SS
Luis Ortiz	SP

IGM Park	
----------	--

2019	4/5 vs. BIF	R. G1 (W. 5-3)
Trent Grishan	n	CF
C.J. Hinojosa		2B
Weston Wilso	n	3B
Patrick Leona	ard	1B
Dillon Thoma	S	RF
Michael O'Ne	ill	LF
Blake Allema	nd	DH
Luis Aviles Jr.		SS
Max McDowe	ell	С
Marcos Dipla	n	SP

2021	5/12 vs. MIS (L, 6-3)
Tristen Lutz	DH
Brice Turang	SS
Mitch Longo	LF
Luis Castro	1B
Chad Spanberge	r RF
Peyton Henry	C
Ryan Aguilar	CF
David Fry	3B
Cam Devanney	2B
Noah Zavolas	Р

2022 BILOXI SHUCKERS 141

## MONTHLY RECORDS

2015	APRIL	MAY	JUNE	JULY	AUGUST	SEPTEMBER
Record	14-7	16-12	<b>19</b> -8	13-15	16-14	3-3
Batting Pitching	.266 <b>2.35</b>	<b>.278</b> 3.83	.248 3.42	.242 3.38	.237 2.82	.273 4.32
Attendance	13.055	4.490	32.597	46.668	43.964	13.033
Openings	5	20	10	14	16	5
Average	2,740	828	3,622	3,889	2,748	3,258
2016	APRIL	MAY	JUNE	JULY	AUGUST	SEPTEMBER
Record Batting	16-6 .237	14-15 .251	11-14 .203	11- <i>18</i> .206	18-11 .256	2-3 .215
Pitching	3.08	4.13	4.36	3.17	3.02	4.50
Attendance	38.043	26,524	36,426	38,373	46.773	0
Openings	15	10	13	13	16	0
Average	2,536	2,652	2,802	2,951	2,923	N/A
2017	APRIL	MAY	JUNE	JULY	AUGUST	SEPTEMBER
Record	11-13	15-12	14-12	12-17	<b>16-</b> 11	3-1
Batting Pitching	.205 2.86	<b>.264</b> 3.87	.250 3.41	.228 3.25	.235 2.73	.184 <b>2.08</b>
Attendance	27.717	39.698	28.486	36.126	35.124	0
Openings	10	16	14	12	18	Ö
Average	2,772	2,481	2,034	3,011	1,951	N/A
2018	APRIL	MAY	JUNE	JULY	AUGUST	SEPTEMBER
Record	15-10	17-11	13-13	<b>18</b> -11	17-12	1-2
Record Batting	15-10 . <b>258</b>	17-11 .232	13-13 .241	<b>18</b> -11 .246	17-12 .228	1-2 .258
Record Batting Pitching	15-10 . <b>258</b> 3.45	17-11 .232 3.94	13- <i>13</i> .241 3.68	<b>18</b> -11 .246 3.23	17-12 .228 <b>3.02</b>	1-2 .258 3.67
Record Batting Pitching Attendance	15-10 . <b>258</b> 3.45 21,685	17-11 .232 3.94 <b>44,737</b>	13-13 .241 3.68 27,997	18-11 .246 3.23 25,903	17-12 .228 <b>3.02</b> 33,580	1-2 .258 3.67 6,462
Record Batting Pitching	15-10 . <b>258</b> 3.45	17-11 .232 3.94	13- <i>13</i> .241 3.68	<b>18</b> -11 .246 3.23	17-12 .228 <b>3.02</b>	1-2 .258 3.67
Record Batting Pitching Attendance Openings	15-10 . <b>258</b> 3.45 21,685 9	17-11 .232 3.94 <b>44,737</b> <b>18</b>	13-13 .241 3.68 27,997 10	18-11 .246 3.23 25,903 10	17-12 .228 <b>3.02</b> 33,580 16	1-2 .258 3.67 6,462 3
Record Batting Pitching Attendance Openings Average  2019 Record	15-10 .258 3.45 21,685 9 2,409 <b>APRIL</b> 12-13	17-11 .232 3.94 44,737 18 2,485 MAY 19-10	13-13 .241 3.68 27,997 10 2,799 JUNE 14-13	18-11 .246 3.23 25,903 10 2,590 JULY 20-8	17-12 .228 <b>3.02</b> 33,580 16 2,099 <b>AUGUST</b>	1-2 258 3.67 6,462 3 2,154 SEPTEMBER 1-1
Record Batting Pitching Attendance Openings Average  2019 Record Batting	15-10 .258 3.45 21,685 9 2,409 <b>APRIL</b> 12-13 .235	17-11 .232 3.94 44,737 18 2,485 MAY 19-10 .243	13-13 .241 3.68 27,997 10 2,799 JUNE 14-13 .252	18-11 .246 3.23 25,903 10 2,590 JULY 20-8 .233	17-12 .228 3.02 33,580 16 2,099 <b>AUGUST</b> 16-12 .249	1-2 258 3.67 6.462 3 2,154 SEPTEMBER 1-1 3.01
Record Batting Pitching Attendance Openings Average  2019 Record Batting Pitching	15-10 .258 3.45 21,685 9 2,409 <b>APRIL</b> 12-13 .235 4.35	17-11 .232 3.94 44,737 18 2,485 MAY 19-10 .243 2.57	13-13 .241 3.68 27,997 10 2,799 JUNE 14-13 .252 3.24	18-11 .246 3.23 25,903 10 2,590 JULY 20-8 .233 3.01	17-12 .228 3.02 33,580 16 2,099 <b>AUGUST</b> 16-12 .249 3.32	1-2 .258 3.67 6.462 3 2,154 SEPTEMBER 1-1 .301 .2.12
Record Batting Pitching Attendance Openings Average  2019 Record Batting Pitching Attendance	15-10 258 3.45 21,685 9 2,409 APRIL 12-13 235 4.35 30,585	17-11 .232 3.94 44,737 18 2,485 MAY 19-10 .243 2.57 30,114	13-13 .241 3.68 27,997 10 2,799 JUNE 14-13 .252 3.24 28,232	18-11 .246 3.23 25,903 10 2,590 JULY 20-8 .233 3.01 27,697	17-12 .228 3.02 33,580 16 2,099 AUGUST 16-12 .249 3.32 30,217	1-2 258 3.67 6.462 3 2,154 SEPTEMBER 1-1 3.01 2.12 0
Record Batting Pitching Attendance Openings Average  2019 Record Batting Pitching Attendance Openings	15-10 258 3.45 21,685 9 2,409 APRIL 12-13 235 4.35 30,585 13	17-11 232 3.94 44,737 18 2,485 MAY 19-10 .243 2.57 30,114	13-13 .241 .3.68 .27,997 .10 .2,799 	18-11 .246 3.23 25,903 10 2,590 JULY 20-8 .233 3.01 27,697 12	17-12 .228 3.02 33,580 16 2,099 <b>AUGUST</b> 16-12 .249 3.32 30,217 13	1-2 .258 3.67 6.462 3 2,154 SEPTEMBER 1-1 .301 .2.12
Record Batting Pitching Attendance Openings Average  2019 Record Batting Pitching Attendance Openings Average	15-10 258 3.45 21,685 9 2,409 <b>APRIL</b> 12-13 235 4.35 30,585 13 2,353	17-11 232 3.94 44,737 18 2,485 MAY 19-10 2.43 2.57 30,114 13 2,316	13-13 .241 3.68 27,997 10 2,799 JUNE 14-13 .252 3.24 28,232 12 2,353	18-11 .246 3.23 25,903 10 2,590 JULY 20-8 .233 3.01 27,697 12 2,308	17-12 .228 3.02 33,580 16 2,099 AUGUST 16-12 .249 3.32 30,217 13 2,324	1-2 258 3.67 6.462 3 2,154 SEPTEMBER 1-1 .301 2.12 0
Record Batting Pitching Attendance Openings Average  2019 Record Batting Pitching Attendance Openings Average	15-10 258 3.45 21,685 9 2,409 APRIL 12-13 .235 4.35 30,585 13 2,353 MAY	17-11 232 3.94 44,737 18 2,485 MAY 19-10 .243 2.57 30,114 13 2,316 JUNE	13-13 .241 3.68 27,997 10 2,799 JUNE 14-13 .252 3.24 28,232 12 2,353 JULY	18-11 .246 .233 .25,903 .10 .2,590 .21 .233 .3,01 .27,697 .12 .2,308 .236 .237 .238 .238 .238 .238 .238 .238 .238 .238	17-12 .228 3.02 33,580 16 2,099 AUGUST 16-12 .249 3.32 30,217 13 2,324 SEPTEMBER	1-2 258 3.67 6.462 3 2,154 SEPTEMBER 1-1 .301 2.12 0
Record Batting Pitching Attendance Openings Average  2019 Record Batting Pitching Attendance Openings Average  2021 Record	15-10 258 3.45 21,685 9 2,409 <b>APRIL</b> 12-13 2.35 4.35 30,585 13 2,353 <b>MAY</b> 10-14	17-11 232 3.94 44,737 18 2,485 MAY 19-10 243 2.57 30,114 13 2,316 JUNE 5-20	13-13 .241 3.68 27,997 10 2,799 JUNE 14-13 .252 3.24 28,232 12 2,353	18-11 .246 3.23 25,903 10 2,590 JULY 20-8 .233 3.01 27,697 12 2,308	17-12 .228 3.02 33,580 16 2,099 AUGUST 16-12 .249 3.32 30,217 13 2,324	1-2 258 3.67 6.462 3 2,154 SEPTEMBER 1-1 .301 2.12 0
Record Batting Pitching Attendance Openings Average  2019 Record Batting Pitching Attendance Openings Average	15-10 258 3.45 21,685 9 2,409 APRIL 12-13 .235 4.35 30,585 13 2,353 MAY 10-14 .220 5.00	17-11 232 3.94 44,737 18 2,485 MAY 19-10 243 2.57 30,114 13 2,316 JUNE 5-20 232 5,23	13-13 .241 3.68 27,997 10 2,799 JUNE 14-13 .252 3.24 28,232 12 2,353 JULY 14-14 .246 4.36	18-11 .246 .223 .25,903 .10 .2,590 .212 .233 .3.01 .27,697 .12 .2,308 .236 .237 .2308 .236 .236 .236 .236 .236 .236 .236 .236	17-12 .228 3.02 33,580 16 2,099 AUGUST 16-12 .249 3.32 30,217 13 2,324 SEPTEMBER 8-6 .254 3.83	1-2 258 3.67 6.462 3 2,154 SEPTEMBER 1-1 .301 2.12 0
Record Batting Pitching Attendance Openings Average  2019 Record Batting Pitching Attendance Openings Average  2021 Record Batting Pitching Attendance Openings Average	15-10 258 3.45 21,685 9 2,409 APRIL 12-13 .235 4.35 30,585 13 2,353 MAY 10-14 .220 5.00 25,727	17-11 232 3.94 44,737 18 2,485 MAY 19-10 243 2.57 30,114 13 2,316  JUNE 5-20 232 5,23 25,983	13-13 .241 .368 .27,997 10 <b>2,799</b> <b>JUNE</b> 14-13 .252 .3.24 .28,232 12 <b>2,353</b> <b>JULY</b> 14-14 .246 4.36 25,483	18-11 .246 .223 .25,903 .10 .2,590 .208 .233 .3.01 .27,697 .12 .2,308 .40GUST .205 .3.64 .18,691	17-12 .228 3.02 33,580 16 2,099 AUGUST 16-12 .249 3.32 30,217 13 2,324 SEPTEMBER 8-6 .254 3.83 18,392	1-2 258 3.67 6.462 3 2,154 SEPTEMBER 1-1 .301 2.12 0
Record Batting Pitching Attendance Openings Average  2019 Record Batting Pitching Attendance Openings Average  2021 Record Batting Pitching Record Batting Pitching Record Batting Pitching	15-10 258 3.45 21,685 9 2,409 APRIL 12-13 .235 4.35 30,585 13 2,353 MAY 10-14 .220 5.00	17-11 232 3.94 44,737 18 2,485 MAY 19-10 243 2.57 30,114 13 2,316 JUNE 5-20 232 5,23	13-13 .241 3.68 27,997 10 2,799 JUNE 14-13 .252 3.24 28,232 12 2,353 JULY 14-14 .246 4.36	18-11 .246 .223 .25,903 .10 .2,590 .212 .233 .3.01 .27,697 .12 .2,308 .236 .237 .2308 .236 .236 .236 .236 .236 .236 .236 .236	17-12 .228 3.02 33,580 16 2,099 AUGUST 16-12 .249 3.32 30,217 13 2,324 SEPTEMBER 8-6 .254 3.83	1-2 258 3.67 6.462 3 2,154 SEPTEMBER 1-1 .301 2.12 0

**BOLD** denotes monthly best

Italics denotes monthly worst

## MONTHLY HOME RUN BREAKDOWN

			•				
YEAR	April HRs	May HRs	June HRs	July HRs	August HRs	Sept. HRs	Total HRs Hit
2015	9	12	14	11	9	1	56
2016	8	21	17	15	19	1	81
2017	9	18	16	25	24	4	96
2018	17	33	28	43	23	1	*145
2019	19	23	19	25	29	0	120
2021	N/A	20	20	32	17	15	104
Total	62	127	114	151	121	22	602

<sup>\*</sup>indicates led Southern League

ALL-TIME DOUBL	e <b>H</b> eaders						
OPP	DATE	SCO	RES	OPP	DATE	SCO	RES
at Mobile	4/16/2015	L, 4-3	L, 2-0	vs. Jacksonville	8/30/2017	L, 1-0	L, 4-1
vs. Jacksonville	4/21/2015	W, 6-0	L, 5-2	vs. Mississippi	4/15/2018	W, 7-4	L, 0-3
at Pensacola	4/26/2015	W, 2-1	L, 2-1	vs. Tennessee	7/19/2018	W, 2-1	W, 4-1
vs. Jacksonville	5/17/2015	L, 8-7	W, 2-1	vs. Mobile	8/14/2018	W, 4-3 (8)	L, 4-1
vs. Jacksonville	5/18/2015	W, 4-0	W, 5-1	vs. Mobile	8/18/2018	L, 7-1	W, 6-0
vs. Jackson	7/31/2015	W, 5-0	W, 5-3	vs. Birmingham	4/5/2019	W, 5-3	W, 5-0
at Jackson	8/20/2015	W, 5-1	L, 4-0	vs. Pensacola	4/19/2019	L, 9-1	W, 4-3
vs. Tennessee	9/7/2015	L, 2-0	W, 3-2	vs. Montgomery	5/10/2019	L, 2-0	L, 4-0
at Mobile	4/16/2016	W, 2-0	W, 4-2	vs. Chattanooga	7/15/2019	W, 8-0	W, 4-1
vs. Tennessee	5/2/2016	W, 3-2	L, 4-1	at Jacksonville	7/25/2019	W, 6-1	L, 3-1
at Tennessee	5/22/2016	W, 5-0	W, 6-5	vs. Mobile	8/15/2019	W, 3-2	W, 7-3
at Jacksonville	6/19/2016	L, 2-1	W, 2-1	at Birmingham	5/5/2021	L, 1-6	L, 1-2
at Jacksonville	8/3/2016	L, 7-2	W, 3-1	vs. Mississippi	5/14/2021	W, 3-2	L, 0-2
vs. Jackson	8/29/2016	W, 5-2	W, 6-1	at Rocket City	6/20/2021	L, 2-3	L, 1-6
vs. Montgomery	5/4/2017	W, 8-4	W, 7-6	at Montgomery	7/18/2021	L, 1-2	L, 5-6
vs. Mobile	6/1/2017	W, 5-1	W, 2-1	vs. Montgomery	7/30/2021	W, 4-1	W, 3-1
at Mobile	6/17/2017	L, 2-1	L, 6-3	vs. Tennessee	9/18/2021	W, 4-2	W, 1-0
at Mobile	6/18/2017	W, 9-8	W, 1-0				
vs. Mississippi	6/23/2017	W, 2-0	W, 11-9	ALL-TIME RECORD	D: 15-7-16 HOM	E: 12-3-10 R	<b>DAD:</b> 3-4-6
at Birmingham	7/2/2017	W, 3-1	L, 10-4		W-L-S		
vs. Tennessee	8/14/2017	L, 4-1	W, 1-0				

## ALL-TIME COMPLETE GAMES

4/10/2015 at Pensacola	Tyler Wagner	6.0 IP	5 H	1 R	0 ER	0 BB	4 K	Won, 7-1
5/15/2015 vs. Birmingham	Hobbs Johnson	5.0 IP	2 H	2 R	2 ER	1 BB	4 K	Won, 7-2
7/31/2015 vs. Jackson	Tyler Wagner	7.0 IP	1 H	0 R	0 ER	3 BB	5 K	Won, 5-0
9/11/2015 vs. Pensacola*	Adrian Houser	9.0 IP	3 H	0 R	0 ER	0 BB	10 K	Won, 6-0
8/29/2016 vs. Jackson	Brandon Woodruff	7.0 IP	2 H	1 R	1 ER	3 BB	10 K	Won, 6-1
4/17/2017 vs. Pensacola	Aaron Wilkerson	5.0 IP	4 H	0 R	0 ER	0 BB	5 K	Won, 5-0
5/20/2017 vs. Chattanooga	Jorge Lopez	5.0 IP	3 H	0 R	0 ER	2 BB	6 K	Won, 2-0
6/2/2017 vs. Mobile	Luis Ortiz	6.0 IP	5 H	0 R	0 ER	1 BB	6 K	Won, 7-0
6/23/2017 vs. Mississippi (G1)	Corbin Burnes	7.0 IP	4 H	0 R	0 ER	1 BB	7 K	Won, 2-0
7/23/2017 at Mississippi	Aaron Wilkerson	9.0 IP	2 H	0 R	0 ER	1 BB	7 K	Won, 7-0
6/15/2018 vs. Mississippi	Zack Brown	9.0 IP	1 H	0 R	0 ER	0 BB	8 K	Won, 5-0
4/7/2019 vs. Birmingham	Thomas Jankins	7.0 IP	2 H	1 R	0 ER	0 BB	6 K	Won, 3-1
7/16/2019 vs. Chattanooga (G1)	Trey Supak	7.0 IP	1 H	0 R	0 ER	1 BB	9 K	Won, 8-0
7/25/2019 at Jacksonville (G1)	Alec Bettinger	7.0 IP	3 H	1 R	1 ER	2 BB	9 K	Won, 6-1

<sup>\*</sup>indicates Playoff Game

5/31/2018 vs. Mississippi

# ALL-TIME MULTI-HOME RUN GAMES

Date	Opponent	Player	Innings	Date	Opponent	Player	Innings
5/3/2015	vs. Mobile	Nick Ramirez	2nd/4th	6/9/2018	@ Jacksonville	Jake Hager	6th/8th
8/23/2015	vs. Mobile	Orlando Arcia	1st/4th	7/11/2018	vs. Jackson	Corey Ray	1st/3rd/6th
5/7/2016	@ Pensacola	Brett Phillips	1st/2nd/7th	7/28/2018	@ Pensacola	Troy Stokes Jr.	5th/6th
6/12/2016	vs. Birmingham	Garrett Cooper	4th/8th	4/20/2019	vs. Jacksonville	Weston Wilson	6th/8th
6/24/2016	vs. Montgomery	Nick Ramirez	1st/5th	5/12/2019	@ Jacksonville	Weston Wilson	1st/9th
6/9/2017	vs. Jacksonville	Clint Coulter	2nd/4th	6/10/2019	vs. Pensacola	Trent Grisham	5th/6th
7/10/2017	@ Jacksonville	Michael Choice	2nd/4th/5th	8/2/2019	vs. Jacksonville	*Cooper Hummel	2nd/6th
8/27/2017	vs. Jacksonville	Jacob Nottingham	n 2nd/4th	7/21/2021	@ Mississippi	Chad Spanberger	2nd/3rd/9th
5/4/2018	vs. Jacksonville	Wendell Rijo	3rd/4th				
5/15/2018	vs. Pensacola	Corey Ray	1st/3rd	*Homered f	from both sides of	the plate	
5/27/2018		Jake Gatewood	6th/8th				

4th/8th

2022 BILOXI SHUCKERS 143

Jake Hager

ALL-TIM	E BACK-TO-BACK H	OME RUNS				
Date	Opponent	Home Run #1	Hom	ie Run #2	Home Run #3	Inning
6/9/15	vs. Mobile	Taylor Green	Tyro	ne Taylor		4th
8/27/17	@ Jacksonville	Angel Ortega	Javie	er Betancourt	Jacob Nottingham	7th
5/6/18	vs. Jacksonville	Nick Franklin	Dyla	n Moore	· ·	5th
6/10/18	@ Jacksonville	Lucas Erceg	Blak	e Allemand		9th
7/13/18	@ Jacksonville	Jake Gatewood	Luca	s Erceg		6th
4/20/19	vs. Jacksonville	Dillon Thomas	Wes	ton Wilson		6th
4/20/19	vs. Jacksonville	Weston Wilson	Patri	ick Leonard		8th
5/12/19	@ Jacksonville	Jake Gatewood		ton Wilson		1st
6/3/19	@ Mississippi	Trent Grisham		Gatewood		3rd
8/9/19	@ Tennessee	Cooper Hummel		ton Wilson		9th
8/16/19	vs. Mobile	Bruce Caldwell		Hinojosa		3rd
GRAND S	SLAMS (12)					
		All-1	ime Gra	nd Slams		
Date	Opponent	Player		Inning	Against	
6/19/2015	vs. Montgor	mery Nick Rami	rez	8th	Colton Reavis	
6/30/2016	at Birmingh	am Nick Rami	rez	3rd	Brandon Brennan	
5/4/2017	vs. Montgor	mery Johnny Da	avis	3rd	Greg Harris	
6/13/2017	vs. Jackson	ville Nick Rami	rez	6th	Junichi Tazawa	
7/23/2017	' at Mississip	pi Jacob Not	tingham	3rd	Kolby Allard	
4/30/2018	at Birmingh	am Wendell R	ijo	1st	lan Clarkin	
6/11/2018	at Jacksony	rille Kodi Mede	iros	5th	Kolton Mahoney	
6/29/2018	s vs. Mobile	Gabriel No		6th	Jesus Castillo	
7/27/2018		Corey Ray	•	9th	Jose Queliz	
8/24/2019	_			8th	Jason Hursh	
5/21/2021				3rd	Luis Lugo	
5/23/2021	_	,		7th	Wyatt Short	
	E LEADOFF HOME R	` '		0 15:11		
Date	Player	Opponent		Opponent Pitcher	<u>r</u>	
8/2/17	Johnny Davis	vs. Jacksonvill	е	Joe Gunkel		
5/15/18	Corey Ray	@ Pensacola		Vladamir Gutierre	Z	
5/16/18	Corey Ray	@ Pesnacola		Wyatt Strahan		
5/17/18	Corey Ray	vs. Chattanoo	ga	Lewis Thorpe		
6/7/18	Corey Ray	@ Pensacola		Wyatt Strahan		
7/11/18	Corey Ray	vs. Jackson		Ryan Atkinson		
7/22/18	Corey Ray	vs. Tennessee		Thomas Hatch		
7/24/18	Corey Ray	@ Jackson		Justin Donatella		
8/8/18	Corey Ray	@ Tennessee		Matt Swarmer		
8/21/18	Corey Ray	vs. Pensacola		Tony Santillan		
5/16/19	Michael O'Neill	vs. Chattanoo	,	Scott Moss		
8/2/19	Ryan Aguilar	vs. Jacksonvill		Pablo Lopez		
8/27/19	Joantgel Segovia	vs. Mississippi		Nolan Kingham		
7/14/21	Garrett Mitchell	@ Montgomer	у	Faustino Carrera		
8/5/21	David Hamilton	vs. Pensacola		Zach McCambley	1	
	E INSIDE THE PARK					
Date 6/9/17	Player Blake Allemand	Opponent vs. Jacksonville	Inning 3rd			
4/20/18	Jake Hager	@ Mobile	6th			
6/11/18	Jake Gatewood	@ Jacksonville	5th			
6/28/18	Corey Ray	vs. Mobile	2nd			
7/19/18	Luis Aviles Jr.	vs. Tennessee (G2)	2nd			
7/20/18 <b>Δ</b> 11. <b>T</b> IM	Corey Ray  E STEALS OF HOME	vs. Tennessee	8th			
Date	Player	Opponent	Inning			
4/17/18	Corey Ray	Mobile	1st			
7/16/18	Luis Aviles Jr.	Jacksonville	2nd			
9/3/18	Trent Grisham	Birmingham	5th			
6/18/21	Ryan Aguilar	Rocket City	2nd			
9/8/21	David Hamilton	Pensacola	1st			

# ALL-TIME FIVE-HIT (OR MORE) GAMES

Date	Player	Opponent	Hits				
9/1/2015	Garrett Cooper (5)	@ Mississippi	Triple (2nd)	Single (4th)	Single (6th)	Double (7th)	Single (9th)
8/2/2017	Johnny Davis (5)	vs. Jacksonville	Home Run (1st)	Single (2nd)	Single (4th)	Single (6th)	Single (7th)
9/10/2019	Luis Aviles Jr. (5)	vs. Jackson (SLCS)	Single (1st)	Single (3rd)	Single (4th)	Home Run (6th)	Single (8th)
7/21/2021	Chad Spanberger	@ Mississippi	Home Run (2nd)	Home Run (3rd)	Single (5th)	Single (8th)	Home Run (9th)

### LONGEST HITTING STREAKS

Player	Games	Started	Ended	Batting Average During Streak
C.J. Hinojosa	15	7/2/19	7/23/19	.400 (20-50)
Patrick Leonard	15	5/30/19	6/13/19	.448 (26-58)
Luis Aviles Jr.	15	6/7/19	6/27/19	.339 (21-62)
Brice Turang	15	5/26/21	6/11/21	.375 (24-64)
Orlando Arcia	14	8/16/15	8/30/15	.393 (22-56)
Johnny Davis	13	8/24/16	4/10/17	.327 (17-52)
Garrett Cooper	12	6/9/16	7/4/16	.383 (18-47)
Nate Orf	12	5/25/15	6/7/15	.381 (16-42)
David Hamilton	12	8/3/21	8/15/21	.260 (13-50)
Mauricio Dubon	11	5/7/17	5/17/17	.426 (20-47)
Keston Hiura	11	7/20/18	7/31/18	.356 (16-45)
Yadiel Rivera	11	4/11/15	4/23/15	.385 (15-39)
Kyle Wren	11	5/4/15	5/15/15	.333 (14-42)

### LONGEST ON-BASE STREAKS

Player	Games	Started	Ended	On-Base Percentage During Streak
Cooper Hummel	27*	8/5/19	9/5/19	.479
Garrett Cooper	25	6/5/16	7/4/16	.416
Orlando Arcia	22	4/29/15	5/21/15	.378
Kyle Wren	22	4/30/15	5/22/15	.413
Michael Choice	20	6/1/17	6/26/17	.420
Dustin DeMuth	20	4/16/17	5/12/17	.414
Troy Stokes Jr.	20	6/21/18	7/12/18	.424
Dustin Houle	19	4/8/17	5/20/17	.443
Yadiel Rivera	19	4/9/15	4/29/19	.414
Brent Diaz	19	5/16/21	7/7/21	.370

<sup>\*</sup>Includes Postseason

# LONGEST SCORELESS INNING STREAKS

Player	Innings	Started	Ended
Brandon Woodruff	25.2	7/8/16	8/3/16
Trey Supak	23.0	5/18/19	6/24/19
Corbin Burnes	22.1	6/7/17	6/27/17
Dylan File	20.1	7/20/19	8/11/19
Tyler Wagner	20.0	8/10/15	9/1/15
Brent Suter	19.2	6/10/15	6/25/15
Ethan Small	19.2	5/26/21	6/12/21
Josh Hader	19.1	5/11/16	5/28/16
Zack Brown	17.2	6/10/18	6/25/18

2022 BILOXI SHUCKERS

145

**Shuckers History** 

### ALL-TIME ALL-STAR GAME APPEARANCES

THE THE THE GIAN GAM	
2015 Southern League AS	Game
Montgomery, Ala.	
Orlando Arcia	SS
*Jaye Chapman	RHP
Brooks Hall	RHP
Hobbs Johnson	LHP
Jorge Lopez	RHP
Damien Magnifico	RHP
Nick Ramirez	1B
Michael Reed	OF
Austin Ross	RHP
Tyler Wagner	RHP
Adam Weisenburger	С
*Kyle Wren	OF

• •		
	2016 Southern League	AS Game
	Pearl, Miss.	
	Tristan Archer	RHP
	Garrett Cooper	1B
	Josh Hader	LHP
	Jacob Nottingham	С
	Stephen Peterson	LHP
	Brett Phillips	OF
	*Kyle Wren	OF

#2017 Southern League AS Game			
Pensacola, FL			
Mauricio Dubon	SS		
Dustin DeMuth	1B		
Aaron Wilkerson	RHP		
Angel Ventura	RHP		
Matt Ramsey	RHP		
Nick Ramirez	LHP		

# - Game was not played (rainout)


# 2018 Southern League AS Game Birmingham, Ala. Corey Ray

Corey Ray	OF
Troy Stokes Jr.	OF
*Jake Gatewood	1B
Jake Hager	SS
Zack Brown	RHP
Thomas Jankins	RHP
Quintin Torres-Costa	LHP
Jon Olczak	RHP
Nate Griep	RHP
*Nick Ramirez	LHP

2019 Southern League AS Game		
Biloxi, MS		
Patrick Leonard	1B	
Weston Wilson	3B	
Luis Aviles Jr.	SS	
Trent Grisham	DH	
Dillon Thomas	OF	
Trey Supak#	RHP	
Johan Belisario	RHP	
Luke Barker	RHP	
Nate Griep	RHP	

- \* Elected but did not attend game # - Starting Pitcher for South Division
- (10 participants in 2015 is a Southern League record)

No All-Star Game was held in 2020 due to the cancelled Minor League Season and no All-Star Game was held in 2021



### YEAR-BY-YEAR AWARDS

2015		
Southern League Yearly Awards		
Manager of the Year	Carlos Subero	
Most Outstanding Pitcher	Jorge Lopez	

#### Southern League Postseason All-Stars

Orlando Arcia Jorge Lopez

Southern League Awards

Hitter of the Week	Orlando Arcia (5/25-31)
Pitcher of the Week	Brooks Hall (6/8-14)
Hitter of the Week	Tyrone Taylor (6/8-14)
Pitcher of the Week	Brent Suter (6/15-21)
Hitter of the Week	Victor Roache (7/20-26)
Pitcher of the Week	Adrian Houser (8/24-30)

Organizational Awards

Pitcher of the Month	Brooks Hall (April)
Player of the Month	Michael Reed (May)
Pitcher of the Month	Jorge Lopez (June)
Pitcher of the Month	Jorge Lopez (July)
Pitcher of the Month	Jorge Lopez (August)
	,

#### MiLB Awards

Rawlings Gold Glove	Orlando Arcia
---------------------	---------------

### MLB Futures Game All-Star (Great American Ballpark)

Orlando Arcia

2017		
Southern League Awards		
Pitcher of the Week	Aaron Wilkerson (5/15-21)	
Pitcher of the Week	Corbin Burnes (7/3-10)	
Pitcher of the Week	Aaron Wilkerson (7/17-23)	

Organizational Award	9
----------------------	---

Pitcher of the Month	Corbin Burnes (June)
Pitcher of the Month	Aaron Wilkerson (July)
Pitcher of the Month	Freddy Peralta (August)
Player of the Month	Jacob Nottingham (June)
Player of the Month	Troy Stokes Jr (July)

### Southern League Postseason All-Stars

Hustler of the YearJo	hnny	D	avis
-----------------------	------	---	------

#### MLB Futures Game All-Star (Marlins Park)

Mauricio Dubon

2016		
Southern League Awards		
Hitter of the Week	Brett Phillips (5/3-8)	
Pitcher of the Week	Brandon Woodruff (7/11-17)	
Pitcher of the Week	Brandon Woodruff (7/18-24)	
Player of the Month	Brandon Woodruff (July)	
Hitter of the Week	Clint Coulter (8/8-14)	
Pitcher of the Week	Taylor Jungmann (8/22-28)	

#### Organizational Awards

#### MLB Futures Game All-Star (Petco Park)

Josh Hader

2018		
Southern League Yearly Awards		
Most Valuable Player	Corey Ray	
Most Outstanding Pitcher	Zack Brown	
Manager of the Year	Mike Guerrero	

#### Southern League Postseason All-Stars

OF - Corey Ray Right-Handed Starter - Zack Brown

Relief Pitcher - Nate Griep

Southern League Awards

Southern League Awarus	
Player of the Week	Jake Gatewood (5/21-27)
Relief Pitcher of the Month	Jon Olczak (May)
Pitcher of the Week	Zack Brown (6/11-17)
Player of the Week	Corey Ray (7/16-22)
Pitcher of the Week	Trey Supak (7/23-29)
Player of the Month	Corey Ray (July)
•	

Organizational Awards

Pitcher of the Month	Zack Brown (May)
Pitcher of the Month	Cody Ponce (July)
Pitcher of the Month	Braden Webb (August)

## MiLB Awards

Rawlings Gold Glov	/e	Troy	Stok	es.	Jr
--------------------	----	------	------	-----	----

#### MLB Futures Game All-Star (Nationals Park)

Keston Hiura Luis Ortiz

2022 BILOXI SHUCKERS 147

-

Shuckers History

#### YEAR-BY-YEAR AWARDS

2019	
Southern League Yearly Awards	
Most Outstanding Pitcher	Trey Supak

#### Southern League Postseason All-Stars

1B - Patrick Leonard

Right-Handed Starter - Trey Supak Relief Pitcher - Nate Griep

Southern Leagu	ue Awards
----------------	-----------

Southern League Awarus	
Pitcher of the Week	Trey Supak (4/15-21)
Player of the Week	Weston Wilson (4/22-28)
Player of the Month	Weston Wilson (April)
Pitcher of the Week	Alec Bettinger (5/26-6/2)
Player of the Week	Trent Grisham (5/26-6/2)
Relief Pitcher of the Month	Nate Griep (May)
Pitcher of the Week	Bowden Francis (6/10-16)
Pitcher of the Week	Trey Supak (7/15-21)

#### Organizational Awards

Player of the Month	Trent Grisham (May)
Player of the Month	
Pitcher of the Month	Alec Bettinger (July)

#### MLB Futures Game All-Star (Progressive Field)

RHP Devin Williams

#### ALL-TIME ROBIN YOUNT WINNERS

#### 2015



#### Orlando Arcia - Brewers Minor League Player of the Year

In the Shuckers inaugural season, Arcia finished in the Top 5 in the Brewers' organization in batting average (.307), RBI (69) and stolen bases (25). The shortstop was also named a Southern League Mid-Season All-Star, Postseason All-Star and the Southern League Player of the Week for the week of June 1. Additionally, Arcia collected the MiLB Rawlings Gold Glove for shortstop, was named a MiLB Brewers' Organizational All-Star and was named the MiLB.com Staff Choice for Breakout Prospect. Arcia also became the first Shuckers' player to participate in the MLB Future All-Stars Game at Great American Ballpark.

2021

Pitcher of the Week .....Jesus Castillo (8/16-22)

Player of the Week ...... Mitch Longo (9/14-19)

Player of the Month ......Mitch Longo (September)

MLB Futures Game All-Star (Coors Field)

Double-A South Awards

Organizational Awards

LHP Ethan Small



#### Jorge Lopez - Brewers Minor League Pitcher of the Year

Lopez dominated the Southern League in his first season at Double-A, going 12-5 with a 2.26 ERA in 24 starts for the Shuckers. The righty finished second in the league in ERA, WHIP (1.10) and batting average against (.205), tied for first in wins and third in strikeouts (137) en route to the Southern League Most Outstanding Pitcher Award. Similar to Arcia, Lopez was named a Southern League Mid-Season All-Star and a Postseason All-Star, while collecting honors as an MiLB Organizational All-Star, a Baseball America Double-A All-Star and a Baseball America Minor League All-Star. In the Brewers' organization, Lopez set the pace in wins and finished second in ERA and strikeouts.

#### 2016



#### Brandon Woodruff - Brewers Minor League Pitcher of the Year

Woodruff started his season with High-A Brevard County but made his impact with Biloxi in 2016, making 20 starts with the Shuckers. In the Brewers' organization, Woodruff led all pitchers in ERA (2.68), wins (14) and strikeouts (173). The Tupelo, MS native also led the Southern League in WHIP (1.04) and batting average against (2.11) while finishing third in ERA and fourth in strikeouts. Woodruff was named the Southern League Pitcher of the Month for July after twice taking home Pitcher of the Week in the month, and also collected MiLB Organizational All-Star honors and was named a Baseball America Minor League All-Star.

148 2022 BILOXI SHUCKERS

#### ALL-TIME ROBIN YOUNT WINNERS

#### 2017



#### Corbin Burnes - Brewers Minor League Pitcher of the Year

In just his second professional season, Burnes took the Brewers' organization by storm, leading the organization in ERA (1.67) and finishing third in strikeouts (140). After making 10 starts with High-A Carolina, Burnes earned a promotion to Biloxi on May 30 and continued his roll, earning Pitcher of the Week Honors for the week of July 9. Along with being named the Brewers' Minor League Pitcher of the Year, Burnes was named a MiLB Organizational All-Star, a Baseball America Double-A All-Star and a Baseball America Minor League All-Star.

#### 2018



#### Corey Ray - Brewers Minor League Player of the Year

The Brewers' Minor League Player of the Year award was just one of the many accolades that Ray earned after his breakout season in 2018. During the year, Ray led the Southern League in home runs (27), stolen bases (37), doubles (32), extra-base hits (66) and total bases (254), while finishing second in slugging percentage (.477) and runs scored (86), third in hits (127) and fourth in RBI (74). Ray became the first player in Southern League history to lead the league in both home runs and stolen bases as part of his Southern League MVP season that also featured a Mid-Season All-Star nod, a Postseason All-Star honor and Southern League Player of the Month honors in July. The former fifth-overall pick also led the Brewers' organization in home runs and stolen bases while finishing second in RBI and was named an MiLB Organizational All-Star.



### Zack Brown - Brewers Minor League Pitcher of the Year

Brown pitched his way to the top of the Southern League leaderboard and the Brewers' organization with a breakout season in 2018. The righty led the Brewers' organization in ERA (2.40) and finished third in strikeouts (119) despite missing almost a month with a high-ankle sprain. He took home the Southern League Most Outstanding Pitcher Award after leading the league in ERA and winning percentage (.900) while finishing second in WHIP (1.04) and batting average against (.207). He was named the Southern League Pitcher of the Week after throwing a complete game shutout on June 15, and also was named a Mid-Season All-Star, a Postseason All-Star, an MiLB Organizational All-Star and a Baseball America Double-A All-Star.

#### 2019



### Trent Grisham - Brewers Minor League Player of the Year

Trent Grisham's incredible 2019 started in Biloxi and ended in Milwaukee playing right field for the Brewers. The 2015 first-round pick found his swing in late May, starting with a 4-for-5 performance against the Mobile BayBears on May 26. Grisham set a franchise record with four walks in a game on June 1, and tied a Shuckers' franchise record by homering in four straight games from May 31 to June 3.

Over his final 20 games with the Shuckers, Grisham slashed .342/.479/.822 with seven doubles, two triples, eight home runs and 25 RBI, walking 20 times while striking out just eight. He reached base safely in 19 of those 20 games and hit safely in 15 of them. He was named a Southern League Midseason All-Star and started in centerfield at MGM Park in the All-Star Game on June 18 before a promotion to Triple-A San Antonio. Grisham continued his hot hitting at San Antonio, slashing .381/.471/.776 in 34 games with eight doubles, three triples, 13 home runs, 30 RBI and 37 runs scored. Grisham was named the Brewers' Minor League Player of the Month in May, June and July before earning a promotion to Milwaukee on August 1. Despite playing with the Big League club for the last month of the season, Grisham led the Brewers' Minor League system in home runs (26), finished second in extra-base hits (54) and total bases (223), third in walks (67), tied for fourth in RBI (71) and fifth in runs scored (71).

### 2021



### Ethan Small - Brewers Minor League Pitcher of the Year

Ethan Small was assigned to the Shuckers to begin the 2021 season and in his first start at MGM Park he authored the first five innings of Biloxi's first nine-inning no-hitter. After finishing May with a 4.24 ERA, Small kicked it into another gear in the month of June, tossing 10.2 scoreless innings across two starts, allowing just three hits and striking out 19 batters. He then tied the Shuckers' franchise record with 12 strikeouts across 6.2 innings on June 12 against Mississippi. In his final start with the Shuckers, Small hurled seven scoreless innings and allowed just three hits and one walk while registering nine strikeouts. The lefty was promoted to Triple-A Nashville, and despite a finger injury, made nine appearances and pitched to a 2.06 ERA with the Sounds. All told, Small went 4-2 with a 1.98 ERA in 18 starts and was selected to the MLB All-Star Futures Game along with earning Brewers' Minor League Pitcher of the Month honors in June.

2022 BILOXI SHUCKERS

#### ALL-TIME POSTSEASON HISTORY

	2015 // Southern League Divisional Championship			
Mgr (Affiliate)	Date	Opponent	W/L	Score
Carlos Subero (Brewers)	9/10/15	Pensacola (Reds)	Win	4-2
	9/11/15	Pensacola	Win	6-0
	9/12/15	at Pensacola	Win	7-5

Won best-of-five series, 3-0

The Biloxi Shuckers continued their miracle season into the 2015 postseason with a 3-0 sweep over the Pensacola Blue Wahoos, earning the Southern League South championship. Biloxi broke a 1-1 Game One tie as Orlando Arcia drove in his second run of the game in the fifth inning. Shuckers starter Jorge Lopez dominated the Blue Wahoos lineup with seven strikeouts over 6.2 innings of work...Game Two saw Biloxi jump to a quick 1-0 lead after an inning for a second consecutive game, but a fourrun fifth blew the game open in a 6-0 shutout...Biloxi finished off the sweep in Pensacola, using a five-run fourth to break the game open to 6-0...The Blue Wahoos added five runs of their own in the seventh, but the Shuckers held on for their first-ever postseason series victory...Biloxi starters Jorge Lopez, Adrian Houser and Tyler Wagner allowed just one unearned run on eight hits, 23 strikeouts and seven walks over 21.2 innings....The Shuckers offense out-hit the Blue Wahoos 33-11 and hit .320 with 15 extra-base hits in the three games.

2013 // Goddieni League Ghampionship						
Date	Opponent	W/L	Score			
9/16/15	Chattanooga (Twins)	Win	7-2			
9/17/15	Chattanooga	Loss	6-1			
9/19/15	at Chattanooga	Win	2-0			
9/20/15	at Chattanooga	Loss	4-2			
9/21/15	at Chattanooga	Loss	4-0			

Lost best-of-five series to Chattanooga, 3-2

Biloxi's inaugural campaign came one win shy of capping off a miracle season as the Shuckers fell in five games to the Chattanooga Lookouts in the 2015 Southern League Championship... Yadiel Rivera (2-for-5) and Michael Reed (2-for-3) paced the top of the lineup in Game One, helping the Shuckers to a 7-2 victory...Southern League Most Outstanding Pitcher Jorge Lopez continued his postseason dominance with six strikeouts over seven innings, while allowing just one run on four hits...Southern League MVP Max Kepler's grand slam in Game Two helped the Lookouts take Game Two by a score of 6-1...Michael Reed's first inning sacrifice fly brought the Shuckers a game away from the championship in a 2-0 Game Three victory...Biloxi let a late lead slip away in Game Four, surrendering four runs in the sixth to see their 2-0 lead turn into a 4-2 defeat...Biloxi fell behind 3-0 after three innings in Game Five, and ultimately dropped the finale by a score of 4-0.



		2018 // Southern League Divisional Championship		
Mgr (Affiliate)	Date	Date Opponent W/L		
Mike Guerrero (Brewers)	9/5/18	Pensacola (Reds)	Win	4-3 (12)
	9/6/18	Pensacola	Loss	4-1
	9/7/18	at Pensacola	Win	3-2
	9/8/18	Pensacola	Win	9-1

Won best-of-five series, 3-1

In their first trip back to the postseason since their inaugural campaign, the Shuckers yet again matched up with Pensacola for the South Division crown... In Game One, the Blue Wahoos got on the board in the third thanks to a two-run homer by T.J. Friedl off Zack Brown.... Brown, the Most Outstanding Pitcher in the Southern League, would allow just those two runs in 6.0 innings of work, giving up three hits and walking one while striking out five... The Shuckers plated a run in the fifth on a sac fly by Trent Grisham, but Pensacola widened their lead on a solo homer by Taylor Featherston in the seventh... In the bottom of the frame, Blake Allemand scored on a throwing error by Featherston, and Lucas Erceg tied the game in the 8th with a solo homer... Nate Griep and Cody Ponce each threw 2.0 scoreless frames, and in the bottom of the 12th, Max McDowell came off the bench and delivered the game-winning RBI single... In Game Two, Pensacola starter Victor Gutierrez shut down the Shuckers offense, hurling 7.1 innings and allowing just one run on five hits, while also going 1-for-3 at the plate with a two RBI double.... In the lone game at Blue Wahoos Stadium, Shuckers starter Trey Supak walked six batters in 3.0 frames, but struck out five and allowed just one run in the second... Troy Stokes Jr. tied the game in the third with an RBI double, but the Blue Wahoos went back in front in the seventh on a Shed Long single... As they had done all season, the Shuckers rallied in the eighth inning, tying the game on a sacrifice fly by Trent Grisham before Keston Hiura drove in the winning run with an RBI double... Nate Griep picked up the save in the ninth despite having the tying run on third, putting Biloxi one game from the Championship Series... In Game Four, the Shuckers separated early thanks to a three-run homer by Keston Hiura in the first and a bases-clearing double from Hiura in the second... All told, the Shuckers second baseman went 2-for-5 with six RBI... Marcos Diplan spun 6.0 innings of one hit, one run work, walking just two while striking out 10 to help send the Shuckers to the Southern League Championship Series.

2018 // Sc	uthern League	Championshi	Ì
------------	---------------	-------------	---

Date	Opponent	W/L	Score
9/11/18	at Jackson (Diamondbacks)	Win	7-0
9/12/18	at Jackson	Loss	7-3
9/14/18	Jackson	Loss	12-7
9/15/18	Jackson	Loss	3-2

Lost best-of-five series to Jackson, 3-1

Biloxi got off to an exceptional start in Game One at Jackson, scoring two runs in the first inning... RHP Braden Webb didn't allow a hit until the seventh inning, going 6.0+ innings of one-hit ball while walking three and striking out seven... Troy Stokes Jr (2-for-5, 2B, RBI), Lucas Erceg (2-for-5, 2B, 2 RBI) and Trent Grisham (2-for-5, 2B, R) all had two hits for the Shuckers... In Game Two, the Shuckers scored three in the top of the first, but allowed a run in the bottom of the first & second and three runs in the bottom of the third, ultimately falling 7-3 while being held to just four hits... Back at MGM Park, Jackson scored five runs in the third off RHP Thomas Jankins and got 6.0 innings out of Justin Donatella as part of a 12-7 win... Needing to win to keep their season alive, Biloxi fell down 2-0 three batters into Game 4 on a two-run homer by Kevin Medrano... RHP Trey Supak recovered and didn't allow another run to score in his 5.1 innings of work... Stokes Jr. hit a solo homer in the fourth to get the Shuckers within a run, and Keston Hiura tied the game in the sixth with an RBI single... In the top of the ninth, Evan Marzilli hit a pinch-hit double off Nate Griep scoring the game-winning run for Jackson.



The Shuckers

#### ALL-TIME POSTSEASON HISTORY

	20	019 // Southern League Division		npionship
Mgr (Affiliate)	Date	Opponent	W/L	Score
Mike Guerrero (Brewers)	9/4/19	Pensacola (Twins)	Win	11-10 (10)
,	9/5/19	Pensacola `	Win	4-1 `´
	9/6/19	at Pensacola	Loss	3-2
	9/7/19	Pensacola	Loss	10-5
	9/8/19	Pensacola	Win	8-4

Won best-of-five series, 3-2

For a second consecutive season, the Shuckers won both the first and second half South Division titles, meaning that they faced the wild card Pensacola Blue Wahoos. In an exciting Game One, Biloxi jumped out to a 2-0 lead after three frames. Pensacola scored three runs in the fourth to go in front, but the Shuckers responded with five in the bottom of the fifth. Carrying a 9-5 lead going into the ninth inning, All-Star closer Nate Griep allowed a grand slam to Alex Kiriloff that tied the game at 9-9 before Royce Lewis hit a go-ahead homer in the next at bat. In the bottom of the ninth, Joantgel Segovia drove in C.J. Hinojosa to tie the game before Dillon Thomas hit a walk-off homer to walk it off in 10 innings. Game Two was highlighted by a career performance by RHP Dylan File, who carried a shutout into the ninth inning before allowing a solo home run to Alex Kiriloff. All told, File tossed 8.1 innings and allowed one run on two hits while walking one and striking out six. Dillon Thomas and Jake Gatewood each homered for a second straight day to give Biloxi a 2-0 series lead... In Pensacola for Game Three, Biloxi fell behind 2-0 after four innings, but tied the game in the top of the fifth with a two-run frame, chasing Jordan Balazovic from his Double-A debut. Travis Blankenhorn drove in the go-ahead run for the Blue Wahoos in the bottom of the fifth inning, and the Shuckers were held to just one hit for the remaider of a 3-2 defeat... Back in Biloxi for Game Four, the Shuckers responded to a two-run top of the first by Pensacola by scoring four runs in the bottom of the first inning, including a third homer of the postseason from Jake Gatewood. Pensacola tied the contest with two runs in the third and went ahead in the seventh on a Mark Contreras home run. C.J. Hinojosa tied the game in the bottom of the eighth on a throwing error, but the Blue Wahoos tagged closer Nate Griep for three runs as part of a five-run top of the ninth to win Game Four 10-5. In a winner-take-all Game Five, the Shuckers and Blue Wahoos went blow for blow through the first seven innings, heading to the eighth tied at 3-3. Pensacola went ahead in the top of the eighth on a Ryan Jeffers solo home run. In the bottom of the eighth, the first two batters reached, bringing up Dillon Thomas. The Shuckers centerfielder squared to bunt but was struck square in the jaw by a fastball. The hit by pitch loaded the bases but also ended the season for Thomas. The next five batters reached, scoring five runs for the Shuckers before Anthony Bender closed out an 8-4 series clinching victory for the Shuckers.



2010 //	Southern	AIINCA	Championship

2010 // Coddictil Lougue Championomp							
Date	Opponent	W/L	Score				
9/10/19	Jackson (Diamondbacks)	Win	9-7				
9/11/19	Jackson `	Loss	6-2				
9/13/19	at Jackson	Loss	2-0				
9/14/19	at Jackson	Win	4-2				
9/15/19	at Jackson	Loss	6-2				

Lost best-of-five series to Jackson, 3-2

For a second straight season, the Shuckers and Generals met in the Southern League Championship Series. In Game One at MGM Park, Luis Aviles Jr., playing in centerfield for the first time in his career, led the offense by going 5-for-5 with a home run, an RBI and four runs scored. The Shuckers took a 5-1 lead after three innings before the Generals stormed back and scored four in the top of the fourth to tie the game at 5-5. Biloxi then scored two in the fourth, one in the fifth and one in the sixth to go in front for good... In Game Two, Dylan File was yet again masterful on the mound, tossing 6.0 innings and allowing one uneared run on four hits with no walks and nine strikeouts. For the Generals, Jeff Green countered with seven scoreless innings and the Generals took a 2-0 lead into the bottom of the eighth. Biloxi loaded the bases with one out in the home half of the eighth and Cooper Hummel tied the game with a double to right. In the top of the ninth, a walk, three straight doubles and a single scored four runs to rally and tie the series as it shifted to Jackson... Game Three yet again brough a pitchers duel with Bowden Francis allowing two runs in 5.2 innings while Matt Peacock did not allow a run in 5.2 innings of work before leaving the game with a blister. Biloxi brought the tying run to the plate in the top of the ninth, but a diving, full extension catch by Ben DeLuzio in right field for the last out of the game denied the Shuckers a chance for a game three win... Facing elimination, the Shuckers got a gritty 4.1 innings of work from Cam Roegner, who allowed just two runs, one earned, while working around four walks. On offense, the Shuckers scored a run in the first on a passed ball and added to their lead with an RBI single by Mario Feliciano in the third. Jake Gatewood gave Biloxi some breathing room in the fourth with a solo home run, his fourth of the postseason. Tyler Spurlin, Daniel Brown, Jon Olczak and Nate Griep combined for 4.2 scoreless, hitless innings of relief to force a winner-take-all Game Five... In the last game of the season, Biloxi jumped out to a 1-0 lead on a Weston Wilson single. But in the bottom of the first, Jackson scored five runs against RHP Drew Rasmussen to take a lead they wouldn't relinquish. Alec Bettinger came out of the bullpen and threw 3.2 innings of scoreless relief, but the Shuckers were held without a hit from the third to the seventh and scored their final run of the 2019 season on a Bruce Caldwell single in the ninth.

Individual Postseason Hitting		ALL-TIME POSTSEASON HISTORY
RBI, Game	Individual	Postseason Hitting
Runs Scored, Game	Hits, Game	
Doubles, Game	RBI, Game	6, Keston Hiura (9/8/18 vs. PNS)
Doubles, Game		
Triples, Game		
Home Runs, Game		
At Bats, Game		
Total Bases, Game		
Walks, Game		
Strikeouts, Game		
Stolen Bases		
Most Consecutive At-Bats With a Hit.		
Most Consecutive Games With a Home Run		
Individual Postseason Pitching		
Dongest Outing	Most Consecutive Games with a Home Run	
Most Strikeouts, Game       10, 3X, Marcos Diplan (9/8/18 vs. PNS), Josh Hader (9/20/15 @ CHA); Adrian Houser (9/11/15 vs. PNS Most Walks, Game       6, Trey Supak (9/7/18 @ PNS Most Walks, Game         Most Runs Allowed, Game       .5, 5X, last, Drew Rasmussen, 9/15/19 @ JXN         Team Hitting         Runs, Inning       .11, 9/4/19 vs. PNS (8th); 9/8/19 vs. PNS (8th); 9/8/19 vs. PNS (8th); 9/8/19 vs. PNS (8th)         Hits, Game       .17, 9/4/19 vs. PNS         Doubles, Game       .5, 9/12/15 @ PNS         Triples, Game       .1, 2X, last, 9/16/15 vs. CH/Home Runs, Game         Extra-Base Hits, Game       .8, 9/4/19 vs. PNS         Strikeouts, Game       .8, 9/4/19 vs. PNS         Fewest Strikeouts, Game       .4, 9/6/18 vs. PNS         Most Walks, Game       .7, 9/19/15 @ CH         Most Runs Allowed, Game       .7, 9/19/15 @ CH         Most Runs Allowed, Inning       .5, 5X, last, 9/15/19 @ JXN (1st Most Hits, Allowed, Game         Most Runs Allowed, Game       .15, 9/14/18 vs. JX         Most Home Runs, Inning       .2, 2X, 9/5/19 vs. PNS; 9/11/18 @ JXN; 9/8/18 vs. PNS         Most Home Runs, Inning       .5, 5X, last, 9/15/19 @ JXN; 9/8/18 vs. PNS         Most Home Runs, Inning       .2, 9/5/19 vs. PNS; 9/11/18 ws. PNS         Most Home Runs, Inning       .2, 2X, 9/4/19 vs. PNS; 9/11/18 ws. PNS         Most Home Runs, Inning       .2,		
Most Walks, Game         6, Trey Supak (97/18 @ PNS Most Runs Allowed, Game         5, 5X, last, Drew Rasmussen, 9/15/19 @ JXN           Runs, Game         11, 9/4/19 vs. PNS (5th); 9/8/19 vs. PNS (5th); 9/8/19 vs. PNS (8th Hits, Game         17, 9/4/19 vs. PNS (5th); 9/8/19 vs. PNS (8th Hits, Game           Doubles, Game         5, 2X, 9/4/19 vs. PNS (5th); 9/8/19 vs. PNS (8th Hits, Game         17, 9/4/19 vs. PNS           Doubles, Game         1, 2X, last, 9/16/15 vs. CH/Home Runs, Game         4, 9/4/19 vs. PNS           Home Runs, Game         1, 2X, last, 9/16/16 vs. CH/Home Runs, Game         8, 9/4/19 vs. PNS           Extra-Base Hits, Game         8, 9/4/19 vs. PNS           Strikeouts, Game         14, 9/6/19 @ PNS           Fewest Strikeouts, Game         4, 9/6/18 vs. PNS           Most Walks, Game         7, 9/19/15 @ CH/Most Stolen Bases, Game           Most Runs Allowed, Game         2, 2X, 9/5/19 vs. PNS; 9/8/18 vs. PNS           Most Runs Allowed, Game         114, 9/5/18 vs. JXN (1st Most Hits, Allowed, Game           Most Runs Allowed, Game         15, 9/14/18 ws. JXN (1st Most Hits, Allowed, Game           Fewest Hits Allowed, Game         2, 9/5/19 vs. PNS; 9/11/18 @ JXN; 9/8/18 vs. PNS           Most Hits, Allowed, Game         2, 9/5/19 vs. PNS; 9/11/18 ws. JXN (1st Most Britan Inning)           Most Hits, Allowed, Game         9, 9/7/18 @ PNS           Most Hits, Allowed, Game         9, 9/7/18 @		
Team Hitting		
Runs, Game	Most Walks, Game	6, Trey Supak (9/7/18 @ PNS)
Runs, Game	Most Runs Allowed, Game	
Runs, Game	Te	eam Hitting
Hits, Game		
Doubles, Game.       5, 9/12/15 @ PNS         Triples, Game.       1, 2X, last, 9/16/15 vs. CH/         Home Runs, Game.       4, 9/4/19 vs. PNS         Extra-Base Hits, Game.       8, 9/4/19 vs. PNS         Strikeouts, Game.       14, 9/6/18 vs. PNS         Fewest Strikeouts, Game.       7, 9/19/15 @ CH/         Most Walks, Game.       7, 9/19/15 @ CH/         Most Stolen Bases, Game.       2, 2X, 9/5/19 vs. PNS; 9/8/18 vs. PNS         Most Runners Left on Base, Game       14, 9/5/18 vs. PNS         Most Runs Allowed, Game       12, 9/14/18 vs. JX         Most Runs Allowed, Inning       5, 5X, last, 9/15/19 @ JXN (1st         Most Hits, Allowed, Game       15, 9/14/18 vs. JXN         Fewest Hits Allowed, Game       2, 9/5/19 vs. PNS; 9/11/18 @ JXN; 9/8/18 vs. PNS         Most Home Runs Allowed, Game       3, 97/19 vs. PNS; 9/11/18 ws. JXN         Most Home Runs, Inning       2, 2X, 9/4/19 vs. PNS (9th), 9/14/18 vs. JXN (3rd         Most Strikeouts, Game       14, 9/8/18 vs. PNS         Most Walks Issued, Game       12, 9/5/18 vs. PNS         Longest Game, Innings       12, 9/5/18 vs. PNS         Longest Game, Time (9 innings)       3:19, 97/19 vs. PNS         Longest Game, Time (9 innings)       2:14 (9/11/15 vs. PNS         Longest Game, Time (9 innings)       3:51 (9/4/19 vs. PNS <td>Runs, Inning</td> <td></td>	Runs, Inning	
Doubles, Game.       5, 9/12/15 @ PNS         Triples, Game.       1, 2X, last, 9/16/15 vs. CH/         Home Runs, Game.       4, 9/4/19 vs. PNS         Extra-Base Hits, Game.       8, 9/4/19 vs. PNS         Strikeouts, Game.       14, 9/6/18 vs. PNS         Fewest Strikeouts, Game.       7, 9/19/15 @ CH/         Most Walks, Game.       7, 9/19/15 @ CH/         Most Stolen Bases, Game.       2, 2X, 9/5/19 vs. PNS; 9/8/18 vs. PNS         Most Runners Left on Base, Game       14, 9/5/18 vs. PNS         Most Runs Allowed, Game       12, 9/14/18 vs. JX         Most Runs Allowed, Inning       5, 5X, last, 9/15/19 @ JXN (1st         Most Hits, Allowed, Game       15, 9/14/18 vs. JXN         Fewest Hits Allowed, Game       2, 9/5/19 vs. PNS; 9/11/18 @ JXN; 9/8/18 vs. PNS         Most Home Runs Allowed, Game       3, 97/19 vs. PNS; 9/11/18 ws. JXN         Most Home Runs, Inning       2, 2X, 9/4/19 vs. PNS (9th), 9/14/18 vs. JXN (3rd         Most Strikeouts, Game       14, 9/8/18 vs. PNS         Most Walks Issued, Game       12, 9/5/18 vs. PNS         Longest Game, Innings       12, 9/5/18 vs. PNS         Longest Game, Time (9 innings)       3:19, 97/19 vs. PNS         Longest Game, Time (9 innings)       2:14 (9/11/15 vs. PNS         Longest Game, Time (9 innings)       3:51 (9/4/19 vs. PNS <td>Hits. Game</td> <td></td>	Hits. Game	
Triples, Game		
Home Runs, Game		2, 21 2 3
Extra-Base Hits, Game		
Strikeouts, Game       14, 9/6/19 @ PNS         Fewest Strikeouts, Game       4, 9/6/18 vs. PNS         Most Walks, Game       7, 9/19/15 @ CH/         Most Stolen Bases, Game       2, 2X, 9/5/19 vs. PNS; 9/8/18 vs. PNS         Most Runners Left on Base, Game       14, 9/5/18 vs. PNS         Most Runs Allowed, Game       12, 9/14/18 vs. JXN         Most Runs Allowed, Inning       5, 5X, last, 9/15/19 @ JXN (1st         Most Hits, Allowed, Game       1, 9/14/18 vs. JXN         Fewest Hits Allowed, Game       2, 9/5/19 vs. PNS; 9/11/18 @ JXN; 9/8/18 vs. PNS         Most Home Runs Allowed, Game       3, 9/7/19 vs. PNS         Most Home Runs, Inning       2, 2X, 9/4/19 vs. PNS (9th), 9/14/18 vs. JXN         Most Strikeouts, Game       14, 9/8/18 vs. PNS         Most Walks Issued, Game       14, 9/8/18 vs. PNS         Most Walks Issued, Game       12, 9/5/18 vs. PNS         Longest Game, Innings       12, 9/5/18 vs. PNS         Longest Game, Time (9 innings)       3:19, 9/7/19 vs. PNS         Longest Game, Time (9 innings)       2:14 (9/11/15 vs. PNS         Largest Margin, Victory       8, 9/8/18 vs. PNS         Largest Margin, Defeat       5, 3X, last, 9/7/19 vs. PNS         Largest Margin, Defeat       5, 3X, last, 9/7/19 vs. PNS         Largest Comeback       2, 9/5/18 vs. PNS		,
Fewest Strikeouts, Game		.,
Most Walks, Game       7, 9/19/15 @ CH/Most Stolen Bases, Game         Most Runners Left on Base, Game       2, 2X, 9/5/19 vs. PNS; 9/8/18 vs. PNS         Most Runners Left on Base, Game       14, 9/5/18 vs. PNS         Team Pitching         Most Runs Allowed, Game       12, 9/14/18 vs. JXN         Most Runs Allowed, Inning       5, 5X, last, 9/15/19 @ JXN (1st         Most Hits, Allowed, Game       15, 9/14/18 vs. JXN         Most Home Runs Allowed, Game       2, 9/5/19 vs. PNS; 9/11/18 @ JXN; 9/8/18 vs. PNS         Most Home Runs, Inning       2, 2X, 9/4/19 vs. PNS (9th), 9/14/18 vs. JXN (3rd         Most Strikeouts, Game       14, 9/8/18 vs. PNS         Most Walks Issued, Game       14, 9/8/18 vs. PNS         Longest Game, Innings       12, 9/5/18 vs. PNS         Longest Game, Time (9 innings)       3:19, 9/7/19 vs. PNS         Longest Game, Time (9 innings)       3:19, 9/7/19 vs. PNS         Longest Game, Time (9 innings)       2:14 (9/11/15 vs. PNS         Longest Game, Time (Extra Innings)       3:51 (9/4/19 vs. PNS         Largest Margin, Victory.       8, 9/8/18 vs. PNS         Largest Margin, Defeat       5, 3X, last, 9/7/19 vs. PNS         Largest Comeback       2, 9/5/18 vs. PNS         Most Players Used, Game       17, 2X, 9/5/18 vs. PNS	· ·	, ,
Most Stolen Bases, Game       2, 2X, 9/5/19 vs. PNS; 9/8/18 vs. PNS         Most Runners Left on Base, Game       14, 9/5/18 vs. PNS         Team Pitching         Most Runs Allowed, Game       12, 9/14/18 vs. JXN         Most Runs Allowed, Inning       5, 5X, last, 9/15/19 @ JXN (1st         Most Hits, Allowed, Game       15, 9/14/18 vs. JXN         Fewest Hits Allowed, Game       2, 9/5/19 vs. PNS; 9/11/18 @ JXN; 9/8/18 vs. PNS         Most Home Runs Allowed, Game       3, 9/7/19 vs. PNS         Most Home Runs, Inning       2, 2X, 9/4/19 vs. PNS (9th), 9/14/18 vs. JXN (3rd         Most Strikeouts, Game       14, 9/8/18 vs. PNS         Most Walks Issued, Game       14, 9/8/18 vs. PNS         Longest Game, Innings       12, 9/5/18 vs. PNS         Longest Game, Time (9 innings)       3:19, 9/7/19 vs. PNS         Shortest Game, Time (9 innings)       2:14 (9/11/15 vs. PNS         Largest Margin, Victory.       8, 9/8/18 vs. PNS         Largest Margin, Defeat       5, 3X, last, 9/7/19 vs. PNS         Largest Comeback       2, 9/5/18 vs. PNS, 9/17/15 vs. CH/Most Players Used, Game       17, 2X, 9/5/18 vs. PNS, 9/17/15 vs. CH/Most Players Used, Game		
Team Pitching		
Team Pitching		
Most Runs Allowed, Game       12, 9/14/18 vs. JXN         Most Runs Allowed, Inning       5, 5X, last, 9/15/19 @ JXN (1st         Most Hits, Allowed, Game       15, 9/14/18 vs. JXN         Fewest Hits Allowed, Game       2, 9/5/19 vs. PNS; 9/11/18 @ JXN; 9/8/18 vs. PNS         Most Home Runs, Inning       3, 9/7/19 vs. PNS (9th), 9/14/18 vs. JXN (3rd         Most Strikeouts, Game       14, 9/8/18 vs. PNS         Most Walks Issued, Game       9, 9/7/18 @ PNS         Team Miscellaneous         Longest Game, Innings       12, 9/5/18 vs. PNS         Longest Game, Time (9 innings)       3:19, 9/7/19 vs. PNS         Shortest Game, Time (9 innings)       3:19, 9/7/19 vs. PNS         Largest Margin, Victory.       8, 9/8/18 vs. PNS         Largest Margin, Defeat       5, 3X, last, 9/7/19 vs. PNS         Largest Comeback       2, 9/5/18 vs. PNS, 9/17/15 vs. CH/Most Players Used, Game	Most Runners Left on Base, Game	14, 9/5/18 vs. PNS
Most Runs Allowed, Inning       5, 5X, last, 9/15/19 @ JXN (1st Most Hits, Allowed, Game       15, 9/14/18 vs. JXN         Fewest Hits Allowed, Game       2, 9/5/19 vs. PNS; 9/11/18 @ JXN; 9/8/18 vs. PNS         Most Home Runs Allowed, Game       3, 9/7/19 vs. PNS         Most Home Runs, Inning       2, 2X, 9/4/19 vs. PNS (9th), 9/14/18 vs. JXN (3rd         Most Strikeouts, Game       14, 9/8/18 vs. PNS         Most Walks Issued, Game       9, 9/7/18 @ PNS         Team Miscellaneous         Longest Game, Innings       12, 9/5/18 vs. PNS         Longest Game, Time (9 innings)       3:19, 9/7/19 vs. PNS         Shortest Game, Time (9 innings)       2:14 (9/11/15 vs. PNS         Largest Margin, Victory.       8, 9/8/18 vs. PNS         Largest Margin, Defeat       5, 3X, last, 9/7/19 vs. PNS         Largest Comeback       2, 9/5/18 vs. PNS         Most Players Used, Game       17, 2X, 9/5/18 vs. PNS; 9/17/15 vs. CH/		
Most Hits, Allowed, Game       15, 9/14/18 vs. JXN         Fewest Hits Allowed, Game       2, 9/5/19 vs. PNS; 9/11/18 @ JXN; 9/8/18 vs. PNS         Most Home Runs Allowed, Game       3, 9/7/19 vs. PNS (9th), 9/14/18 vs. JXN (3rd         Most Home Runs, Inning       2, 2X, 9/4/19 vs. PNS (9th), 9/14/18 vs. JXN (3rd         Most Strikeouts, Game       14, 9/8/18 vs. PNS         Most Walks Issued, Game       9, 9/7/18 @ PNS         Team Miscellaneous         Longest Game, Innings       12, 9/5/18 vs. PNS         Longest Game, Time (9 innings)       3:19, 9/7/19 vs. PNS         Shortest Game, Time (9 innings)       2:14 (9/11/15 vs. PNS         Largest Margin, Victory.       8, 9/8/18 vs. PNS         Largest Margin, Defeat       5, 3X, last, 9/7/19 vs. PNS         Largest Comeback       2, 9/5/18 vs. PNS; 9/17/15 vs. CH/Most Players Used, Game		
Fewest Hits Allowed, Game.       2, 9/5/19 vs. PNS; 9/11/18 @ JXN; 9/8/18 vs. PNS         Most Home Runs Allowed, Game.       3, 9/7/19 vs. PNS         Most Home Runs, Inning.       2, 2X, 9/4/19 vs. PNS (9th), 9/14/18 vs. JXN (3rd         Most Strikeouts, Game.       14, 9/8/18 vs. PNS         Most Walks Issued, Game.       9, 9/7/18 @ PNS         Team Miscellaneous         Longest Game, Innings       12, 9/5/18 vs. PNS         Longest Game, Time (9 innings)       3:19, 9/7/19 vs. PNS         Shortest Game, Time (9 innings)       2:14 (9/11/15 vs. PNS         Longest Game, Time (Extra Innings)       3:51 (9/4/19 vs. PNS         Largest Margin, Victory.       8, 9/8/18 vs. PNS         Largest Margin, Defeat       5, 3X, last, 9/7/19 vs. PNS         Largest Comeback       2, 9/5/18 vs. PNS; 9/17/15 vs. CH/         Most Players Used, Game.       17, 2X, 9/5/18 vs. PNS; 9/17/15 vs. CH/		
Most Home Runs Allowed, Game       3, 9/7/19 vs. PNS         Most Home Runs, Inning       2, 2X, 9/4/19 vs. PNS (9th), 9/14/18 vs. JXN (3rd         Most Strikeouts, Game       14, 9/8/18 vs. PNS         Most Walks Issued, Game       9, 9/7/18 @ PNS         Team Miscellaneous         Longest Game, Innings       12, 9/5/18 vs. PNS         Longest Game, Time (9 innings)       3:19, 9/7/19 vs. PNS         Shortest Game, Time (9 innings)       2:14 (9/11/15 vs. PNS         Longest Game, Time (Extra Innings)       3:51 (9/4/19 vs. PNS         Largest Margin, Victory.       8, 9/8/18 vs. PNS         Largest Margin, Defeat       5, 3X, last, 9/7/19 vs. PNS         Largest Comeback       2, 9/5/18 vs. PNS         Most Players Used, Game       17, 2X, 9/5/18 vs. PNS; 9/17/15 vs. CH/		
Most Home Runs, Inning       2, 2X, 9/4/19 vs. PNS (9th), 9/14/18 vs. JXN (3rd         Most Strikeouts, Game       14, 9/8/18 vs. PNS         Most Walks Issued, Game       9, 9/7/18 @ PNS         Team Miscellaneous         Longest Game, Innings       12, 9/5/18 vs. PNS         Longest Game, Time (9 innings)       3:19, 9/7/19 vs. PNS         Shortest Game, Time (9 innings)       2:14 (9/11/15 vs. PNS         Longest Game, Time (Extra Innings)       3:51 (9/4/19 vs. PNS         Largest Margin, Victory.       8, 9/8/18 vs. PNS         Largest Margin, Defeat       5, 3X, last, 9/7/19 vs. PNS         Largest Comeback       2, 9/5/18 vs. PNS         Most Players Used, Game       17, 2X, 9/5/18 vs. PNS; 9/17/15 vs. CH/	Fewest Hits Allowed, Game	2, 9/5/19 vs. PNS; 9/11/18 @ JXN; 9/8/18 vs. PNS
Most Strikeouts, Game       14, 9/8/18 vs. PNS         Most Walks Issued, Game       9, 9/7/18 @ PNS         Team Miscellaneous         Longest Game, Innings       12, 9/5/18 vs. PNS         Longest Game, Time (9 innings)       3:19, 9/7/19 vs. PNS         Shortest Game, Time (9 innings)       2:14 (9/11/15 vs. PNS         Longest Game, Time (Extra Innings)       3:51 (9/4/19 vs. PNS         Largest Margin, Victory.       8, 9/8/18 vs. PNS         Largest Margin, Defeat       5, 3X, last, 9/7/19 vs. PNS         Largest Comeback       2, 9/5/18 vs. PNS         Most Players Used, Game       17, 2X, 9/5/18 vs. PNS; 9/17/15 vs. CH/	Most Home Runs Allowed, Game	
Most Strikeouts, Game       14, 9/8/18 vs. PNS         Most Walks Issued, Game       9, 9/7/18 @ PNS         Team Miscellaneous         Longest Game, Innings       12, 9/5/18 vs. PNS         Longest Game, Time (9 innings)       3:19, 9/7/19 vs. PNS         Shortest Game, Time (9 innings)       2:14 (9/11/15 vs. PNS         Longest Game, Time (Extra Innings)       3:51 (9/4/19 vs. PNS         Largest Margin, Victory.       8, 9/8/18 vs. PNS         Largest Margin, Defeat       5, 3X, last, 9/7/19 vs. PNS         Largest Comeback       2, 9/5/18 vs. PNS         Most Players Used, Game       17, 2X, 9/5/18 vs. PNS; 9/17/15 vs. CH/	Most Home Runs, Inning	
Most Walks Issued, Game         9, 9/7/18 @ PNS           Longest Game, Innings         12, 9/5/18 vs. PNS           Longest Game, Time (9 innings)         3:19, 9/7/19 vs. PNS           Shortest Game, Time (9 innings)         2:14 (9/11/15 vs. PNS           Longest Game, Time (Extra Innings)         3:51 (9/4/19 vs. PNS           Largest Margin, Victory.         8, 9/8/18 vs. PNS           Largest Margin, Defeat         5, 3X, last, 9/7/19 vs. PNS           Largest Comeback         2, 9/5/18 vs. PNS           Most Players Used, Game         17, 2X, 9/5/18 vs. PNS; 9/17/15 vs. CH/		
Longest Game, Innings       12, 9/5/18 vs. PNS         Longest Game, Time (9 innings)       3:19, 9/7/19 vs. PNS         Shortest Game, Time (9 innings)       2:14 (9/11/15 vs. PNS         Longest Game, Time (Extra Innings)       3:51 (9/4/19 vs. PNS         Largest Margin, Victory.       8, 9/8/18 vs. PNS         Largest Margin, Defeat       5, 3X, last, 9/7/19 vs. PNS         Largest Comeback       2, 9/5/18 vs. PNS         Most Players Used, Game       17, 2X, 9/5/18 vs. PNS; 9/17/15 vs. CH/		
Longest Game, Innings       12, 9/5/18 vs. PNS         Longest Game, Time (9 innings)       3:19, 9/7/19 vs. PNS         Shortest Game, Time (9 innings)       2:14 (9/11/15 vs. PNS         Longest Game, Time (Extra Innings)       3:51 (9/4/19 vs. PNS         Largest Margin, Victory.       8, 9/8/18 vs. PNS         Largest Margin, Defeat       5, 3X, last, 9/7/19 vs. PNS         Largest Comeback       2, 9/5/18 vs. PNS         Most Players Used, Game       17, 2X, 9/5/18 vs. PNS; 9/17/15 vs. CH/	Team	Miscallangous
Longest Game, Time (9 innings)       3:19, 9/7/19 vs. PNS         Shortest Game, Time (9 innings)       2:14 (9/11/15 vs. PNS         Longest Game, Time (Extra Innings)       3:51 (9/4/19 vs. PNS         Largest Margin, Victory.       8, 9/8/18 vs. PNS         Largest Margin, Defeat.       5, 3X, last, 9/7/19 vs. PNS         Largest Comeback       2, 9/5/18 vs. PNS         Most Players Used, Game.       17, 2X, 9/5/18 vs. PNS; 9/17/15 vs. CH/		
Shortest Game, Time (9 innings)       2:14 (9/11/15 vs. PNS         Longest Game, Time (Extra Innings)       3:51 (9/4/19 vs. PNS         Largest Margin, Victory.       8, 9/8/18 vs. PNS         Largest Margin, Defeat.       5, 3X, last, 9/7/19 vs. PNS         Largest Comeback       2, 9/5/18 vs. PNS         Most Players Used, Game.       17, 2X, 9/5/18 vs. PNS; 9/17/15 vs. CH/		
Longest Game, Time (Extra Innings)       3:51 (9/4/19 vs. PNS         Largest Margin, Victory.       8, 9/8/18 vs. PNS         Largest Margin, Defeat       5, 3X, last, 9/7/19 vs. PNS         Largest Comeback       2, 9/5/18 vs. PNS         Most Players Used, Game       17, 2X, 9/5/18 vs. PNS; 9/17/15 vs. CH/		
Largest Margin, Victory.       8, 9/8/18 vs. PNS         Largest Margin, Defeat.       5, 3X, last, 9/7/19 vs. PNS         Largest Comeback       2, 9/5/18 vs. PNS         Most Players Used, Game       17, 2X, 9/5/18 vs. PNS; 9/17/15 vs. CH/		
Largest Margin, Defeat       5, 3X, last, 9/7/19 vs. PNS         Largest Comeback       2, 9/5/18 vs. PNS         Most Players Used, Game       17, 2X, 9/5/18 vs. PNS; 9/17/15 vs. CH/		
Largest Comeback       2, 9/5/18 vs. PNS         Most Players Used, Game       17, 2X, 9/5/18 vs. PNS; 9/17/15 vs. CH/		
Most Players Used, Game		
Most Errors, Game		
	Most Errors, Game	

# ALL-TIME POSTSEASON HISTORY

# INDIVIDUAL POSTSEASON BATTING LEADERS

Rur	ıs			Hits		Doubles		
Player	No.	Year	Player	No.	Year	Player	No.	Year
Troy Stokes Jr.	10	2018	Yadiel Rivera	14	2015	C.J. Hinojosa	4	2019
Luis Aviles Jr.	9	2019	Luis Aviles Jr.	13	2019	Luis Aviles/Cooper Hummel	3	2019
Cooper Hummel	9	2019	Orlando Arcia	12	2015	Keston Hiura/Troy Stokes	3	2018
Yadiel Rivera	7	2015	Jake Gatewood	12	2019	Orlando Arcia/Brett Phillips	3	2015
4 Tied	6		Hiura/Stokes	11	2018	Nick Shaw/Tyrone Taylor	3	2015

Triples		Home	Home Runs			Runs Batted In		
Player	No.	Year	Player	No.	Year	Player	No.	Year
Orlando Arcia	1	2015	Jake Gatewood	4	2019	Orlando Arcia	10	2015
Yadiel Rivera	1	2015	Orlando Arcia	3	2015	Keston Hiura	10	2018
			C.J. Hinojosa	2	2019	Jake Gatewood	9	2019
			Dillon Thomas	2	2019	C.J. Hinojosa	9	2019
			Brett Phillips	2	2015	4 Tied	5	

1	Nalks		Strikeouts			Stolen Bases			
Player	No.	Year	Player	No.	Year	Player	No.	Year	
Michael Reed	8	2015	Luis Aviles Jr.	14	2019	Troy Stokes Jr.	2	2018	
Cooper Hummel	7	2019	Trent Grisham	14	2018	Luis Aviles Jr.	2	2019	
Tyrone Taylor	6	2015	Cooper Hummel	12	2019	Trent Grisham/Corey Ray	1	2018	
Max McDowell	6	2015	Corey Ray	11	2018	Caldwell/Hummel/McDowell	1	2019	
3 Tied	5		3 Tied	10		Michael Reed	1	2015	

# SINGLE POSTSEASON PITCHING LEADERS

Wins				
Player	No.	Year		
Jorge Lopez	2	2015		
Tyler Wagner	2	2015		
10 Tied	1			

Strikeouts						
Player	No.	Year				
Adrian Houser	15	2015				
Jorge Lopez	15	2015				
Dylan File	15	2019				
Tyler Wagner	14	2015				
Josh Hader	13	2015				

ERA (min 7.0 IP)				
Player	No.	Year		
Tyler Wagner	0.00	2015		
Dylan File	0.63	2019		
Tyler Spurlin	1.29	2019		
Jorge Lopez	2.16	2015		
Cameron Roegner	2.89	2019		

Game	s	
Player	No.	Year
C. Andrews/A. Bender	5	2019
D. Brown/J. Topa	5	2019
Griep/Olczak/Spurlin	4	2019
D. Magnifico/J. Barnes	s 4	2015
Ames/Kuntz/Ponce	4	2018

Losses						
Player	No.	Year				
Thomas Jankins	2	2018				
Bowden Francis	2	2018				
8 Tied	1					

Innings Pitched		
Player	No.	Year
Jorge Lopez	16.2	2015
Dylan File	14.1	2019
Adrian Houser	13.2	2015
Tyler Wagner	12.2	2015
Alec Bettinger	11.2	2019

Runs	;	
Player	No.	Year
Alec Bettinger	8	2019
T. Jankins/Z. Brown	7	2018
N. Griep/D. Rasmussen	7	2019
Miguel Sanchez	6	2018
4 Tied	5	

Saves		
Player	No.	Year
Nate Griep	2	2019
Yhonathan Barrios	2	2015
Nate Griep	1	2018
Clayton Andrews	1	2019
•		

Walks	5	
Player	No.	Year
Jorge Lopez	6	2015
Conor Harber	6	2018
Trey Supak	6	2018
Tyler Wagner	5	2015
Bettinger/Brown/Roegner	5	2019

### CAREER POSTSEASON BATTING LEADERS

Games		At-Bats	
Player	No.	Player	No.
Weston Wilson	19	Weston Wilson	60
Luis Aviles	15	Luis Aviles Jr.	54
Max McDowell	13	Jake Gatewood	41
5 Tied	10	Joantgel Segovia	37
		Max McDowell	37

Doubles		Triples	
Player	No.	Player	N
C.J. Hinojosa	4	Orlando Arcia	
Wilson/Aviles/Hummel	3	Yadiel Rivera	
Hiura/Stokes	3		
Arcia/Phillips	3		
Shaw/Taylor	3		

Brett Phillips McDowell/Hinojosa	2
Hits	
Player	No.
Weston Wilson	18
Luis Aviles Jr.	14
Yadiel Rivera	14
Jake Gatewood	12

Home Runs

No.

4

3

3

12

Player

Jake Gatewood

Orlando Arcia

Dillon Thomas

Orlando Arcia

Stolen Bases	
Player	No.
Troy Stokes Jr.	2
Luis Aviles Jr.	2
Grisham/Ray	1
Caldwell/Hummel/McDov	vell 1
Michael Reed	1

Runs	
Player	No.
Troy Stokes Jr.	10
Luis Aviles Jr.	9
Cooper Hummel	9
Max McDowell	8
Yadiel Rivera	7

RBI	
Player	No.
Orlando Arcia	10
Keston Hiura	10
Jake Gatewood	9
C.J. Hinojosa	9
Weston Wilson	7

### CAREER POSTSEASON PITCHING LEADERS

Wins	
Player	No.
Jorge Lopez	2
Tyler Wagner	2
10 Tied	1

Losses	
Player	No.
Thomas Jankins	2
Bowden Francis	2
Nate Griep	2
6 Tied	1

innings Pitched				
Player	No.			
Jorge Lopez	16.2			
Dylan File	14.1			
Adrian Houser	13.2			
Tyler Wagner	12.2			
Alec Bettinger	11.2			

Walks	
Player !	No.
Jorge Lopez	6
Conor Harber	6
Trey Supak	6
Tyler Wagner	5
Bettinger/Brown/Roegner	5

Games Started			
Player I	No.		
Jorge Lopez	3		
Houser/Wagner	2		
Brown/Supak/Jankins	2		
Bettinger/Francis/File	2		
Rasmussen/Roegner	2		

Saves	
Player	No.
Nate Griep	3
Yhonathan Barrios	2
Clayton Andrews	1

Strikeouts	
Player	No.
Adrian Houser	15
Jorge Lopez	15
Dylan File	15
Tyler Wagner	14
Josh Hader	13

No.
7
7
5
5
4

Complete Games		
Player	No.	
Adrian Houser	1	

Shutouts	
Player	No.
Adrian Houser	1

**Shuckers History** 

Date	Result	Opponent	Shuckers Decision(s)	Notes
3/12/2020 4/2/2016	L, 7-4	ve MILIA/AI	KEE BREWERS	With the outbreak of the coronavirus, the start of the MiLB season is delayer
4/2/2019	L, 7-4 W, 15-1	vs. Williams		The Biloxi Shuckers host the Milwaukee Brewers for an exhibition contest. Biloxi plays William Carey in an exhibition game Biloxi scores six in the first
4/3/2018	W, 9-4	vs. William (	Carey	inning, including a home run by Luis Aviles Jr. Biloxi plays William Carey in an exhibition game Jake Gatewood homers
4/3/2019				twice.  Manager Mike Guerrero undergoes surgery, forcing him to miss the first
				month of the season. Chuckie Caufield takes over as acting manager.
4/4/2019				Opening Day is rained out, forcing a doubleheader.
4/5/2018	L, 3-2	@ MTG	Torres-Costa (0-1)	Luis Ortiz allows a leadoff homer as the Shuckers drop their first Opening
4/5/0040	144 5 0 (7)	DID.	D : 1455	Day game in franchise history.
4/5/2019	W, 5-3 (7)	vs. BIR	Devin Williams (1-0) Nate Griep (1)	Dillon Thomas hits a three-run homer on his first swing of the season. Devin Williams walks six in his first Double-A appearance but gets the win in 3.1 IF
	W, 5-0 (7)	vs. BIR	Trey Supak (1-0)	Dillon Thomas has three RBI, giving him six for the DH Trey Supak throws six scoreless.
4/6/2017	W, 6-2	@ MTG	Aaron Wilkerson (1-0) Matt Ramsey (1)	Shuckers open their third season with a win over Montgomery Biscuits.
4/6/2018	W, 7-3	@ MTG	Nick Ramirez (1-0)	Troy Stokes Jr. has four RBI as the Shuckers score three in the 7th & two in
		Ü	Nate Griep (1)	the 8th.
4/6/2019	L, 4-0	vs. BIR	Webb (0-1)	The contest is suspended due to heavy fog after two innings.
4/7/2016	W, 4-0	vs. CHA	Drew Gagnon (1-0)	The Shuckers plate three runs in the first inning Kyle Wren scores two runs.
4/7/2017	W, 5-3	@ MTG	Jorge Lopez (1-0)	Jorge Lopez tosses six shutout innings in win over Montgomery.
			Matt Ramsey (2)	
4/7/2018	W, 5-2	@ MTG	Kodi Medeiros (1-0) Nate Griep (2)	Kodi Medeiros throws five scoreless Corey Ray hits his first AA home run.
4/7/2019	W, 3-1 (7)	vs. BIR	Thomas Jankins (1-0)	Thomas Jankins throws his first complete game, allowing one unearned run,
4/8/2016	W, 6-2	vs. CHA	Javier Salas (1-0)	retiring the final 17 batters in a row.  Javier Salas sets a career high with eight strkeouts and takes a no-hitter into
4/0/2010	VV, U-Z	VS. OTTA	Javier Jaias (1-0)	the sixth.
4/8/2017	W, 2-1	@ MTG	Nick Ramirez (1-0)	Dustin DeMuth doubles home the game-winning run in the ninth inning to
., 0, 20	,	@ o	Preston Gainey (1)	clinch a season-opening series win.
4/8/2018	W, 8-0	@ MTG	Thomas Jankins (1-0)	Thomas Jankins throw seven scoreless in his Double-A debut Lucas Erce
		0	,	and Dylan Moore each collect three hits.
4/8/2019	L, 5-3	vs. BIR	Nate Griep (0-1)	Nate Griep takes the loss, allowing two runs, one earned, in the ninth.
4/9/2015	W, 4-0	at PNS	Brooks Hall (1-0)	The Shuckers win their first game in team historyOrlando Arcia
				goes 3-for-4 with 3 RBI.
4/9/2016	L, 9-5	vs. CHA	Adrian Houser (0-1)	Kyle Wren reaches base three times and scores twice.
4/9/2017	L, 6-1	@ MTG	Luis Ortiz (0-1)	Shuckers suffer their first loss of the season going 0-for-9 with RISP.
4/9/2018	W, 5-3	@ MTG	Nick Ramirez (2-0) Torres-Costa (1)	Biloxi scores all five runs in the third inning Lucas Erceg drives in three.
4/10/2015	W, 7-1	at PNS	Tyler Wagner (1-0)	Tyler Wagner tosses the first complete game in Shuckers history, going six innings in a rain-shortened contest. The lone run allowed is unearned.
4/10/2016	W, 8-5	vs. CHA	Stephen Peterson (1-0)	Shuckers bounce into six double playscollect a team-high seven doubles
	,		Jaye Chapman (1)	score five runs in the eighth to erase a 5-3 deficit.
4/10/2017	L, 13-6	@ MTG	Angel Ventura (0-1)	Biloxi commits nine errors, the most in franchise history.
4/10/2019	W, 4-3	@ MTG	Devin Williams (1-0)	Biloxi strikes out 18 times, a new franchise record, including 11 by LHP
			Nate Griep (2)	Brendan McKay In the ninth, the go-ahead run scores on a 'Catchers balk'
4/11/2015	W, 7-2	at PNS	Brent Suter (1-0)	The Shuckers earn their first series victory in the win. Nick Ramirez
				becomes the first Biloxi player to record a pinch-hit home run when the
4/44/0040	W 0.4	0114	Deniel Tilleren (4.0)	lefty goes yard in the seventh inning batting for Brent Suter.
4/11/2016	W, 3-1	vs. CHA	Daniel Tillman (1-0)	Garrett Cooper's two-run triple in the eighth breaks a 1-1 tie.
4/11/2018	W, 2-0	vs. MIS	Jaye Chapman (2) Luis Ortiz (1-0)	Luis Ortiz hurls six scoreless, and Nate Griep collects his third save.
4/11/2019	L. 6-0	@ MTG	Nate Griep (3) Trey Supak (0-1)	Biscuits RHP Arturo Reyes pitches 6.0 perfect innings against the Shuckers
	_, 0 0	w		and is pulled after 62 pitches.
4/12/2015	L, 4-0	at PNS	Jorge Lopez (0-1)	Biloxi suffers its first ever loss in a six-inning, rain-shortened contest,
A14010046	W 24 (42)	un MOD	Ctophon Dotarray (2.0)	despite out-hitting the Blue Wahoos, 4-2.
4/12/2016	W, 2-1 (13) L, 3-0	vs. MOB vs PNS	Stephen Peterson (2-0) Aaron Wilkerson (1-1)	Jacob Nottingham leads off the 13th with a home run for the walk-off win.  The Shuckers are held to just one hit.
4/12/2017 4/12/2018	L, 3-0 W, 6-5	vs. MIS	Nick Ramirez (3-0)	Corey Ray drives in five, including a bases-clearing double in the 8th to brin
77 1212010	¥¥, U⁻J	vo. IVIIO	Nate Griep (4)	Biloxi back from a 5-3 deficit.
	L, 7-1	@ MTG	Braden Webb (0-2)	Braden Webb allows four runs in the fourth inning.
4/12/2019	PPD	at PNS		Biloxi has its first rainout to postpone the series finale against Pensacola.
4/12/2019 4/13/2015				, ,
4/13/2015	L, 9-3	vs. MOB	Javier Salas (1-1)	
4/12/2019 4/13/2015 4/13/2016 4/13/2017		vs. MOB vs. PNS	Javier Salas (1-1) Jorge Lopez (1-1)	Nick Ramirez hits a pinch-hit home run in the 6th inning.
4/13/2015 4/13/2016	L, 9-3			Nick Ramirez hits a pinch-hit home run in the 6th inning.  Biloxi scores four in the eighth to rally for a second straight night Nate

				THIS DATE IN SHUCKERS HISTORY
Date	Result	Opponent	Shuckers Decision(s)	Notes
4/13/2019	W, 5-3	@ MTG	Aaron Kurcz (1-0)	Cooper Hummel hits a go-ahead two-run home run in the top of the eighth
4/14/2015			Nate Griep (3)	inning to break a 3-3 tie.  The Biloxi Shuckers come home to see MGM Park and Biloxi for the first
				time. The team caps off the night with a Meet & Greet event at the Beau
4/14/2017	W, 6-2	vs. PNS	Jon Perrin (1-0)	Rivage, where players meet with fans and sign autographs.  Jon Perrin allows two unearned runs over four relief innings for his first
414.4100.46		0 NT0	Desir Marille (0.4)	career win in the Southern League.
4/14/2019	L, 5-3	@ MTG	Devin Williams (0-1)	After winning on an eighth inning homer the day before, the Shuckers fall thanks to a two-run homer by Tristan Gray in the bottom of the eighth.
4/15/2017	L, 2-1	vs. PNS	Tayler Scott (0-1)	The Shuckers are held to one hit for second time in the series.
4/15/2018	W, 7-4 (7)	vs. MIS	Thomas Jankins (2-0)	Biloxi score five runs in the first and win their eighth consecutive game, the
=:				most wins consecutively in franchsie history at the time.
4/15/2019	L, 4-3	vs. PNS	Marcos Diplan (0-1)	C.J. Hinojosa hits his first Shuckers home run, going 3-for-4 with two doubles.
4/16/2015	L, 3-0 (7) L, 4-3	vs. MIS at MOB	Brad Kuntz (0-1) Jaye Chapman (0-1)	Biloxi is shutout for the first time in 2018 in game two of a doubleheader The Shuckers suffer a sweep in their first doubleheader, falling back to
+/10/2013	L, 4-3 L, 2-0	at MOB	Jacob Barnes (0-1)	.500 with a 3-3 record.
4/16/2016	W, 2-0 (7)	at MOB	Daniel Tillman (2-0)	Sweep first doubleheader of the year Brett Phillips reaches base five times
	W, 4-2 (7)	at MOB	Wei-Chung Wang (1-0)	on the day with four hits and a walk Tyrone Taylor also collects four hits in
			Jaye Chapman (3)	both games.
4/16/2017	L, 2-0	vs. PNS	Taylor Jungmann (0-1)	The Shuckers are shut out for the second time during the series.
4/16/2018	W, 5-1	at MOB	Cody Ponce (1-0)	Jake Hager, Corey Ray and Troy Stokes Jr. all record three hits as part of an
A/16/0040	W 2 0 (40)	IN DAIC	Note Crien (4.4)	eight extra-base hit night for the Shuckers.
4/16/2019	W, 3-2 (10)	vs. PNS	Nate Griep (1-1)	Trey Supak and Brusdar Graterol each start the game with three perfect innings. Supak allows one hit over six frames, while Graterol allows just one
				hit over seven innings. The game goes to extras scoreless, and Luis Aviles Jr.
				delivers the first walk-off win of the season with a sacrifice fly.
4/17/2015	W, 4-2	at MOB	Tyler Wagner (2-0)	Michael Reed homers and doubles in the win Wirfin Obispo earns the
			Wirfin Obispo (1)	team's first save.
4/17/2016	L, 5-0	vs. PNS	Jorge Ortega (0-1)	
4/17/2017	W, 5-0 (5)	at CHA	Aaron Wilkerson (2-1)	The game is ruled final after five and a half innings due to rain.
4/17/2019	L, 5-2	vs. PNS	Braden Webb (0-3)	Braden Webb lasts 0.2 inning in his start, allowing one run against six batters.
4/18/2017 4/18/2018	L, 3-1	at CHA	Forrest Snow (0-1)	Game suspended due to rain and completed on following day
4/10/2010	L, 4-3 (10)	at MOB	Luis Ortiz (1-1)	Wade Miley starts for Biloxi on a Minor League contract Luis Ortiz strikes out a career high 10 batters in 6.1 innings of relief.
4/18/2015	W, 6-2	at MOB	Mike Strong (1-0)	Game is suspended due to rain and completed the next day.
4/18/2016	,	vs. PNS	Tristan Archer (1-0)	and the state of t
			Jaye Chapman (4)	
4/18/2018	L, 6-5	at. MOB	Josh Uhen (0-1)	Zack Brown allows five runs in 5.0 inning Nick Franklin goes 3-for-5, RBI.
4/18/2019				Game is postponed due to rain.
4/19/2015	L, 4-0	at MOB	Jorge Lopez (0-2)	The Shuckers finish their first nine games of the season with 5-4 record before heading to Jacksonville for their first scheduled home game.
4/19/2016	W, 4-3	vs. PNS	Jed Bradley (1-0)	25.5.5 Sauring to duction from the first solitoution from game.
	-		Jaye Chapman (5)	
4/19/2017	W, 7-4	at CHA	Tayler Scott (1-1)	Game shortened to seven innings following the completion of 4/18 game.
			Matt Ramsey (3)	
4/19/2018	L, 2-1 (10)	at MOB	Brad Kuntz (0-2)	The Shuckers are held to just four hits and fall in extra-innings for the second time in three days
4/19/2019	L, 9-1 (7)	vs. PNS	Alec Bettinger (0-1)	time in three days.
n 15/2013	W, 4-3 (7)	vs. PNS	Angel Perdomo (1-0)	Michael O'Neill reaches base safely in all three plate appearances, including
	(-)		Nate Griep (4)	driving in the game-winning RBI in the fourth with a single.
4/20/2015	PPD	vs. JAX	-	Biloxi's first scheduled home game is rained out at the Baseball Grounds
4/20/2016	W. 5-2	vs .PNS	Stephen Peterson (3-0)	of Jacksonville.  Played in front of the largest crowd in the history of MGM Park, with 6,098 in
+12012010	vv, J-Z	6717. 6V	Jaye Chapman (6)	attendance for the early morning Education Day contest.
4/20/2017	L, 3-0	at CHA	Luis Ortiz (0-2)	attorisation for the early morning Education Day contest.
4/20/2018	W, 15-5	at MOB	Thomas Jankins (3-0)	Biloxi scores 15 runs, the most in a single game in franchise history,
			, ,	plating five in the 5th and five in the 9th Jake Hager hits an inside-the-park
				homer and Thomas Jankins wins his third consecutive start.
4/20/2019	W, 12-7	vs. JAX	Nattino Diplan (1-0)	Biloxi explodes for eight runs in the bottom of the sixth. Dillon Thomas and
				Weston Wilson go back-to-back in the sixth. Wilson also goes back-to-back
				with Patrick Leonard in the ninth, part of a 4-for-5 night for Wilson, coming a
4/04/0045	W C 0 (7)	1437	Decele Hell (0.0)	triple shy of the cycle.
4/21/2015	W, 6-0 (7)	vs. JAX	Brooks Hall (2-0)	The Shuckers win their first ever "home" game behind six shutout innings from
	L, 5-2 (7)	vs. JAX	Jacob Barnes (0-2)	Brooks Hall, who also becomes the first pitcher in team history to hit a homer with a solo blast in the second inning.
4/21/2016	W, 1-0	vs. PNS	Wei-Chung Wang (2-0)	In his first game as a Shucker, Stephen Kohlscheen faces four batters in the
2 20 10	.,, . •	. 3. 1 110	Stephen Kohlscheen (1)	ninth to earn his first save of the season.
2 2220	ı oxi Shuci		. , , ,	
7077 BI	LOXI 2HIICI	CERS		157

<b>Date</b> 4/21/2017	Result L, 6-3	Opponent at CHA	Shuckers Decision(s) Taylor Jungmann (0-2)	Notes  Michael Reed hits third home run of the season, Shuckers go 0-for-12 w/ RISP
4/21/2018	L, 5-3	vs. MTG	Cody Ponce (1-1)	Dylan Moore's bases-clearing triple is one of just two hits for the Shuckers.
4/21/2019	W, 5-0	vs. JAX	Trey Supak (2-1)	Trey Supak tosses seven scoreless innings, allowing just four hits.
4/22/2015	W, 4-1	vs. JAX		Yadiel Rivera triples in the sixth inning to become the first Biloxi player to
4/22/2013	VV, 4-1	VS. JAA	Tyler Wagner (3-0) Jaye Chapman (1)	record a 10-game hitting streak.
4/22/2016	L, 5-0	at MIS	Adrian Houser (1-0)	10001d d 10 game many of care.
4/22/2017	L, 8-2	vs. JXN	Aaron Wilkerson (2-2)	Shuckers leave a season-high 14 runners stranded on base.
4/22/2018	L, 13-3	vs. MTG	Wade Miley (0-1)	Wade Miley allows three homers in 3.0 innings of work and the Biscuits score six in the ninth.
4/22/2019	W, 7-1	vs. JAX	Braden Webb (1-3)	Despite allowing a run in the fifth, Biloxi takes a combined no-hitter to one out in the ninth. It's broken up by a Bryson Brigman single.
4/23/2015	W, 5-1	vs. JAX	Hobbs Johnson (1-0)	Yadiel Rivera collects a single in the third inning to stretch his hitting streak to 11 games.
4/23/2016	W, 2-1	at MIS	Jed Bradley (2-0) Jaye Chapman (7)	Shuckers score two runs in the the ninth on an RBI triple by Javier Betancourt. An erran throw by Ozzie Albies allows Betancourt to score the go-ahead run.
4/23/2017	W, 3-2 (10)	vs. JXN	Matt Ramsey (1-0)	Dustin Houle drives in George Iskenderian with walk-off single in 10th inning
4/23/2018	W, 5-4	vs. MTG	Nick Ramirez (4-0) Nate Griep (6)	Jake Gatewood hits a go-ahead two-run homer in the seventh and wins the game for the Shuckers with an RBI single in the 8th.
4/23/2019	W, 6-4	vs. JAX	Angel Perdomo (2-0) Aaron Kurcz (1)	A two-run bottom of the fourth ties the game before a Luis Aviles Jr. sac fly puts the Shuckers ahead for good in the sixth.
4/24/2015	W, 1-0	vs. JAX	Jorge Lopez (1-2)	Jorge Lopez starts a stretch of seven consecutive winning decisions with five
			Wirfin Obispo (2)	shutout innings and two hits allowed.
4/24/2016	W, 4-2	at MIS	Tristan Archer (2-0)	Jaye Chapman allows a two-out single in the ninth, snapping a string of
			Jaye Chapman (8)	24 consecutive batters retired to start the season for the closer.
4/24/2017	L, 11-0	vs. JXN	Taylor Williams (0-1)	Shuckers allow a season-high 16 hits in loss to Jackson.
4/24/2018	W, 9-5	vs. MTG	Kodi Medeiros (2-0)	Biloxi scores seven in the fourth, sending 11 men to the plate.
4/24/2019	L, 11-6	vs. JAX	Alec Bettinger (0-2)	Weston Wilson homers for a third straight day, his fifth in four days, as part a three-run first. Jacksonville explodes for six in the fourth and fourth in the sixth to avoid a sweep.
4/25/2015	W, 4-3	at PNS	Jaye Chapman (1-1)	Orlando Arcia's first long ball of the season proves to be the difference as the
			Wirfin Obispo (3)	shortstop's solo blast in the fifth breaks a 3-3 tie Yadiel Rivera goes 0-for- at the plate, snapping his 11-game hitting streak.
4/25/2016	W, 5-0	at MIS	Javier Salas (2-1) Drew Gagnon (1)	
4/25/2017	L, 1-0	vs. JXN	Luis Ortiz (0-3)	Clint Coulter ends his five-game hitting streak.
4/25/2018	W, 5-2	vs. MTG	Thomas Jankins (4-0) Nate Griep (7)	Four pitchers combine to not walk a batter. Jake Gatewood and Dylan Moo both homer.
4/25/2019	L, 7-3	at CHA	Marcos Diplan (0-2)	Weston Wilson extends his hitting streak to seven games.
4/26/2015	W, 2-1 (7)	at PNS	Brooks Hall (3-0) Jim Henderson (1)	Big-league rehabber Jim Henderson earns the save with two strikeouts in the seventh inning of game one of the doubleheader, giving the Shuckers their
	L, 2-1 (7)	at PNS	Jacob Barnes (0-3)	first five-game winning streak.
4/26/2016	L, 9-3	at MIS	Wei-Chung Wang (2-1)	
4/26/2017	L, 6-5	vs. JXN	Angel Ventura (0-2)	Shuckers score four runs in bottom of the ninth but fall run short of comeba
4/26/2018	L, 7-3	at BIR	Angel Ventura (0-1)	The Shuckers score all three runs in the third before the Barons rattle off seven unanswered runs.
4/26/2019	L, 7-6	at CHA	Justin Topa (0-1)	Biloxi suffers their first walk off loss of the season as Tyler Stephenson dra a bases-loaded walk to win the game for Chattanooga.
4/27/2015	W, 8-2	at PNS	Tyler Wagner (4-0)	Tyler Wagner tops off a four-run fourth with his first career home run.
4/27/2017	W, 4-3	at PNS	Forrest Snow (1-1) Matt Ramsey (4)	Shuckers score three of their four runs with two-outs.
4/27/2018	W, 5-1	at BIR	Wade Miley (1-1)	In his deciding Minor League start, Wade Miley dazzles, throwing 6.0 inning and allowing just two hits while striking out 11 Wendell Rijo delivers two RB
4/27/2019	L, 6-4	at CHA	Freddy Peralta (0-1)	In a rehab assignment, Freddy Peralta allows three runs and K's seven in 4.2 innings Weston Wilson's hitting streak moves to nine games.
4/28/2015	W, 6-2	at PNS	Hobbs Johnson (2-0)	
4/28/2016	W, 6-5	vs. TNS	Adrian Houser (1-2) Jaye Chapman (9)	Chris McFarland's three-run home run in the fifth snaps a streak of 43 games without hitting a ball over the fence for the infielder.
4/28/2017	W, 1-0	at PNS	Jorge Lopez (2-1) Matt Ramsey (5)	Jorge Lopez ties a career high with ten strikeouts in second shutout win of season.
4/28/2018	L, 4-2	at BIR	Wilder Rodriguez (0-1)	The Shuckers don't record an RBI. For the Barons, Eloy Jimenez drives in a four runs, including a three-run homer in the third.
4/29/2019	L, 6-5	at CHA	Bowden Francis (0-1)	Biloxi loses their season-worst fifth game in a row. Weston Wilson's hitting streak and on-base streak end as he goes 0-4.

158

				THIS DATE IN SHUCKERS MISTORY
Date 4/29/2015	Result W, 6-2	Opponent at PNS	Shuckers Decision(s) Hobbs Johnson (2-0)	Notes Biloxi bangs out five runs in the second inning to pull away early on its way to
4/29/2016	L, 8-3	vs. TNS	Jed Bradley (2-1)	its 14th and final victory of the opening month.  Hobbs Johnson and Jed Bradley combine to allow a season-high eight runs in
4/29/2017	W, 5-3 (15)	at PNS	Bubba Derby (1-0)	the eighth inning. Shuckers walk a season-high ten times and play longest game of the season
4/29/2018	W, 5-4	at BIR	Zack Brown (1-0)	(15 innings).  Dylan Moore and Jake Hager double in back-to-back at bats, driving in three
4/29/2019	W, 14-5	at CHA	Nate Griep (7) Devin Williams (3-1)	runs in the seventh to give Blioxi the lead Zack Brown gets his first AA win. Trailing 4-1 going to the sixth, the Shuckers score ten unanswer runs to avoid a sweep Devin Williams gets his first hit, an RBI double off the batters eye Weston Wilson closes April by going 2-4, 2B, HR, 4 RBI.
4/30/2015	L, 3-1	vs. MOB	Brent Suter (1-1)	In their first game at Joe Davis Stadium, the Shuckers fall to close out their first month with a league-best 14-7 mark.
4/30/2016	W, 2-1	vs. TNS	Jaye Chapman (1-0)	Jacob Nottingham records his second walk-off hit of the season with a single to score Kyle Wren in the ninth.
4/30/2017	W. 4-3	at PNS	Josh Uhen (1-0)	·
4/30/2018	L, 11-7	at BIR	Kodi Medeiros (2-1)	The Shuckers send 11 men to the plate in the first, scoring seven runs, including a grand slam by Wendell Rijo Birmingham scores six in the fourth to go ahead, including a grand slam by Matt Rose, his second homer of the day.
5/1/2015	L, 4-2	vs. MOB	Wirfin Obispo (0-1)	
5/1/2017	L, 3-1	at PNS	Angel Ventura (L, 0-3)	
5/1/2019	W, 7-3	at PNS	Johan Belisario (1-0)	Biloxi scores three runs in the second and four runs in the third Johan Belisario gets his first win as a starter since 2012.
5/2/2015	L, 3-1	vs. MOB	Eriic Marzec (0-1)	•
5/2/2016	W, 3-2 (7)	vs. TNS	Stephen Peterson (4-0)	Biloxi's Wei-Chung Wang faces off against Tennessee's Jen-Ho Tseng in a
			Jaye Chapman (10)	battle between two pitchers from Taiwan. Tseng leaves the game in the third due
	L, 4-1 (7)	vs. TNS	Tristan Archer (1-2)	to injury, and Wang allows a run in 6.2 innings for Biloxi.
5/2/2018	W, 2-1	vs. JAX	Thomas Jankins (5-0)	On ML rehab, Stephen Vogt homers in his second at bat with Biloxi
	,		Nate Griep (9)	Thomas Jankins becomes the first Shuckers pitcher to win five straight starts.
5/2/2019	W, 1-0	at PNS	Devin Williams (4-1) Nate Griep (5)	Biloxi scores their lone run in the top of the eighth on a passed ball.
5/3/2015	W, 5-4	vs. MOB	Austin Ross (1-0)	Nick Ramirez belts two home runs to become the first Shucker with a multi-
0/0/2010	, .	10.11100	Damien Magnifico (1)	homer game.
5/3/2017		vs. MTG	Damier Magrilloo (1)	Postponed to 5/4 due to weather.
5/3/2018	W, 3-2	vs. JAX	Brad Kuntz (1-2)	Corey Knebel, with Biloxi on Major League rehab, tosses a scoreless inning. Corey Ray hits a walkoff two-run homer, the first walkoff of the year. After the season, Ray's homer wins the MiLBY for 'Home Run of the Year.'
5/3/2019	L, 10-8	at PNS	Braden Webb (1-4)	Braden Webb allows five runs in the first inning, including a grand slam. Tyler Spurlin makes his first Shuckers appearance since 9/3/2016.
5/4/2015	W, 4-3	vs. MOB	Jaye Chapman (2-1) Wirfin Obispo (5)	Yadiel Rivera, Kyle Wren, Orlando Arcia and Michael Reed combine to steal four bases, setting a team-high for the season.
5/4/2016	L, 8-3	at PNS	Adrian Houser (1-3)	Shuckers allow six runs in the fifth to lose a 3-2 lead.
5/4/2017	W, 8-4 (7)	vs. MTG	Taylor Jungmann (1-2)	Johnny Davis hits a grand slam in third inning off Greg Harris.
	W, 8-4 (8)	vs. MTG	Matt Ramsey (2-0)	Dustin DeMuth hits two-out walk-off single, scoring Betancourt (8th inning)
5/4/2018	W, 6-4	vs. JAX	Jon Olczak (2-0)	Wendell Rijo homers twice, sparking a Shuckers comeback from a 4-0
				deficit Lucas Erceg's two-run homer puts Biloxi in front in the seventh.
5/4/2019	L, 11-2	at PNS	Bowden Francis (0-2)	The Blue Wahoos fail to score in just two innings, the fourth and eighth.
5/4/2021	-	at BIR		Due to rain, Opening Day is postponed in Birmingham and rescheduled as doubleheader.
5/5/2016	L, 8-1	at PNS	Jorge Ortega (0-2)	
5/5/2017	L, 5-4	vs. MTG	Forrest Snow (1-2)	The Shuckers bullpen allows four unanswered runs over the final three innings in the loss.
5/5/2018	W, 1-0	vs. JAX	Wuilder Rodriguez (1-1) Quintin Torres-Costa (2)	Adrian Houser tosses 4.0 scoreless frames, doubles and scores the lone run of the game Quintin Torres-Costa's scoreless streak reaches 14.0 innings
5/5/2019	L, 9-2	at PNS	Alec Bettinger (0-3)	Alec Bettinger allows a three-run homer to Miguel Sano, with Pensacola on rehab, in the first.
5/5/2021	L, 6-1 (7) L, 2-1 (7)	at BIR at BIR	Leo Crawford (0-1) Peter Strzlecki (0-1)	After 598 days, the Shuckers play their first game of the 2021 season. In his first relief appearance, Matt Hardy strikes out the first seven consecutive batters he faces Xavier Fernandez hits a solo home in the 6th to win it for the Barons.
5/6/2015	W, 8-7	vs. MIS	Brooks Hall (4-0) Damien Magnifico (2)	Despite the game being played at Trustmark Park, the Shuckers continue their 10-game "homestand" with a series-opening win over the Braves.
5/6/2016	L, 4-3	at PNS	Josh Hader (0-1)	
5/6/2017	W, 4-3	vs. MTG	Luis Ortiz (1-3) Matt Ramsey (7)	Mauricio Dubon goes 0-for-4, ending his 18-game on-base streak.

Opponents

Date         Result           5/6/2018         W, 6-5           5/6/2019         W, 6-4           5/6/2021         W, 6-4           5/6/2021         W, 14-6           5/7/2015         L, 4-0           5/7/2016         W, 9-3           5/7/2017         L, 6-4           5/7/2018         L, 11-0           5/7/2019         W, 6-2           5/7/2021         L, 7-3           5/8/2015         L, 4-2           5/8/2016         L, 5-0           5/8/2017         W, 7-5           5/8/2018         L, 10-5           5/8/2019         W, 4-2           5/8/2010         L, 8-2           5/9/2015         L, 5-2           5/9/2016         W, 9-1           5/9/2017         W, 6-4           5/9/2018         W, 3-0           5/9/2019         J-10-4           5/10/2015         W, 2-0           5/10/2016         L, 9-1           5/10/2017         W, 3-2           5/10/2018         W, 3-2           5/11/2017         W, 5-3           5/11/2017         W, 5-3           5/11/2018         W, 6-4           5/11/2019	opponent vs. JAX vs. MTG at BIR vs. MIS at PNS vs. MTG at MTG vs. MTG	Shuckers Decision(s) Kodi Medeiros (3-1) Nate Griep (11) Daniel Brown (1-0) Nate Griep (6) Bowden Francis (1-0)  Jaye Chapman (2-2)  Jed Bradley (3-1) Tayler Scott (1-2)	Notes  Nick Franklin and Dylan Moore hit back-to-back homers in the fifth to give  Biloxi the lead Corey Knebel gets his second hold with 1.0 scoreless inning.  Dillon Thomas drives in two, including an insurance run in the sixth.  Biloxi draws a franchise record 16 walks, including a record 13 walks in the 6i inning, scoring a franchise-record 12 runs in one inning on just one hit.  Tyler Wagner tosses seven shutout innings and strikes out seven in a no-decision.
5/6/2021 W, 14-6 5/7/2015 L, 4-0 5/7/2016 W, 9-3 5/7/2017 L, 6-4 5/7/2018 L, 11-0 5/7/2018 L, 11-0 5/7/2019 W, 6-2 5/7/2011 L, 7-3 5/8/2017 W, 7-5 5/8/2016 L, 5-0 5/8/2017 W, 7-5 5/8/2018 L, 10-5 5/8/2019 W, 4-2 5/9/2018 W, 9-1 5/9/2018 W, 9-1 5/9/2018 W, 9-1 5/9/2018 W, 3-0 5/9/2019 L, 10-4 5/10/2015 W, 2-0 5/10/2016 L, 9-1 5/10/2016 L, 9-1 5/10/2017 W, 3-1 5/10/2018 W, 3-2 (1 5/10/2019 L, 2-0 (7) 5/11/2015 L, 8-3 5/11/2017 W, 5-3 5/11/2019 L, 2-1	at BIR vs. MIS at PNS vs. MTG at MTG	Daniel Brown (1-0) Nate Griep (6) Bowden Francis (1-0) Jaye Chapman (2-2) Jed Bradley (3-1)	Dillon Thomas drives in two, including an insurance run in the sixth.  Biloxi draws a franchise record 16 walks, including a record 13 walks in the 6i inning, scoring a franchise-record 12 runs in one inning on just one hit.  Tyler Wagner tosses seven shutout innings and strikes out seven in a no-
5/7/2015 L, 4-0 5/7/2016 W, 9-3 5/7/2017 L, 6-4 5/7/2019 W, 6-2 5/7/2019 L, 7-3 5/8/2015 L, 4-2 5/8/2016 L, 5-0 5/8/2016 L, 5-0 5/8/2018 L, 10-5 5/8/2019 W, 4-2 5/8/2019 W, 4-2 5/8/2019 W, 4-2 5/8/2011 L, 8-2 5/9/2015 L, 5-2 5/9/2016 W, 9-1 5/9/2018 W, 3-0 5/9/2019 W, 3-0 5/9/2019 L, 10-4 5/10/2016 L, 9-1 5/10/2016 W, 3-2 5/10/2016 W, 3-2 5/10/2016 L, 9-1 5/10/2017 W, 3-1 5/10/2017 W, 3-1 5/10/2018 W, 3-2 5/11/2018 W, 3-2 5/11/2019 L, 2-0 5/11/2017 W, 5-3 5/11/2019 L, 2-1	vs. MIS at PNS vs. MTG at MTG	Bowden Francis (1-0)  Jaye Chapman (2-2)  Jed Bradley (3-1)	inning, scoring a franchise-record 12 runs in one inning on just one hit. Tyler Wagner tosses seven shutout innings and strikes out seven in a no-
5/7/2016 W, 9-3 5/7/2017 L, 6-4 5/7/2018 L, 11-0 5/7/2019 W, 6-2 5/7/2019 L, 7-3 5/8/2016 L, 5-0 5/8/2016 L, 5-0 5/8/2017 W, 7-5 5/8/2018 L, 10-5 5/8/2019 W, 4-2 5/8/2019 W, 4-2 5/8/2019 W, 9-1 5/9/2016 W, 9-1 5/9/2016 W, 9-1 5/9/2017 W, 6-4 5/10/2019 L, 10-4 5/10/2019 W, 2-0 5/10/2016 U, 9-1 5/10/2016 U, 9-1 5/10/2017 W, 3-1 5/10/2018 W, 3-2 (1 5/10/2019 L, 2-0 5/10/2016 U, 9-1 5/10/2017 W, 6-1 5/10/2019 L, 2-0 5/10/2016 U, 9-1 5/10/2017 W, 5-3 5/11/2017 U, 6-4 5/11/2017 U, 5-3 5/11/2018 W, 6-4 5/11/2019 L, 2-1 5/11/2019 L, 2-1 5/11/2019 L, 2-1 5/11/2019 U, 6-3	at PNS vs. MTG at MTG	Jed Bradley (3-1)	Tyler Wagner tosses seven shutout innings and strikes out seven in a no-
5/7/2017 L, 6-4  5/7/2018 L, 11-0  5/7/2019 W, 6-2  5/7/2019 L, 7-3  5/8/2015 L, 4-2  5/8/2016 L, 5-0  5/8/2016 L, 5-0  5/8/2018 L, 10-5  5/8/2019 W, 4-2  5/8/2019 L, 8-2  5/9/2016 L, 8-2  5/9/2016 W, 9-1  5/9/2017 W, 6-4  5/9/2017 W, 6-4  5/9/2018 W, 3-0  5/9/2019 L, 10-4  5/10/2015 W, 2-0  5/10/2016 L, 9-1  5/10/2016 L, 9-1  5/10/2017 W, 3-1  5/10/2018 W, 3-2 (1  5/10/2019 L, 2-0 (7)  5/11/2015 L, 8-3  5/11/2017 W, 5-3  5/11/2017 W, 5-3  5/11/2018 W, 6-4  5/11/2019 L, 2-1	vs. MTG at MTG	* ' '	
5/7/2018 L, 11-0 5/7/2019 W, 6-2 5/7/2019 W, 6-2 5/7/2019 L, 7-3 5/8/2015 L, 4-2 5/8/2016 L, 5-0 5/8/2017 W, 7-5 5/8/2018 L, 10-5 5/8/2019 W, 4-2 5/8/2019 L, 8-2 5/9/2016 W, 9-1 5/9/2016 W, 9-1 5/9/2017 W, 6-4 5/9/2018 W, 3-0 5/9/2019 L, 10-4 5/10/2016 L, 9-1 5/10/2016 W, 3-2 5/10/2016 L, 9-1 5/10/2017 W, 3-1 5/10/2018 W, 3-2 5/11/2017 W, 5-3 5/11/2017 W, 5-3 5/11/2019 L, 2-0 5/11/2017 W, 5-3 5/11/2019 L, 2-1	at MTG	Tayler Scott (1-2)	Brett Phillips becomes the first Biloxi player to hit three homers in a game.
5/7/2019 W, 6-2  5/7/2021 L, 7-3  5/8/2016 L, 4-2  5/8/2016 L, 5-0  5/8/2017 W, 7-5  5/8/2018 L, 10-5  5/8/2019 W, 4-2  5/8/2019 W, 4-2  5/8/2019 W, 4-2  5/8/2019 W, 9-1  5/9/2016 W, 9-1  5/9/2017 W, 6-4  5/9/2018 W, 3-0  5/9/2019 L, 10-4  5/10/2016 L, 9-1  5/10/2016 W, 3-0  5/9/2019 L, 10-4  5/10/2016 L, 9-1  5/10/2016 W, 3-2  5/10/2016 L, 9-1  5/10/2017 W, 3-1  5/10/2018 W, 3-2  5/10/2016 L, 9-1  5/10/2017 W, 5-3  5/11/2017 W, 5-3  5/11/2018 W, 6-4  5/11/2019 L, 2-1  5/11/2019 L, 2-1  5/11/2019 L, 2-1  5/11/2019 L, 2-1  5/11/2019 W, 6-3			Angel Ortega hits a three-run HR in 6th inningShuckers allow a hit to ever batter in Montgomery order.
5/7/2021 L, 7-3 5/8/2015 L, 4-2 5/8/2016 L, 5-0 5/8/2017 W, 7-5 5/8/2018 L, 10-5 5/8/2019 W, 4-2 5/8/2019 L, 8-2 5/9/2016 W, 9-1 5/9/2016 W, 9-1 5/9/2017 W, 6-4 5/9/2017 W, 6-4 5/9/2018 W, 3-0 5/9/2018 W, 3-0 5/9/2018 W, 3-0 5/9/2019 L, 10-4 5/10/2015 W, 2-0 5/10/2016 L, 9-1 5/10/2017 W, 3-1 5/10/2018 W, 3-2 (1 5/10/2019 L, 2-0 (7) 5/11/2017 W, 5-3 5/11/2019 L, 2-0 (7) 5/11/2017 W, 5-3 5/11/2019 L, 2-1	vs. MTG	Thomas Jankins (5-1)	Thomas Jankins suffers his first loss as Biloxi is held to three hits.
5/8/2015 L, 4-2 5/8/2016 L, 5-0 5/8/2017 W, 7-5 5/8/2018 L, 10-5 5/8/2019 W, 4-2 5/8/2019 L, 8-2 5/9/2015 L, 5-2 5/9/2016 W, 9-1 5/9/2017 W, 6-4 5/9/2018 W, 3-0 5/9/2019 L, 10-4 5/10/2016 L, 9-1 5/10/2016 W, 2-0 5/10/2016 W, 3-2 5/10/2016 U, 9-1 5/10/2017 W, 3-1 5/10/2017 W, 5-3 5/11/2017 W, 5-3 5/11/2019 L, 2-0 5/11/2017 W, 5-3 5/11/2019 L, 2-1 5/11/2019 L, 2-1		Trey Supak (3-1) Luke Barker (1)	Trey Supak allows two runs in 7.0 innings Luis Aviles Jr. hits his first HR of the season Luke Barkers throws two innings to earn his first save.
5/8/2016 L, 5-0 5/8/2017 W, 7-5 5/8/2018 L, 10-5 5/8/2019 W, 4-2 5/8/2019 L, 8-2 5/9/2016 W, 9-1 5/9/2017 W, 6-4 5/9/2018 W, 3-0 5/9/2018 W, 3-0 5/9/2018 W, 3-0 5/9/2018 W, 3-0 5/10/2016 L, 9-1 5/10/2017 W, 3-1 5/11/2016 W, 6-3 5/11/2017 W, 6-3 5/11/2018 W, 6-3 5/11/2018 W, 6-4 5/11/2019 L, 2-0 5/11/2018 W, 6-3 5/11/2019 L, 2-1 5/11/2019 W, 6-3	at BIR	Ethan Small (0-1)	Payton Henry hits his first home run of the season.
5/8/2017 W, 7-5 5/8/2018 L, 10-5 5/8/2019 W, 4-2 5/8/2019 W, 4-2 5/8/2015 L, 5-2 5/9/2015 L, 5-2 5/9/2016 W, 9-1 5/9/2017 W, 6-4 5/9/2018 W, 3-0 5/9/2019 5/9/2021 L, 10-4 5/10/2015 W, 2-0 5/10/2016 L, 9-1 5/10/2017 W, 3-1 5/10/2018 W, 3-2 (1 5/10/2019 L, 2-0 (7) 5/11/2017 W, 5-3 5/11/2017 W, 5-3 5/11/2017 W, 5-3 5/11/2018 W, 6-4 5/11/2019 L, 2-1	vs. MIS	Jacob Barnes (0-4)	
5/8/2018 L, 10-5 5/8/2019 W, 4-2 5/8/2019 W, 4-2 5/8/2019 L, 8-2 5/9/2015 L, 5-2 5/9/2016 W, 9-1 5/9/2018 W, 3-0 5/9/2019 L, 10-4 5/9/2019 L, 10-4 5/10/2016 L, 9-1 5/10/2016 W, 3-2 5/10/2016 L, 9-1 5/10/2017 W, 3-1 5/10/2017 W, 3-2 5/11/2018 W, 3-2 5/11/2017 W, 5-3 5/11/2018 W, 6-4 5/11/2019 L, 2-0 5/11/2018 W, 6-3 5/11/2019 L, 2-0 5/11/2019 L, 2-0 5/11/2019 L, 2-0 5/11/2019 W, 5-3 5/11/2019 L, 2-1 5/11/2019 W, 6-3	at PNS	Wei-Chung Wang (2-2)	Biloxi leaves 15 men on base as the Shuckers go 0-for-10 with runners in scoring position in a shutout.
5/8/2019 W, 4-2 5/8/2021 L, 8-2 5/9/2015 L, 5-2 5/9/2016 W, 9-1 5/9/2017 W, 6-4 5/9/2018 W, 3-0 5/9/2019 L, 10-4 5/10/2015 W, 2-0 5/10/2016 L, 9-1 5/10/2018 W, 3-2 (1 5/10/2018 W, 3-2 5/11/2019 L, 2-0 (7) L, 4-0 (7) 5/11/2017 W, 5-3 5/11/2017 W, 5-3 5/11/2018 W, 6-4 5/11/2019 L, 2-1	at JAX	Angel Ventura (1-3) Matt Ramsey (8)	Clint Coulter hits a pinch-hit solo home run in the 7th inning.
5/8/2021 L, 8-2 5/9/2015 L, 5-2 5/9/2016 W, 9-1 5/9/2017 W, 6-4 5/9/2018 W, 3-0 5/9/2019 L, 10-4 5/10/2015 W, 2-0 5/10/2016 L, 9-1 5/10/2017 W, 3-1 5/10/2019 L, 2-0 (7) 5/10/2019 L, 4-0 (7) 5/11/2015 W, 6-3 5/11/2017 W, 5-3 5/11/2017 W, 5-3 5/11/2019 L, 2-1 5/11/2019 L, 2-1	at MTG	Cody Ponce (1-2)	Dylan Moore goes 3-for-5 with two doubles and four RBI.
5/9/2015 L, 5-2 5/9/2016 W, 9-1 5/9/2017 W, 6-4 5/9/2018 W, 3-0 5/9/2019 L, 10-4 5/10/2016 L, 9-1 5/10/2016 W, 3-2 (1 5/10/2016 L, 9-1 5/10/2017 W, 3-1 5/10/2017 W, 5-3 5/11/2017 W, 6-4 5/11/2017 W, 5-3 5/11/2018 W, 6-4 5/11/2019 L, 2-0 5/11/2018 W, 6-4 5/11/2019 L, 2-0 5/11/2018 W, 6-3 5/11/2019 L, 2-0 5/11/2018 W, 6-3	vs. MTG	Devin Williams (5-1) Nate Griep (7)	Drew Rasmussen makes his Double-A debut, allowing one run in two innings Biloxi scores all four runs in the fourth and use six pitchers to top the Biscuits.
5/9/2016 W, 9-1 5/9/2017 W, 6-4 5/9/2018 W, 3-0 5/9/2019 L, 10-4 5/10/2015 W, 2-0 5/10/2016 L, 9-1 5/10/2017 W, 3-1 5/10/2018 W, 3-2 (1 5/10/2019 L, 2-0 (7) L, 4-0 (7) 5/11/2017 W, 5-3 5/11/2017 W, 5-3 5/11/2018 W, 6-4 5/11/2019 L, 2-1 5/11/2019 L, 2-1	at BIR	Luis Contreras (0-1)	David Fry and Tristen Lutz each hit their first Double-A home run.
5/9/2017 W, 6-4 5/9/2018 W, 3-0 5/9/2019 5/9/2021 L, 10-4 5/10/2015 W, 2-0 5/10/2016 L, 9-1 5/10/2018 W, 3-2 (1 5/10/2019 L, 2-0 (7) L, 4-0 (7) L, 4-0 (7) 5/11/2017 W, 5-3 5/11/2018 W, 6-4 5/11/2019 L, 2-1 5/11/2019 W, 6-3	vs. MIS	Wirfin Obispo (0-2)	Kyle Wren steals second in the seventh inning, becoming the first Biloxi plays with 10 stolen bases in a season.
5/9/2018 W, 3-0 5/9/2019 L, 10-4 5/9/2021 L, 10-4 5/10/2015 W, 2-0 5/10/2016 L, 9-1 5/10/2017 W, 3-2 (1 5/10/2019 L, 2-0 (7) L, 4-0 (7) L, 4-0 (7) 5/11/2017 W, 5-3 5/11/2017 W, 5-3 5/11/2018 W, 6-4 5/11/2019 L, 2-1 5/11/2019 L, 2-1 5/11/2019 L, 2-1 5/11/2019 W, 6-3	vs. JAX	Adrian Houser (2-3)	Kyle Wren falls a home run shy of the cycle but scores twice in the win.
5/9/2019 5/9/2021 L, 10-4 5/10/2015 W, 2-0 5/10/2016 L, 9-1 5/10/2017 W, 3-1 5/10/2018 W, 3-2 (1 5/10/2019 L, 2-0 (7) L, 4-0 (7) L, 8-3 5/11/2016 W, 5-3 5/11/2017 W, 5-3 5/11/2018 W, 6-4 5/11/2019 L, 2-1 5/11/2019 L, 2-1 5/11/2019 W, 6-3	at JAX	Tayler Scott (2-2) Matt Ramsey (9)	Biloxi hits a season-high six doublesDustin DeMuth caps a season-best I streak at 10 games.
5/10/2011 L, 10-4 5/10/2015 W, 2-0 5/10/2016 L, 9-1 5/10/2017 W, 3-1 5/10/2018 W, 3-2 (1 5/10/2019 L, 2-0 (7) L, 4-0 (7) L, 4-0 (7) 5/11/2017 W, 5-3 5/11/2017 W, 5-3 5/11/2018 W, 6-4 5/11/2019 L, 2-1 5/11/2011 W, 6-3	at MTG	Zack Brown (2-0) Nate Griep (12)	Zack Brown allows just two hits in 7.0 shutout innings of work Nate Griep records his Minor League Baseball leading 12th save.
5/10/2015 W, 2-0 5/10/2016 L, 9-1 5/10/2017 W, 3-1 5/10/2018 W, 3-2 (1 5/10/2019 L, 2-0 (7) L, 4-0 (7) L, 4-0 (7) E, 4-0	at DID	Cady Daalyman (0.4)	Game postponed to 5/10.
5/10/2016 L, 9-1 5/10/2017 W, 3-1 5/10/2018 W, 3-2 (1 5/10/2019 L, 2-0 (7) L, 4-0 (7) 5/11/2015 L, 8-3 5/11/2017 W, 5-3 5/11/2018 W, 6-4 5/11/2019 L, 2-1 5/11/2019 L, 2-1 5/11/2019 W, 6-3	at BIR vs. MIS	Cody Beckman (0-1)  Jorge Lopez (3-2)	Jhonnys Cabrera appears as a pinch-hitter and at 18-years-old becomes th youngest player to appear in a game in Shuckers' history.  The shortest nine-inning game of the season clocks in at just 1 hour and 59
5/10/2017 W, 3-1 5/10/2018 W, 3-2 (1 5/10/2019 L, 2-0 (7) L, 4-0 (7) 5/11/2015 L, 8-3 W, 6-1 5/11/2017 W, 5-3 5/11/2018 W, 6-4 5/11/2019 L, 2-1 5/11/2015 W, 6-3	vs. JAX	Damien Magnifico (3) Jorge Ortegea (0-3)	minutes.
5/10/2019 L, 2-0 (7) L, 4-0 (7) L, 4-0 (7) L, 8-3 5/11/2016 W, 6-1 5/11/2017 W, 5-3 5/11/2019 L, 2-1 5/11/2021 W, 6-3	at JAX	Forrest Snow (2-2) Tayler Scott (1)	The Shuckers pitching staff strikes out 14 batters allowing one unearned ru
L, 4-0 (7) 5/11/2015 L, 8-3 5/11/2016 W, 6-1 5/11/2017 W, 5-3 5/11/2018 W, 6-4 5/11/2019 L, 2-1 5/11/2019 W, 6-3	0) at MTG	Jon Olczak (3-0) Nate Griep (13)	Quintin Torres-Costa allows two runs in the seventh, ending his 15.2 inning- scoreless streak. Nick Ramirez comes in to play first base in the tenth and
L, 4-0 (7) 5/11/2015 L, 8-3 5/11/2016 W, 6-1 5/11/2017 W, 5-3 5/11/2018 W, 6-4 5/11/2019 L, 2-1 5/11/2019 W, 6-3			turns a game ending double play.
5/11/2015 L, 8-3 5/11/2016 W, 6-1 5/11/2017 W, 5-3 5/11/2018 W, 6-4 5/11/2019 L, 2-1 5/11/2021 W, 6-3		Bowden Francis (0-3)	Bowden Francis allows two runs, one earned, on just three hits
5/11/2016 W, 6-1 5/11/2017 W, 5-3 5/11/2018 W, 6-4 5/11/2019 L, 2-1 5/11/2021 W, 6-3		Marcos Diplan (0-3)	Tyler Spurlin starts for Biloxi in Gm2 of the DH and doesn't allow a run in 2.0
5/11/2018 W, 6-4 5/11/2019 L, 2-1 5/11/2021 W, 6-3	at JXN vs. JAX	Brooks Hall (4-1) Josh Hader (1-1)	Entering the game with a 0.96 ERA, Josh Hader earns his first win of the
5/11/2018 W, 6-4 5/11/2019 L, 2-1 5/11/2021 W, 6-3			season despite his ERA rising to 1.04 with a run allowed over six innings.
5/11/2019 L, 2-1 5/11/2021 5/12/2015 W, 6-3	at JAX	Luis Ortiz (2-3) Matt Ramsey (10)	The Shuckers record a save in their fourth straight game.
5/11/2021 5/12/2015 W, 6-3	at MTG	Wuilder Rodriguez (2-1) Nick Ramirez (1)	Biloxi scores four runs in the top of the ninth, including a go-ahead two run homer to centerfield by Clint Coulter.
5/12/2015 W, 6-3	at JAX	Devin Williams (5-2)	Jacksonville walks off the Shuckers on a Stone Garrett RBI single in the 9th
,,,,	vs. MIS		Game is posponed due to an unplayable fireld and reschedule for a DH.
b/12/2016 W, 8-6	at JXN	Tyler Wagner (6-0) Austin Ross (1)	
	vs. JAX	Brett Lee (1-0) Stephen Kohlscheen (2)	Donning special Negro League jerseys, the Shuckers erase a 6-2 deficit after three innings and come away with an 8-6 victory over the Suns.
5/12/2017 W, 4-3	at JAX	Bubba Derby (2-0)	Jacob Nottingham drives in the game-winning run in ninth inning on a single to left
5/12/2018 W, 1-0	vs. PNS	Thomas Jankins (6-1) Nate Griep (14)	Biloxi records their fifth shutout of the season thanks to 7.0 scoreless inning from Thomas Jankins. Clint Coulter drives in the only run of the game.
5/12/2019 W, 7-1	at JAX	Johan Belisario (2-0)	In his first at bat since tearing his ACL in 2018, Jake Gatewood homers to right Weston Wilson homers in the first and ninth, giving him his second multi-homer game against the Jumbo Shrimp.
5/12/2021 L, 6-3	vs. MIS	Noah Zavolas (0-1)	Tristen Lutz goes 2-4, 2B, HR, RBI, 2 R & Noah Zavolas makes his AA deb

				THIS DATE IN SHUCKERS HISTORY
Date	Result	Opponent	Shuckers Decision(s)	Notes
5/13/2015	W, 14-10	at JXN	Brent Suter (2-1)	The Shuckers set a team-high with 14 runs on 20 hits, but do not hit a homer.
5/13/2016	W, 6-5	vs. JAX	Stephen Kohlscheen (1-0)	After Biloxi allows a run in the top of the 9th to fall behind 5-4,
				Javier Betancourt hits a two-run double in the bottom half for the win.
5/13/2017	L, 6-4	vs. MIS	Angel Ventura (1-4)	Angel Ventura surrenders two runs in ninth inning, ending the Shuckers
			, ,	five-game win streak.
5/13/2018	L, 6-4	vs. PNS	Josh Uhen (0-2)	After losing his mother to brain cancer in the offseason, Cody Ponce starts
3/13/2010	L, 0-4	V3. 1 140	30311 OHEII (0-2)	
				on Mother's Day, throwing 5.0 innings and allowing just one run Pensacola
				scores five in the sixth to comeback and top Biloxi.
5/13/2019	L, 4-3	at JAX	Trey Supak (3-2)	Biloxi scores all three runs in the fifth including an RBI single by Trey Supak,
				his first career RBI.
5/13/2021	W, 7-5	vs. MIS	Matt Hardy (1-0)	Tristen Lutz hits a go-ahead 2-R homer in the 7th and Jake Cousins records
			Jake Cousins (1)	his first save with Biloxi.
5/14/2015	L, 2-0	at JXN	Hobbs Johnson (2-1)	
5/14/2016	L, 5-2	at CHA	Adrian Houser (2-4)	
5/14/2017	L, 6-5	vs. MIS	Jorge Lopez (2-2)	Biloxi first baseman Dustin DeMuth is ejected by 1B umpire Alex Mackay in 9th.
5/14/2018		vs. PNS		
3/14/2010	W, 4-1	VS. FINO	Quintin Torres-Costa (1-0)	Pensacola intentionally walks Lucas Erceg in the eighth, bringing up Jake
			Nate Griep (15)	Gatewood, who hits a go-ahead three-run homer with two outs.
5/14/2019	W, 2-1 (10)	at JAX	Nate Griep (2-1)	In a duel of flamethrowers, Drew Rasmussen and Sixto Sanchez combine to
			Luke Barker (2)	throw 10 scoreless innings and the bullpens hold serve as the contest goes
				to extras scoreless. Weston Wilson's has an RBI & run scored in the 10th.
5/14/2021	W, 3-2 (7)	vs. MIS	Bowden Francis (2-0)	David Fry Go-ahead 2 RBI double in the 4th
	. ( ,		Jake Cousins (2)	,
	L, 2-0 (7)	vs. MIS	Lucas Erceg (0-1)	Lucas Erceg makes his first career start, tossing 1.1 innings
E/1E/201E			• , ,	
5/15/2015	L, 8-6	at JXN	Wirfin Obispo (0-3)	Despite every starter having at least one hit, the Shuckers fall in the rubber
				match to the Generals.
5/15/2016	L, 2-1	at CHA	Jorge Ortega (0-4)	
5/15/2017	L, 10-4	vs. MIS	Junior Guerra (0-1)	Junior Guerra surrenders five runs, two earned, in rehab assignment with Biloxi.
5/15/2018	L, 10-8	vs. PNS	Adrian Houser (0-1)	Corey Ray homers twice and finishes a triple short of the cycle, going 4-for-5
				with a double, two home runs and three RBI.
5/15/2019	W, 2-0	at JAX	Bowden Francis (1-3)	Weston Wilson homers in the fourth, his 10th homer of the seaosn and ninth
			Luke Barker (3)	against Jacksonville in 10 games Bowden Francis tosses 6.0 scoreless innings.
5/15/2021	W, 1-0	vs. MIS	Ethan Small (1-1)	Ethan Small (5.0 IP), Zach Vennaro (1.0 IP), Nathan Kirby (2.0 IP) and Matt
J/ 1J/ZUZ 1	VV, 1-0	vs. IVIIO	, ,	
			Matt Hardy (1)	Hardy (1.0 IP) combine to throw the first nine-inning no-hitter in Shuckers'
				franchise history.
5/16/2016	L, 1-0	at CHA	Jed Bradley (3-2)	Biloxi manages just two hits, both doubles, with one from Chris McFarland and
				one off the bat of Garrett Cooper.
5/16/2017	W, 6-3	vs. MIS	Nick Ramirez (2-0)	Starter Luis Ortiz tosses five hitless innings, exiting prior to the sixth.
5/16/2018	L, 3-2 (10)	vs. PNS	Jon Olczak (3-1)	Corey Ray homers for a second straight day. Kodi Medeiros doesn't receive
	. ,		, ,	a decision after throwing 6.0 innings and allowing one run.
5/16/2019	W, 4-0	vs. CHA	Alec Bettinger (1-3)	Michael O'Neill hits a leadoff home run, Alec Bettinger collects his first career
0/10/2010	,	10. 0	, nee Betanger ( 1 e)	hit and the Shuckers toss their second consecutive shutout.
E/16/2021	W 14 10	vo MIC	LT Hintron (1.0)	
5/16/2021	W, 14-10	vs. MIS	J.T. Hintzen (1-0)	The Shuckers score 7 runs in the first as David Fry record two hits in the
				inning Luis Contreras strikes out 11 in 4.0 innings and the Shuckers win
				despite allowing five home runs.
5/17/2015	L, 8-7	vs. JAX	Brooks Hall (4-2)	
	W, 2-1	vs. JAX	Austin Ross (2-0)	
5/17/2016	W, 9-7	at CHA	Tyler Spurlin (1-0)	A high-scoring contest sees the Shuckers jump out to a 7-5 lead at the end
			, ,	of three innings.
5/17/2017	W, 4-1	vs. MIS	Aaron Wilkerson (3-2)	Wilkerson allows one hit (no-hit through 6.2) over seven innings, striking out
0/11/2011	**, -	VO. 14110	Matt Ramsey (11)	nine He would earn SL Pitcher of the Week honors on 5/21
E/47/0040	1 6 4	CLIA	* ' '	
5/17/2018	L, 6-4	vs. CHA	Thomas Jankins (6-2)	On a blustery night at MGM Park, the Shuckers and Lookouts hit seven
				home runs in the first 4 1/2 innings The wind dies in the bottom of the fifth
				and neither team scores again Corey Ray homers for the third straight day.
5/17/2019	W, 7-1	vs. CHA	Johan Belisario (3-0)	The Shuckers pitching staff scoreless streak ends at 27.1 innings when
				Calten Daal hits an two-out RBI single in the 9th.
5/18/2015	W, 4-0	vs. JAX	Jacob Barnes (1-4)	Hiram Burgos allows a run in 5.1 innings in his Biloxi debut in game two.
	W, 5-1	vs. JAX	Hiram Burgos (1-0)	········ g
5/18/2016	W, 5-4	at CHA	Hobbs Johnson (1-0)	Nick Ramirez hits his first triple since 2014, driving in Garrett Cooper in the
3/10/2010	VV, J-4	at OTIA		
E14010047	W 0 0	0114	Tristan Archer (1)	fourth.
5/18/2017	W, 9-3	vs. CHA	Forrest Snow (3-2)	Mauricio Dubon goes 0-for-3 with a BBends his Shuckers season-best
				11-game hitting streak.
5/18/2018	L, 3-2	vs. CHA	Quintin Torres-Costa (1-2)	Cody Ponce allows just one run in 6.0 innings.
5/18/2019	W, 6-1	vs. CHA	Trey Supak (4-2)	Trey Supak takes a perfect game into the fifth and a no-hitter into the sixth,
				pitching 7.0 shutout innings.
5/18/2021	L, 7-4	at TNS	Cody Beckman (0-2)	Lucas Erceg and Luis Castro both homer.

<b>Date</b> 5/19/2015	Result W, 7-6	Opponent vs. JAX	Shuckers Decision(s) Jaye Chapman (3-2)	Notes
5/19/2016	L, 7-2	at TNS	Brandon Woodruff (0-1)	Brandon Woodruff surrenders four runs in four innings in his Double-A debut.
5/19/2017	W, 4-0	vs. CHA	Jon Perrin (2-0) Matt Ramsey (12)	The Shuckers throw their third combined shutout of the season.
5/19/2018	W, 3-2 (10)	vs. CHA	Nick Ramirez (5-0)	On Hockey Night, Zack Brown allows one run in 6.2 innings The Shuckers score two runs in the bottom of the tenth for a walkoff win.
5/19/2019	W, 5-4	vs. CHA	Aaron Kurcz (2-0)	Drew Rasmussen allows just one hit in four innings Bruce Caldwell hits a
			Nate Griep (8)	go-ahead three-run homer in the sixth, and a Cooper Hummel sac fly in the
				seventh puts Biloxi in front for good.
5/19/2021	L, 6-5 (10)	at TNS	Strzlecki (0-2)	Brice Turang steals a base in a fifth consecutive game.
5/20/2017	W, 2-0 (5)	vs. CHA	Jorge Lopez (3-2)	Biloxi completes their second consecutive shutout. The game is called after the top of the fifth due to weather.
5/20/2018	W, 3-2 (10)	vs. CHA	Nick Ramirez (6-0)	For a second straight day, the Shuckers walkoff the Lookouts in the tenth.  Jake Hager's sac fly ties the game in the eighth, and Mitch Ghelfi delivers the game-winning single in the 10th.
5/20/2019	L, 4-0	vs. CHA	Bowden Francis (1-4)	Biloxi is held to just four hits as Chattanooga avoids a sweep.
5/20/2019	U, 7-2	at TNS	Bowden Francis (3-0)	Bowden Francis allowed one run in 5.0 IP to pick up his third straight win.
5/21/2015	W, 5-4	vs. BIR	Jaye Chapman (4-2)	Birmingham plates four runs in the ninth inning to knot the game at 4-4, but
0/2 1/2010	11,04	VO. DIIV	oute onaphan (4 2)	Taylor Green singles home Orlando Arcia in the 12th for the walk-off  Kyle Wren sets a team-high with three stolen bases in a game.
5/21/2016	L, 10-9	at TNS	Stephen Kohlscheen (1-1)	Tennessee scores nine of its 10 runs in the seventh and eighth innings.
5/21/2017	W, 5-4 (10)	vs. CHA	Tayler Scott (3-2)	Angel Ortega hits a walk-off single to right field in bottom of the 10th inning.
5/21/2018	W, 12-7	vs. CHA	Kodi Medeiros (4-1)	After allowing five runs in the third, Biloxi scores seven in the fourth to go back in frontThe Shuckers draw a franchise record 11 walks.
5/21/2021	W, 8-6	at TNS	Braden Webb (1-0)	David Fry hits a grand slam in the third inning Nathan Kirby, Peter Strzleck
			Jake Cousins (3)	Braden Webb and Jake Cousins each throw a scoreless inning to preserve the lead and help the Shuckers to a victory.
5/22/2015	W, 4-1	vs. BIR	Brent Suter (3-1)	Brent Suter fires six shutout innings, while striking out six, to push the Shuckers
0,22,20,10	,	10. 5	Mike Strong (1)	to a season-high six-game winning streak Orlando Arcia's team-high 22-game
			• ( )	on-base streak comes to an end with an 0-for-4 night.
5/22/2016	W, 5-0 (9)	at TNS	Brooks Hall (1-0)	Shuckers score five runs in the ninth in game one of the doubleheader.
	W, 6-5 (7)	at TNS	Brett Lee (2-0)	Nick Ramirez reaches base safely in all four at-bats with two walks, a single and
			Daniel Tillman (1)	an RBI double.
5/22/2017	L, 4-3	vs. CHA	Nick Ramirez (2-1)	Both starting pitchers, Felix Jorge and Aaron Wilkerson complete seven
				innings, each allowing three runs on five hits and walking one.
5/22/2019	L, 3-0	at MOB	Alec Bettinger (1-4)	Biloxi is shutout for a second straight game.
5/22/2021	L. 7-2	at TNS	Matt Hardy (1-1)	After Luis Contreras pitches just one inning, Cody Beckman throws 4.0
5/23/2015	L, 2-0	vs. BIR	Tyler Wagner (5-1)	innings of relief and allows just one run.  Kyle Wren's 22-game on-base streak comes to an end after an 0-for-4 night
0/20/20 10	2, 2 0	10. 5	ryior riagnor (o i)	at the plate.
5/23/2016	L, 3-2	at TNS	Brett Lee (2-1)	Kyle Wren snaps a streak of 84 consecutive games without a home run with
				a solo shot in the fifth to tie the game at 2-2.
5/23/2018	L, 3-2	at MOB	Cody Ponce (1-3)	Biloxi commits three errors Clint Coulter's pinch-hit double is the lone RBI.
5/23/2019	W, 11-4	at MOB	Johan Belisario (4-0)	Biloxi scores four runs in the first Dillon Thomas reaches base safely all five times, going 3-3, 2B, 2 BB, RBI, 3 R.
5/23/2021	W, 7-3	at TNS	Noah Zavolas (1-1)	Trailing 1-0 going to the seventh, Alexander Palma homers and Brent Diaz hits a grand slam to give Biloxi the lead for good.
5/24/2015	L, 6-4	vs. BIR	Austin Ross (2-1)	
5/24/2017	L, 5-4 (10)	at TNS	Tayler Scott (3-3)	Smokies walk off on a bases-loaded walk to Jason Vosler.
5/24/2018	L, 12-0	at MOB	Luis Ortiz (1-2)	The Shuckers suffer their worst loss of 2018, recording just three hits.
5/24/2019	W, 2-0	at MOB	Trey Supak (5-2) Nate Griep (9)	Biloxi scores both runs in the second inning Trey Supak throws 6.2 scoreless innings.
5/25/2015	W, 7-2	vs. BIR	Hobbs Johnson (3-1)	In their final "home" game away from MGM Park, the Shuckers close out Joe Davis Stadium with a 7-2 victory in a four-and-a-half-inning, rain-shortened contest. Biloxi finishes with a 15-10 record at alternate home venues.
5/25/2016	L, 9-1	at MOB	Brandon Woodruff (0-2)	SS. COS. SHOW INHOUSE WITH A TO TO TOCOTA AT ARCHITECT HOME VOLUCES.
5/25/2017	L, 10-4	at TNS	Taylor Williams (0-2)	
5/25/2018	W, 6-4	at MOB	Zack Brown (3-0)	Corey Ray reaches base four times and steals two bases Troy Stokes Jr.
5/25/2019	W, 5-0	at MOB	Nate Griep (16) Devin Williams (6-2)	comes a homer shy of the cycle and Jake Gatewood hits a three-run homer.  Biloxi's pitching staff throws their fourth shutout in ten games
	L, 4-1	vs. PNS	Nate Griep (10)	Despite allowing four runs and taking the loss, Bowden Francis strikes out 1
5/25/2021	∟, 4-1	v5. FINO	Bowden Francis (3-1)	Despite allowing four runs and taking the loss, Bowden Francis strikes out it batters.
5/26/2016	L, 7-2	at MOB	Adrian Houser (2-5)	
	W, 6-0	at MOB	Javier Salas (3-1)	
5/26/2017	L, 3-2	at TNS	Tayler Scott (L, 3-4)	
		162		2022 BILOXI SHUCKERS

The Shuckers

				THIS DATE IN SHUCKERS HISTORY
Date	Result	Opponent	Shuckers Decision(s)	Notes
5/26/2018 5/26/2019	L, 11-3 W, 4-2	at MOB at MOB	Kodi Medeiros (L, 4-2) Cody Ponce (1-0) Luke Barker (4)	Wendell Rijo and Troy Stokes Jr. both homer, driving in all three runs.  Trent Grisham comes a double shy of the cycle, going 4-for-5 with a triple, a home run, 3 RBI and a run scored. The Shuckers staff scoreless streak ends
5/26/2021	L, 5-4	vs. PNS	Jake Cousins (0-1)	at 27.1 innings, and the bullpen's streak ends at 21.0 innings.  Tyler Friis ties the franchise record by stealing four bases and Jake Cousins allows his first runs of the year in the top of the ninth.
5/27/2015	W, 8-6 (10)	at CHA	Damien Magnifico (1-0)	The South-leading Shuckers meet up with the North-leading Lookouts for the first time and score two runs in the 10th to steal the victory Byron Buxton becomes the first opponent to hit an inside-the-park home run against Biloxi when the speedster accomplishes the feat in the fourth inning to put the Shuckers down 6-1.
5/27/2016	L, 1-0	vs. MOB	Stephen Kohlscheen (1-2)	
5/27/2017	L, 6-5	at TNS	Matt Ramsey (2-1)	Jason Vosler walks off the Smokies for the second time in the series with a double to center in the 9th inning.
5/27/2018	W, 6-4	at MOB	Miguel Sanchez (1-0) Nate Griep (17)	Trey Supak makes his AA debut, throwing 5.0 innings and allowing two runs on five hits Jake Gatewood homers twice, driving in three total runs.
5/27/2021	W, 3-1	vs. PNS	Leo Crawford (1-1) Braden Webb (1)	Jamie Westbrook extends his on-base streak to 13 games with a 2 RBI 2B Tristen Lutz doubles twice and Braden Webb records his first save.
5/28/2015	L, 3-2	at CHA	Brooks Hall (4-3)	
5/28/2016	W, 2-1 (10)	vs. MOB at TNS	Daniel Tillman (3-0)	Nick Shaw hits an RBI single in the 10th to score Tyrone Taylor in a walk-off.
5/28/2017 5/28/2019	W, 2-1 W, 7-1	vs. TNS	Aaron Wilkerson (4-2) Matt Ramsey (13) Alec Bettinger (2-4)	Shuckers end their longest losing streak of the season (5 games), avoiding the series sweep.  Alec Bettinger throws 6.0 scoreless innings Trent Grisham goes 2-for-5
5/28/2021	L, 5-4	vs. PNS	Braden Webb (1-1)	with a double, a triple, two RBI and a run scored.  Braden Webb allows a go-ahead grand slam to Peyton Burdick in the top of
				the ninth inning.
5/29/2015	W, 3-2	vs. CHA	Mike Strong (2-0) Damien Magnifico (4)	
5/29/2016 5/29/2018	W, 7-3 L, 11-1	vs. MOB vs. MIS	Brooks Hall (2-0) Thomas Jankins (6-3)	Brett Phillips and Nick Ramirez both hit two-run homers in the sixth.  Jake Gatewood is named the Southern League Player of the Week. In the game, the Shuckers are held hitless through 5.1 innings.
5/29/2019	L, 2-1	vs. TNS	Aaron Kurcz (2-1)	Jesse Hodges go-ahead homer in the eighth downs Biloxi.
5/29/2021	W, 8-3	vs. PNS	Nick Bennett (1-0)	In his Double-A debut, Nick Bennett turns in a quality start, going 6.0 IP with 7 K's Brice Turang hits his first HR as he goes 3-5, 2B, HR, 4 RBI
5/30/2015	W, 11-8	at CHA	Hiram Burgos (2-0) Jaye Chapman (2)	Michael Reed collects four hits to raise his batting average to .340 Orlando Arcia has three knocks to bump his average up to .341 through the first two months of the season.
5/30/2017	L, 7-3	vs. MOB	Jorge Lopez (3-3)	Shuckers pitching staff allows multiple hits to six Mobile batters.
5/30/2018	W, 6-3	vs. MIS	Cody Ponce (2-3) Luis Ortiz (1)	Corey Ray, Jake Gatewood and Lucas Erceg all homer Luis Ortiz gets his first save since 2016, pitching the final three frames without allowing a run.
5/30/2019	W, 3-0	vs. TNS	Trey Supak (6-2) Luke Barker (5)	Trey Supak allows just one baserunner in his first eight innings, an error by Jake Gatewood at third With two outs in the ninth, Clayton Daniels doubles to center, breaking up the no-hitterThe 8.1 innings is the longest outing of Supplies accepts.
5/30/2021	L, 9-1	vs. PNS	Cody Beckman (0-3)	Supak's career.  Matt Hardy throws 5.0 innings and allows just one run in his first and only start of the season.
5/31/2015				The Milwaukee Brewers select the contract of RHP Tyler Wagner, making the 24-year-old the first Biloxi Shucker to make it to the major leagues.
5/31/2016	W, 7-1	vs. MIS	Brandon Woodruff (1-2)	Brandon Woodruff allows a run on two hits in seven innings for his first Double-A victory.
5/31/2017 5/31/2018	W, 9-1	vs. MOB vs. MIS	Zack Brown (4-0)	Game postponed due to rain Zack Brown strikes out a career-high ten batters over seven scoreless
5/31/2019	W, 8-5	vs. TNS	Cam Roegner (1-0) Nate Griep (11)	innings Six Shuckers record multi-hit games.  After falling behind 4-0 after three innings, the Shuckers score 1 in the 6th and 3 in the 7th The Smokies go back in front in the 8th by a run While
				batting with runners on second and third in the 8th, Luis Aviles Jr. hits a foul ball that strikes a fan, causing a 7 minute delay Aviles then singles to drive in the tying run before Trent Grisham hits a go-ahead 3-R HR Grisham goes 3-3, 2 2B, HR, 5 RBI, 3 R across his last three at bats.
6/1/2015	L, 10-0	at BIR	Hobbs Johnson (3-2)	•
6/1/2016	L, 6-2 (14)	vs. MIS	Tristan Archer (2-2)	In what would become the longest game of the year at 4 hours and 18 minutes, the Shuckers allow four runs in the top of the 14th inning after back-to-back two
6/1/2017	W 5.1 (7)	ve MOD	Angel Ventura (2.4)	run doubles by Carlos Franco and Williams Astudillo.
6/1/2017	W, 5-1 (7) W, 2-1 (7)	vs. MOB vs. MOB	Angel Ventura (2-4) Forrest Snow (3-2) Matt Ramsey (14)	Mauricio Dubon hits a three-run double in the second inning.  Shuckers break up no-hit bid after 5.2 innings. Biloxi scores two runs in sixth for a come-from-behind victory.
2022 Ri	LOXI SHUCK	KERS	, ( /	163
				103

Opponents

Date 6/1/2018	Result W, 5-4	Opponent vs. MIS	Shuckers Decision(s) Nick Ramirez (7-0)	Notes Keston Hiura makes his AA debut, going 1-for 3 Trent Grisham hits a go-
0/1/2010	11, 0 4	VO. IVIIO	Nate Griep (18)	ahead opposite-field solo home run in the eighth.
6/1/2019	L, 7-6 (10)	vs. TNS	Luke Barker (0-1)	After falling behind 5-1 after two innings, Biloxi charges back to tie the game after six innings before falling in extras Trent Grisham reaches base all six times he comes to bat, going 2-2, 2B, HR, RBI and 4 walks, a franchise reco
6/1/2021	L, 5-2	at MTG	Nathan Kirby (0-1)	Ethan Small strikes out 11 over five scoreless innings Montgomery hits a go-ahead grand slam in the bottom of the 8th.
6/2/2015	W, 4-3	at BIR	Austin Ross (3-1)	Kyle Wren tallies three hits and drives in three runs.
6/2/2016	L, 7-4	vs. MIS	Javier Salas (3-2)	
6/2/2017	W, 7-0 (6)	vs. MOB	Luis Ortiz (3-3)	Michael Choice hits his first home run of the season The game is ruled fin after five and a half innings due to weather.
6/2/2018	L, 6-1	vs. MIS	Trey Supak (0-1)	Trey Supak allows six runs in four innings of work.
6/2/2019	W, 9-1	at MIS	Alec Bettinger (3-4) Nate Griep (12)	Trent Grisham homers for a third straight day The Shuckers carry a 4-1 lead into the eighth and bring in Nate Griep for the 2.0 inning save Biloxi
6/2/2021	W, 9-5	at MTG	Noah Zavolas (2-1)	scores five in the ninth to give Griep breathing room for his 100th career save Payton Henry goes 4-5,2B, 2 RBI, 2 R as Biloxi scores four runs in the first
6/3/2015	W, 6-3	at BIR	Brooks Hall (5-3)	Nick Ramirez collects four hits, including a two-run homer in the seventh for
			Damien Magnifico (5)	eighth long ball of the year.
6/3/2016	W, 3-2	vs. MIS	Jorge Ortega (0-5)	District Allege and his could be first in house of AAR in incident and in District
6/3/2017	W, 7-6 (14)	vs. MOB	Nick Ramirez (3-1)	Blake Allemand hits walk-off single in bottom of 14th inning, scoring Dubon
6/3/2018	W, 6-5	at PNS	Thomas Jankins (7-3) Nate Griep (19)	Thomas Jankins picks up his first professional hit, a single in the sixth Bild scores three in both the sixth and seventh to come back and top Pensacola
6/3/2019	W, 3-0	at MIS	Johan Belisario (5-0)	Trent Grisham homers for a fourth consecutive day, tying a francise record
0/0/2010	.,, 0 0	u	Luke Barker (6)	He also reaches base all four times, walking in his other three plate
6/3/2021	L, 9-6	at MTG	Leo Crawford (1-2)	appearances Jake Gatewood goes back-to-back with Griaham.  Montgomery scores six runs in the second Shane Baz for the Biscuits throws five scoreless Brice Turang goes 2-5, 2B, 3 RBI
6/4/2015	L, 6-4	at BIR	Austin Ross (3-2)	Biloxi takes a 4-2 lead into the bottom of the eighth, but yields four runs in th 6-4 loss.
6/4/2017	L, 6-1 (6)	at MIS	Jorge Lopez (3-4)	Game ruled final with one-out in bottom of the sixth inning due to weather.
6/4/2018	L, 5-1	at PNS	Cody Ponce (2-4)	Luis Ortiz allows just one hit in four innings. Pensacola scores all five runs
6/4/2019	W, 4-3	at MIS	Trey Supak (7-2)	the seventh.  Biloxi scores all four runs in the first two innings. C.J. Hinojosa drives in tw
0/4/2010	11, 40	ut wiio	Luke Barker (7)	runs in the 1st The bullpen throws five hitless innings.
6/4/2021	L, 6-1	at MTG	Nick Bennett (1-1)	Nathan Kirby throws 3.0 scoreless innings in relief.
6/5/2015	W, 6-2 (10)	at BIR	Damien Magnifico (2-0)	In the final day of their 55-game road trip (54 games played), the Shuckers and Barons take a 2-2 game into the 10th before Biloxi erupts for five runs in the extra inning for the 6-2 victory.
6/5/2016	W, 4-2	at MTG	Brandon Woodruff (2-2)	Garrett Cooper starts a team-high 25-game on-base streak with a walk in h
6/5/2017	L, 4-2	at MIS	Daniel Tillman (2) Bubba Derby (2-1)	first at-bat in the second, but is retired in his final three plate appearances Mike Soroka holds Shuckers scoreless over eight innings, striking out nine
6/5/2018	W, 6-3	at PNS	Zack Brown (5-0)	For a second consecutive outing, Zack Brown sets a new career-high in
0/0/2010	,	ut i i i i	Nate Griep (20)	strikeouts, recording 11 K's against Pensacola.
6/5/2019	L, 5-1	at MIS	Drew Rasmussen (0-1)	Cooper Hummel drives in the lone run with a solo homer in the sixth.
6/5/2021	L, 7-6	at MTG	Jesus Castillo (0-1)	Brice Turang extends his hitting streak to 10 games with a single, Ryan Aguilar and Cam Devanney both homer and Biloxi scores two runs in the ninth but comes up short.
6/6/2015	W, 5-4 (14)	vs. MOB	Trevor Seidenberger (1-0)	In the first ever game played at MGM Park, the Biloxi Shuckers surrender 3-2 lead in the ninth inning to force extras. After allowing a run in the 14th to fall behind 4-3, Biloxi plates two runs in the bottom of the inning for the walk-off, with Nick Shaw singling home Brent Suter from second for the
6/6/2016	W 4.2	ot MTC	look Hador (2.4)	game-winner.
6/6/2016	W, 4-2	at MTG	Josh Hader (2-1)	In his final game at the Double-A level, Josh Hader strikes out eight in six innings for his second win of the season. The southpaw finishes his seaso in Biloxi with 73 punchouts in 57 innings with a 0.59 ERA.
6/6/2017	W, 7-1	at MIS	Angel Ventura (3-4)	Blake Allemand goes 4-for-4 with three doubles and three RBI.
6/6/2018	L, 5-1	at PNS	Kodi Medeiros (4-3)	Jake Gatewood hits his 11th homer of the season, the lone run for the Shucker
6/6/2019	W, 7-6	at MIS	Bowden Francis (2-4)	Biloxi draws seven walks Jake Gatewood hits his fifth home run of the year in
6/6/2021	W, 7-3	at MTG	Nate Griep (13) Zach Vennaro (1-0)	the third off Kyle Muller.  Ethan Small throws 5.2 scoreless innings and strikes out 8 before a rain delay Montgomery ties the game after the rain delay, but Tristen Lutz homers in the 8th to regain the lead for Biloxi.
6/7/2015	L, 4-2	vs. MOB	Hobbs Johnson (3-3)	
6/7/2016	L, 6-3	at MTG	Brooks Hall (2-1)	
6/7/2017	L, 5-4	at MIS	Josh Uhen (1-1)	Corbin Burnes strikes out seven over seven innings in second start since
6/7/2018	L, 3-2	at PNS	Trey Supak (0-2)	promotion from Carolina.  Pensacola scores all three runs in the first as Trey Supak tossed six inning
		164		2022 BILOXI SHUCKERS

				This Date in Shuckers History
<b>Date</b> 6/7/2019	Result W, 9-1	Opponent vs. PNS	Shuckers Decision(s) Alec Bettinger (4-4)	Notes Alec Bettinger allows a leadoff home run to Travis Blankenhorn but allows just one hit over the next 7.0 innings while striking out a career high 12
				batters After winning, the Shuckers are tied with Pensacola in the South Division after trailing by six games on May 16.
6/8/2015	W, 2-1	vs. MOB	Brooks Hall (6-3)	2. Total and adming by one games on may 16.
6/8/2016	W, 3-2	at MTG	Damien Magnifico (6) Stephen Kohlscheen (2-2)	Tristan Archer, Stephen Peterson, Tyler Spurlin, Daniel Tillman and Stephen Kohlscheen work the final 8.1 innings out of the bullpen in relief of Jorge Ortega.
6/8/2017	L, 1-0	at MIS	Javier Salas (0-1)	The combo allows just four hits and walks two while striking out seven.  Luis Ortiz tosses four shutout frames in his start, pushing his scoreless
6/8/2018	W, 5-3	at JAX	Brad Kuntz (2-2)	stretch to 10.2 innings.  Trailing 3-0 after five, Jake Hager launches a two-run homer in the sixth, and
			Nate Griep (21)	Corey Ray doubles in two in the eighth to give Biloxi a 5-3 comeback win.
6/8/2019	W, 5-2	vs. PNS	Johan Belisario (6-0) Luke Barker (8)	Trent grisham goes 1-for-2 with 3 walks Max McDowell's two RBI double in the eighth gives the Shuckers insurance runs to secure the win.
6/8/2021	L, 10-6	vs. MIS	Noah Zavolas (2-2)	Tyler Friis reaches base four times and Brice Turang homers, driving in three
6/9/2015	W, 7-5	vs. MOB	Hiram Burgos (3-0)	With a swipe of second in the sixth inning, Kyle Wren becomes the first
6/9/2016	L, 17-2	at MTG	Mike Strong (2) Wei-Chung Wang (2-3)	player in Shuckers history with 20 stolen bases in a season.  Rene Garcia becomes the first position player in Shuckers history to pitch
6/0/2017	W 6 2	vo IAV	Aaron Wilkaroon (F. 2)	when the catcher-turned-reliever works a perfect ninth inning.
6/9/2017	W, 6-2	vs. JAX	Aaron Wilkerson (5-2) Nick Ramirez (1)	Blake Allemand hits an inside-the-park home run on line drive to center in the third inning Nick Ramirez records his first career save.
6/9/2018	W, 6-3	at JAX	Cody Ponce (3-4)	Jake Hager homers twice, his third consecutive day with a homer including a go-ahead two-run homer in the sixth. Seven of the Shuckers nine hits go for extra bases.
6/9/2019	W, 8-0	vs. PNS	Luis Ortiz (2) Trey Supak (8-2)	Trey Supak allows two hits over seven scoreless innings Trent Grisham extends his on-base streak to 16 games with a hit-by-pitch in the third
6/9/2021	L, 5-4	vs. MIS	Leo Crawford (1-3)	Dillon Thomas records five RBI, going 3-for-4, 2B, HR, BB, R Lucas Erceg hits a three-run homer in the bottom of the ninth, but the Shuckers come up a run short.
6/10/2015	L, 4-3	vs. MOB	Brent Suter (3-2)	Tyrone Taylor's two-run homer in the seventh sees the outfielder become the first Biloxi player to homer in back-to-back games. Taylor sends one over the
6/10/2016	W, 2-1	vs. BIR	Stephen Peterson (5-0) Daniel Tillman (3)	fence in the fourth inning of June 9's victory over the BayBears.  Garrett Cooper plates the winning run in the eighth with an RBI single in his only at-bat.
6/10/2017	L, 5-2	vs. JAX	Jorge Lopez (3-5)	Jorge Lopez ties a season best with ten strikeouts over seven complete innings.
6/10/2018	W, 11-4	at JAX	Nick Ramirez (8-0)	Jake Hager homers for a fourth consecutive day, a three-run bomb as part of a five-run seventh to put the Shuckers in front It is the longest streak with homers on consecutive days in franchise history Lucas Erceg and Blake Allemand hit back-to-back home runs on back-to-back pitches in the ninth.
6/10/2019	W, 9-7	vs. PNS	Drew Rasmussen (1-1) Nate Griep (14)	Trent Grisham hits two home runs, one in the fifth and one in the sixth, and reaches base four of five times (2-for-3, 2 HR, 2 RBI, 2 R, 2 BB). Jake Gatewood drives in the go-ahead runs with a 2-RBI single in the bottom of
6/10/2021	L, 6-4	vs. MIS	Lucas Erceg (0-2)	Lucas Erceg opens for the Shuckers, tossing 2.0 innings and allowing two unearned runs Brice Turang scores three runs, going 2-3, 3B.
6/11/2015	L, 5-1	at MIS	Tyler Wagner (5-2)	
6/11/2016	W, 4-2	vs. BIR	Adrian Houser (3-5) Stephen Kohlscheen (5)	Gabriel Noriega homers and drives in three in his Biloxi debut The infielder began the year with the Mobile BayBears.
6/11/2017	L, 13-1	vs. JAX	Angel Ventura (3-5)	Shuckers pitching walks 11 batters Biloxi suffers their largest margin of defeat (12 runs) in the all-time series with Jumbo Shrimp.
6/11/2018	L, 6-5	vs. JAX	Nate Griep (0-1)	Jake Gatewood hits an inside-the-park home run in the fifth. Kodi Medeiros records his first professional hit, a grand slam in the fifth Peter O'Brien
				homers twice for JAX, tying the longest streak in Southern League history for homering on cosecutive days (6) Nate Griep loses his first game as Monte Harrison walks off the Shuckers with a three-run homer.
6/11/2019	W, 6-0	vs. PNS	Bowden Francis (3-4)	Bowden Francis strikes out six consecutive batters from the 1st through the 3rd He has 10 strikeouts through four innings and goes on to strikeout a
				career-high 12 batters in 6.0 innings of one-hit work Trent Grisham's on-base streak ends at 17 as he goes 0-4 The Shuckers sweep of Pensacola makes their magic number one to clinch the South Division.
6/11/2021 6/12/2015	W, 4-3 (10) W, 10-2	vs. MIS at MIS	Braden Webb (2-1) Jorge Lopez (4-2)	Cam Devanney hits a walk-off sac fly to give the Shuckers a win in extras.
6/12/2016	W, 6-5	vs. BIR	Stephen Peterson (6-0)	Garrett Cooper slugs two home runs for his second career multi-home run
			Daniel Tillman (4)	game, and first since his first professional game on 6/20/2013.
6/12/2017	W, 3-0	vs. JAX	Corbin Burnes (W, 1-0) Matt Ramsey (S, 15)	Burnes tosses six shutout innings allowing one hit for his first AA winMatt Ramsey collects his 15th save of the season.

Date 6/12/2018	Result L, 3-2	Opponent at JAX	Shuckers Decision(s) Trey Supak (L, 0-3)	Notes  After allowing three runs in the first, the Shuckers staff gives up just one hit
0/12/2010	L, J=2	al JAX	Trey Supak (L, 0-3)	for the rest of the game.
6/12/2019	L, 5-1	at JXN	Alec Bettinger (4-5)	Patrick Leonard extends his hitting streak to 14 games with a single in the first, tying Orlando Arcia for the longest hitting streak in franchise history.
6/12/2021	L, 3-0	vs. MIS	Ethan Small (1-2)	Ethan Small ties a franchise record with 12 strikeouts in 6.2 innings After going scoreless into the seventh, Small allows his only run of the game in th seventh, Iosing to Nolan Kingham, who goes 8.2 scoreless innings.
6/13/2015	W, 3-0	at MIS	Hobbs Johnson (4-3) Mike Strong (3)	
6/13/2016	L, 9-2	vs. BIR	Jorge Ortega (0-6)	
6/13/2017	W, 5-2	vs. JAX	Nick Ramirez (4-1)	Pitcher Nick Ramirez throws three scoreless innings and goes 2-for-2 with a grand slam in the 6th inning.
6/13/2018	W, 6-5	vs. MIS	Nate Griep (1-1)	Clint Coulter hits a pinch-hit bases-clearing triple to tie the game in the eighth Keston Hiura hits a walk-off homer as the first batter in the ninth.
6/13/2019	L, 5-4	at JXN	Cody Ponce (1-1)	Dylan File throws 5.0 one-hit innings in his Double-A debut Johan Belisari allows a go-ahead grand slam in the seventh before the teams trade runs in the 8th Despite the loss, the Shuckers clinch the first half South Division title with a Pensacola loss.
6/13/2021	L, 11-2 (7)	vs. MIS	Noah Zavolas (2-3)	After a 2 hour and 23 minute delay, the Shuckers and MBraves agree to pla a seven-inning game. The MBraves score two in the 4th, 3 in three in the 5t and three in the 7th.
6/14/2015	W, 9-0	at MIS	Brooks Hall (7-3)	A shutout over the Braves gives the Shuckers the first half division title.
6/14/2016	W, 6-4	vs. BIR	Stephen Peterson (7-0) Daniel Tillman (5)	
6/14/2017		at MOB		Game postponed due to rain
6/14/2018	L, 5-4 (10)	vs. MIS	Jon Olczak (3-2)	After tying the game in the eighth, Biloxi allows a run to score in the tenth and fails to drive in a runner in the bottom of the frame.
6/14/2019	L, 4-3	at JXN	Drew Rasmussen (1-2)	Holding on to a 2-1 lead going to the bottom of the sixth, Drew Rasmussen allows three runs in 0.2 inning as Biloxi drops their third straight.
6/15/2015	W, 2-1	at MIS	Brent Suter (4-2) Damien Magnifico (7)	Mississippi's Kevin Ahrens doubles home David Rohm with two outs in the bottom of the ninth to snap the Shuckers' streak of 30 consecutive innings without allowing a run.
6/15/2016 6/15/2017	L, 8-4	at JAX at MOB	Brandon Woodruff (2-3)	Game postponed due to rain
6/15/2018	W, 5-0	vs. MIS	Zack Brown (6-0)	Zack Brown takes a perfect game into the eighth, with a runner reaching on an error in right field. Brown takes a no-hitter until two outs in the ninth, whe Daniel Lockhart hits a shallow popfly to center that lands in front of Corey Ray for a double. Brown finishes the complete game shutout to clinch the South Division first half title Nick Ramirez replaces Jake Gatewood at first in the 1st when Gatewood is hit by a pitch In his final at bat with the Shuckers, Ramirez hits a three-run homer in the seventh.
6/15/2019 6/15/2021	L, 6-3 L, 8-6	at JXN at RCT	Cam Roegner (1-1) Leo Crawford (1-4)	Patrick Leonard's franchise-best 15-game hitting streak ends as he goes 0- Brooks Hall starts for the Shuckers and throws 2.0 innings Peyton Henry drives in three and Luis Castro going 3-4, HR, RBI Izzy Wilson hits a go- ahead 2R HR in the 7th for Rocket City.
6/16/2016	L, 3-1	at JAX	Adrian Houser (3-6)	
6/16/2017 6/16/2018	W, 2-1 (10)	at MOB vs. MIS	Daniel Reynolds (1-0)	Game postponed due to rain The game goes to extras scoreless Troy Stokes Jr. draws a bases-loaded
6/16/2019	W, 4-0	at JXN	Bowden Francis (4-4)	walk to walk it off for the Shuckers in the bottom of the tenth.  Bowden Francis strikes out 10 over 7.0 scoreless innings, allowing only 2 hits He Shuckers retire the final 22 batters in a row for their 12th shutout of the hours. Francis is grounded S. Ditcher of the Work.
6/16/2021	L, 3-0	at RCT	Nick Bennett (1-2)	of the year Francis is awarded SL Pitcher of the Week.  Biloxi strikes out 16 times, including 14 at the hands of Cooper Criswell.
6/17/2015	W, 6-2	vs. MTG	Jorge Lopez (5-2)	Tallio out to allow, moleculary 17 at the mande of cooper Ollowell.
6/17/2016	W, 4-1	at JAX	Gage Smith (1-0) Daniel Tillman (6)	In his only start of the season, Tristan Archer allows two hits and strikes out five in three innings.
6/17/2017	L, 2-1 (7)	at MOB	Aaron Wilkerson (5-3)	Shuckers play a game following three days of inclement weather.
	L, 6-3 (7)	at MOB	Jorge Lopez (3-6)	Mauricio Dubon swipes his league-leading 30th stolen base in 3rd inning.
6/17/2018 6/17/2019	L, 2-1	vs. MIS	Trey Supak (0-4)	Despite not allowing an earned run, Trey Supak takes a loss in his fourth straight sta On night one of the Southern League All-Star Festivities, the Shuckers host
6/17/2021	W, 9-1	at RCT	Andy Otero (1-0)	FanFest and the Home Run Derby at MGM ParkJamie Westbrook and Jeffrey Baez go to the final round where Baez claims the home run crown. Luis Castro goes 3-5, 2B, HR, 2 RBI, 2 R as he comes up a triple shy of th cycle David Fry and Tristen Lutz also homer as Lutz comes up a triple sh of the cycle as well.
		166		2022 BILOXI SHUCKERS

				This Date in Shuckers History
Date	Result	Opponent	Shuckers Decision(s)	Notes
6/18/2015	L, 11-5	vs. MTG	Hobbs Johnson (4-4)	
6/18/2017	W, 9-8 (8)	at MOB	Matt Ramsey (3-1)	Shuckers hit four home runs and tie a season-best with seven extra base hits.
	W, 2-1(7)	at Mobile	Javier Salas (1-1)	Blake Allemand doubles home the only run of the game in the final inning,
6/10/0010	7 2 Nauda		Trave Comple (0.4)	scoring Wendell Rijo.
6/18/2019	7-3 North		Trey Supak (0-1)	Southern League All-Star Game: Trey Supak gets the start for South Division
				and allows one run in the first Tucker Davidson comes out in the second and allows five runs Trent Grisham, Patrick Leonard, Weston Wilson and
				Luis Aviles Jr. all start for the South Division Johan Belisario, Luke Barker
				and Nate Griep all pitch scoreless outings out of the bullpen.
6/18/2021	W, 13-1	at RCT	Ethan Small (2-2)	In his final start with the Shuckers, Ethan Small throws seven scoreless
	,			innings, allowing just three hits and one walk while striking out nine Small
				gets plenty of support with Biloxi scoring two in the first and second and eight
				runs in the third For a second straight night, Luis Castro comes up a triple
				shy of the cycle, going 3-6, 2B, HR, 4 RBI, R Ryan Aguilar steals home.
6/19/2015	W, 11-10	vs. MTG	Damien Magnifico (3-0)	Nick Ramirez sets a team record with six RBI in the extra-inning walk-off,
				including the club's first ever grand slam in the eighth inning.
6/19/2016	L, 2-1 (7)	at JAX	Brandon Woodruff (2-4)	Needing a sweep in the doubleheader, and a loss by the Pensacola Blue
	W, 2-1 (7)	at JAX	Jorge Ortega (1-6)	Wahoos to the Mobile BayBears to clinch the division, the Shuckers drop the
0/40/0040			Stephen Kohlscheen (6)	opener to end their playoff bid in the first half.
6/19/2018				Eight Biloxi Shuckers appear in the Southern League All-Star Game at Regions Field in Birmingham as the South tops the North 9-5 Ten Shuckers
				are named to the team: RHP Zack Brown, RHP Thomas Jankins,
				RHP Jon Olczak, RHP Nate Griep, LHP Nick Ramirez, LHP Quintin
				Torres-Costa, OF Corey Ray, OF Troy Stokes Jr., INF Jake Hager and
				INF Jake Gatewood Gatewood is unable to participate (injury) and Nick
				Ramirez is promoted to Triple-A before the game. All eight Shuckers that
				attend the game participate. Torres-Costa is the winning pitcher. Corey Ray
				goes 2-for-5 with a double and two runs scored. Jake Hager has an RBI single.
6/19/2021		at RCT		The game is postponed due to rain
6/20/2015	W, 1-0 (15)	vs. MTG	Manny Barreda (1-0)	Just four days into his Double-A career, Victor Roache hits his first home run
6/20/2017				for a walk-off in the 15th inning.
6/20/2019	L, 11-6	vs. MIS	Nattino Diplan (1-1)	The 2017 Southern League All-Star Game is cancelled due to rain.  The M-Braves score 4 in the 5th and 5 in the 8th as the teams combine for 27 hits.
6/20/2021	L, 3-2 (7)	at RCT	Noah Zavolas (2-4)	Cam Devanney homers, one of three hits in the game, driving in both Reid
0/20/2021	2, 0 2 (1)	acres.	110411 2410140 (2-1)	Detmers strikes out 14 in 6.0 innings against Biloxi.
	L, 6-1 (7)		Leo Crawford (1-5)	Brice Turang homers, one of two hits for the Shuckers Brooks Hall exits in
				the second with an achilles injury that ends his season.
6/21/2015				With the first half finale being cancelled due to rain, the Biloxi Shuckers finish
				the first half of their inaugural season tied for the best record with the
0/04/0040				Chattanooga Lookouts at 43-25.
6/21/2016				Four Biloxi Shuckers appear in the Southern League All-Star Game in Pearl,
				as the South comes away with a 5-1 victory Seven Shuckers are voted into the game: RHP Tristan Archer, 1B Garrett Cooper, LHP Josh Hader, C Jacob
				Nottingham, LHP Stephen Peterson, OF Brett Phillips and OF Kyle Wren.
6/21/2018	L, 12-2	at CHA	Luis Ortiz (1-3)	Troy Stokes Jr. homers in the ninth to avoid the shutout as the Shuckers
				strikeout 15 times.
6/21/2019	W, 4-2	vs. MIS	Marcos Diplan (1-3)	Patrick Leonard hits a go-ahead three-run homer in the bottom of the 8th
			Devin Williams (1)	Devin Williams records his first Double-A save.
6/21/2021				Luis Castro is named the Double-A South Player of the Week
6/22/2017	W 7.0	vs. MIS	K- 4: M- 4-: (5.2)	Game postponed due to rain
6/22/2018	W, 7-2	at CHA	Kodi Medeiros (5-3)	After a two and a half hour rain delay, the Shuckers score four runs in the top of the fourth Wade Miley throws two innings and allows a run in a rehab appearance.
6/22/2019	W, 5-2	vs. MIS	Dylan File (1-0)	After hitting a three-run homer in his last at-bat the day before, Patrick
0/22/2010	, 0 2	10. 11110	Nate Griep (15)	Leonard hits a three-run homer in the first inning to put the Shuckers ahead
			rate onep (10)	for good Dylan File gets his first Double-A win.
6/22/2021		vs. MTG		The game is postponed due to rain.
6/23/2015				10 Biloxi Shuckers appear in the Southern League All-Star Game in
				Montgomery, but the South falls to the North, 9-0 12 Shuckers are named
				to the team: SS Orlando Arcia, RHP Jaye Chapman, RHP Brooks Hall,
				LHP Hobbs Johnson, RHP Jorge Lopez, RHP Damien Magnifico, 1B Nick
				Ramirez, OF Michael Reed, RHP Austin Ross, RHP Tyler Wagner, C Adam
610310040	1 20	NTO	Adrian Hauser (2.7)	Weisenburger and OF Kyle Wren.
6/23/2016	L, 3-2	vs. MTG	Adrian Houser (3-7)	Adrian Houser allows three runs in four innings in his final start of the season
				the right-hander will miss the remaider of the season after having Tommy John surgery.
				oom ongo.j.

<b>Date</b> 6/23/2017	Result W, 2-0 (7)	Opponent vs. MIS	Shuckers Decision(s) Corbin Burnes (2-0)	Notes  Corbin Burnes tosses seven shutout frames extending his Shuckers scoreles:
	W, 11-9 (8)	vs. MIS	Tayler Scott (4-4)	streak to 15.1 innings.  Shuckers starter Taylor Williams records shortest outing for a starting pitcher on the season (0.1 inning)Mississippi starter Max Fried is pulled after 0.2
				inningboth starters allow five earned runs in opening inning.
6/23/2018 6/23/2019	W, 5-2 L, 5-3	at CHA vs. MIS	Thomas Jankins (8-3) Trey Supak (8-3)	Luis Aviles Jr. gets his first Double-A RBI, a two-RBI double in the seventh. Trey Supak allows five runs in six innings, the first time since May 13 the rightly allowed more than three runs in a game Ryan Casteel hits two homers for the M-Braves.
6/23/2021	L, 4-3	vs. MTG	Nick Bennett (1-3)	All three runs for Biloxi score in the bottom of the ninth on a three-run home by Luis Castro.
6/24/2016	L, 10-9	vs. MTG	Gage Smith (1-1)	Both teams tally six runs in the first inning, with Montgomery collecting one hit, s walks and two batters hit by a pitch Javier Salas fails to make it out of the opening frame in his last start as a Shucker.
6/24/2017	L. 2-1	vs. MIS	Josh Uhen (1-2)	Johnny Davis records first four-hit game (four singles) and steals 20th base of the seasi
6/24/2018	W, 6-3	at CHA	Cody Ponce (4-4) Nate Griep (22)	Marcos Diplan throws five innings in his AA debut, allowing two unearned runs Max McDowell hits his first AA home run.
6/24/2019	L, 1-0	vs. MIS	Bowden Francis (4-5)	Bowden Francis allows a lead-off homer to Cristian Pache, the lone run he allows in a 1-0 defeat.
6/24/2021	L, 12-1	vs. MTG	Jesus Castillo (0-2)	Montgomery scores 10 runs in the top of the first The game is suspended after the end of the second and resumed the next day.
6/25/2015	L, 6-2	at JAX	Brent Suter (4-3)	With a run allowed in the fourth inning, Brent Suter's 19.2-scoreless inning streak comes to an end.
6/25/2016	W, 5-1	vs. MTG	Wei-Chung Wang (3-3)	After allowing a two-out double to Willy Adames in the first, Wei-Chung War does not allow a hit to the next 13 batters before a leadoff single in the sixth b Cade Gotta.
6/25/2017 6/25/2018	L, 7-3 (10) W, 4-2	vs. MIS at CHA	Matt Ramsey (3-2) Jon Olczak (4-2) Danny Reynolds (1)	Ronald Acuna Jr. hits a two-run home run, part of a four-run tenth inning for MIS Zack Brown has his scoreless inning streak end at 17.2 innings when he allows a run in the seventh, the longest streak by a Shuckers pitcher in
6/25/2019 6/25/2021	L, 8-3 L, 3-2 (8)	at PNS vs. MTG	Cameron Roegner (1-2) Braden Webb (2-2)	2018 The Shuckers plate two in the eighth to go ahead for good. Luis Aviles Jr. draws three walks and reaches base four times. After finishing their suspended game from the night before, the Shuckers tie the game at 2-2 in the sixth inning, sending a game scheduled for seven
6/26/2015	W, 7-3	at JAX	Tyler Wagner (6-2)	innings to extras A sacrifice fly scores the winning run for the Biscuits.  Orlando Arcia's RBI double in the fifth gives the young shortstop his 20th two- bagger of the season, becoming the first Shuckers player to reach the milestone
6/26/2016 6/26/2017	L, 5-3 L, 4-3 (11)	vs. MTG vs. MIS	Tristan Archer (2-3) Nick Ramirez (4-2)	Michael Choice caps a 20-game on-base streak going 0-for-4 with a walk,
6/26/2018	L, 5-4	at CHA	Miguel Sanchez (1-1)	the second longest on-base streak by a Shucker in 2017.  Dave Chavarria is ejected in the ninth. Biloxi rallies to tie the game with a
6/26/2019	W, 7-4	at PNS	Nate Griep (3-1)	three-run ninth, but falls on a Chris Paul RBI single.  Pensacola ties the game in the bottom of the eighth, but Max McDowell singles in a run in the top of the ninth before Luis Aviles Jr. adds on two with a double.
6/26/2021	L, 13-10	vs. MTG	Bubba Derby (0-1)	a double.  Montgomery jumps out to a 11-0 lead after 2 1/2 innings Biloxi mounts a rally to draw within three after six innings but ultimately falls by three runs The game takes 4 hours and 12 minutes, the longest nine-inning game in
6/27/2015	W, 4-1	at JAX	Jorge Lopez (6-2) Damien Magnifico (8)	Shuckers' history.  The Shuckers tag big-league rehabber Jose Fernandez for four runs in five innings, including Nick Ramirez's 10th homer of the season to become the first state of the season to be s
6/27/2016	L, 9-2	vs. MTG	Brandon Woodruff (2-5)	Biloxi player to reach double digits in the category.  Montgomery's Yonny Chirinos earns the win in his first Double-A start, allowing two runs in six innings.
6/27/2019 6/27/2021	W, 5-1 L, 6-5 (10)	at PNS vs. MTG	Dylan File (2-0) Braden Webb (2-3)	Dylan File allows one run in his 5.2 innings of work.  A Brice Turang RBI single gives Biloxi the lead in the bottom of the eight, bu
				the Biscuits tie the game in the ninth and win in ten innings The Shuckers are swept in a five-game series for the first time in franchise history The loss is the Shuckers' seventh straight, setting a new franchise record.
6/28/2015	W, 11-1	at JAX	Hobbs Johnson (5-4)	The Shuckers have their largest winning margin in an 11-1 victory to clinch the opening series of the second half.
6/28/2017	L, 3-1	at BIR	Corbin Burnes (2-1)	Corbin Burns allows a three-run single to Trey Michalczewski in the sixth inning, snapping the longest scoreless stretch of any pitcher on the season at 22.1 innings.
6/28/2018 6/28/2019	L, 9-4 L, 5-3	vs MOB at PNS	Wade Miley (1-2) Marcos Diplan (1-4)	Corey Ray hits an inside-the-park homer in the second inning.  Brian Navarreto's 2 RBI double in the 8th wins the game for Pensacola.

				THIS DATE IN SHUCKERS HISTORY			
Date	Result	Opponent	Shuckers Decision(s)	Notes			
6/29/2015	L, 12-1	at JAX	Brooks Hall (7-4)	The Shuckers suffer their worst loss of the year to close out the opening series of the second half.			
6/29/2016	L, 3-1	at BIR	Stephen Peterson (7-1)	All-Star Stephen Peterson's seven-game winning streak is snapped when the reliever allows two runs in the eighth inning.			
6/29/2017	W, 6-4	at BIR	Aaron Wilkerson (6-3) Matt Ramsey (17)	Shuckers tag Michael Kopech for four runs over three innings, saddling him with his fifth loss of the season.			
6/29/2018	L, 9-5	vs. MOB	Kodi Medieros (5-4)	Gabriel Noriega hits a grand slam in the sixth.			
6/29/2019	L, 5-1	at PNS	Bowden Francis (4-6)	Dillon Thomas drives in the only run of the game for the Shuckers in the sixth as Griffin Jax allows four hits in 6.0 innings.			
6/29/2021	L, 5-3	at PNS	Nick Bennett (1-4)	The Shuckers three-run rally in the ninth comes up short, their eighth straight loss.			
6/30/2016	W, 11-6	at BIR	Tristan Archer (3-3)	Nick Ramirez hits the first and only grand slam of the season for Biloxi in a five-run third. The slugging first baseman is responsible for the first two grand slams in team history.			
6/30/2017	W, 5-2	at BIR	Jon Perrin (3-0) Matt Ramsey (18)	Jon Perrin extends stretch of no earned runs allowed to 17.2 IP after four shutout innings in relief.			
6/30/2018	L, 8-3	vs. MOB	Thomas Jankins (8-4)	Brennon Lund hits a grand slam in the ninth, the first grand slam hit by an opponent at MGM Park.			
6/30/2019	L, 6-2	vs. MOB	Cameron Roegner (1-3)	Mobile scores six in the sevnth, including a grand slam by Zane Gurwitz.			
6/30/2020			-	officially cancelled due to the COVID-19 pandemic.			
6/30/2021	L, 4-3	at PNS	Jesus Castillo (0-3)	Tristen Lutz exits with a broken hand Biloxi drops their ninth consecutive game, setting the longest losing streak in franchise history and ending the month of June with a 5-20 record.			
7/1/2015	W, 2-1	vs. MIS	Mike Strong (3-0)				
7/1/2016	W, 3-1	at BIR	Gage Smith (2-1) Stephen Kohlscheen (7)	Jacob Nottingham smacks a two-run single in the 13th.			
7/1/2017		at BIR	. , ,	Game Postponed to 7/2 due to rain			
7/1/2018	W, 3-2	vs. MOB	Zack Brown (3-2)	Corey Ray hits a two-run homer in the fifth just as the rain starts to fall, suspending the game at 2-2 The game is completed on 7/3, with Zack Brown throwing four scoreless innings and Blake Allemand delivering a			
7/1/2019	W, 4-3 (11)	vs. MOB	Devin Williams (7-2)	go-ahead sac fly in the eighth.  Michael O'Neill ties the game in the bottom of the eighth with a single before			
7/1/2021	W, 3-0	at PNS	Andy Otero (2-0)	driving in the winning run in the 11th.  The Shuckers one-hit the Blue Wahoos behind five scoreless innings from			
			Braden Webb (2)	Andy Otero Lucas Erceg hits a two-run homer in the top of the ninth.			
7/2/2015	W, 4-1	vs. MIS	Jorge Lopez (7-2) Damien Magnifico (9)	Jorge Lopez wins his seventh consecutive decision with one run allowed over 7.2 innings of work.			
7/2/2016	L, 6-5	at BIR	Stephen Peterson (7-2)				
7/2/2017	W, 3-1 (7)	at BIR	Freddy Peralta (1-0) Nick Ramirez (2)	Freddy Peralta strikes out ten batters over five innings on a season-high 104 pitches in second start since promotion from High-A Carolina.			
	L, 10-4 (7)	at BIR	Luis Ortiz (3-4)				
7/2/2018 7/2/2019	W, 4-3	vs. MOB vs. MOB	Dylan File (3-0)	Game postponed due to rain and rescheduled for 8/14 Biloxi scores all four runs in the bottom of the fifth Devin Williams comes in			
7/2/2021	L, 7-4	at PNS	Zach Vennaro (1-1)	for a second straight night and locks down the save, striking out two.  Gabriel Garcia hits his first Double-A homerPensacola scores three in the			
7/3/2015	L. 4-3	vs. MIS	Mike Strong (3-1)	bottom of the eighth to break a 4-4 tie.			
7/3/2016	W, 4-1	at BIR	Brandon Woodruff (3-5)				
7/3/2017	W, 4-1 (12)	at BIR	Josh Uhen (2-2)	Javier Betancourt hits a go-ahead two-run triple in top of the 12th inning as			
			Matt Ramsey (19)	Shuckers play in front of the largest road crowd of the season (8,672).			
7/3/2018	W, 2-0 (7)	vs. MOB	Jon Olczak (5-2) Nate Griep (23)	Wade Miley spins 4.1 scoreless innings in a rehab start Blake Allemand homers as the Shuckers play in front of the largest crowd of the season at			
7/3/2019	L, 2-0	vs. MOB	Trey Supak (8-4)	MGM Park (5,779) Michael O'Neill breaks up a combined no-hitter with a leadoff single in the			
7/3/2021	L, 6-3	at PNS	Braden Webb (2-4)	9th Trey Supak takes the loss despite allowing just one run in 6.0 innings.  Brent Diaz hits a three-run homer in the top of the seventh to give the  Shuckers the lead, but Peyton Burdick hits a three-run homer of his own in			
7/4/2015	1 70	-LMTC	Decelo Hell (7.5)	the bottom of the inning to give Pensacola the victory.			
7/4/2015 7/4/2016	L, 7-2 W, 5-1	at MTG vs. JAX	Brooks Hall (7-5) Brooks Hall (2-1)	The Shuckers take out the Suns in front of the second-largest crowd of the season at MGM Park (5,821).			
7/4/2017 7/4/2018	L, 4-0 L, 2-0 (5)	vs. PNS at MIS	Aaron Wilkerson (6-4) Trey Supak (0-5)	Shuckers play in front of second largest crowd at MGM Park History (6,098). The field is soaked by a second rainstorm when the grounds crew is unable			
7/4/2019	W, 4-3 (10)	at MIS	Nate Griep (4-1) Marcos Diplan (1)	to put the tarp back on the field, ending the game after five innings.  Carrying a 3-0 lead into the 8th, the Shuckers see the M-Braves score two in the 8th and 1 in the 9th to send the game to extras. Bruce Caldwell's sac fly			
			s. ooo sipidii (1)	drives in the bonus runner in the 10th and Marcos Diplan gets his first AA save.			
2022 Bil	oxi Shuck	(ERS		169			

Opponents

<b>Date</b> 7/4/2021	<b>Result</b> L, 5-4 (10)	Opponent at PNS	Shuckers Decision(s) Robbie Hitt (0-1)	Notes  Jesus Lujano goes 4-5 and Alexander Palma drives in three as the Shucker rally from 3-0 down to force extras After scoring a run in the top of the 10th.
7/5/2015	W, 10-9	at MTG	Mike Strong (4-1)	Pensacola scores two and wins on a walk-off walk to force in a run. Biloxi surrenders seven runs in the seventh inning to fall behind 9-7, but rally
			Damien Magnifico (10)	with two runs in the eighth, and add another in the ninth to come away with the victory Damien Magnifico becomes the first reliever to reach 10 saves
7/5/2016	L, 4-1	vs. JAX	Taylor Jungmann (0-1)	In his first start at the Double-A level since 2014, Taylor Jungmann allows two runs (one earned) in five innings in the losing effort Garrett Cooper's team-record 25-game on-base, and team-high 12-game hitting streaks come!
				an end with an 0-for-4 night.
7/5/2017	W, 6-4	vs. PNS	Jorge Lopez (4-6) Matt Ramsey (20)	
7/5/2018	L, 4-1	at MIS	Luis Ortiz (1-4)	
7/5/2019	W, 3-0	at MIS	Johan Belisario (7-0) Cody Ponce (1)	Drew Rasmussen gets the start and allows just one hit over three innings  Johan Belisario tosses five innings and allows just two hits Cody Ponce picks up his first save since 8/26/15.
7/6/2015	L, 5-1	at MTG	Tyler Wagner (6-3)	pioko up nio niot suve since o/20/10.
7/6/2016	L, 3-1	vs. JAX	Wei-Chung Wang (3-4)	
7/6/2017	L, 2-0	vs. PNS	Jon Perrin (3-1)	
7/6/2018	W, 7-4	at MIS	Kodi Medeiros (6-4)	Kodi Medeiros pitches seven innings, tying a career high Luis Aviles Jr.
			Nate Griep (24)	drives in three runs for the Shuckers.
7/6/2019	W, 3-1	at MIS	Tyler Spurlin (1-0)	Alec Bettinger tosses seven shutout innings, allowing just three hits while strikin out 10 He does not qualify for the decision when the M-Braves tie the game in
				the bottom of the 8th Cooper Hummel's triple in the 9th puts Biloxi in front.
7/6/2021	L, 5-2	vs. BIR	Jesus Castillo (0-4)	Biloxi turns four double plays
7/7/2015	L, 10-7	at MTG	Johnny Hellweg (0-1)	Rehabber Johnny Hellweg allows five runs (two earned) in 2.1 innings.
7/7/2016	L, 9-1	vs. JAX	Jorge Ortega (1-7)	
7/7/2017	L, 3-1	vs. PNS	Freddy Peralta (1-1)	
7/7/2018	L, 3-2	at MIS	Thomas Jankins (8-5)	Wade Miley tosses four perfect innings in his last rehab start for the Shuckers
7/7/2019	L, 10-1	at MIS	Dylan File (3-1)	Dylan File pitches less than five innings and allows more than three runs for the only time in the 2019 season.
7/7/2021	W, 5-1	vs. BIR	Andy Otero (3-0)	Andy Otero throws a season-high six innings and strikes out eight Leo
			Leo Crawford (1)	Crawford throws three innings to record his first career save.
7/8/2015	L, 1-0	at MTG	Jorge Lopez (7-3)	Jorge Lopez's seven-game winning streak is snapped despite allowing just one run over 6.2 innings.
7/8/2016	L, 4-2	vs. JAX	Brandon Woodruff (3-6)	After allowing an unearned run to cross the plate in the first, Brandon Woodru allows just three base runners in his remaining four innings.
7/8/2017	W, 11-6	vs. PNS	Jorge Lopez (5-6)	Trailing 6-4, Shuckers score seven runs (one earned) in the 8th inning stemming from two Pensacola errors.
7/8/2018	W, 5-1	vs. JXN	Danny Reyonlds (2-0)	Marcos Diplan throws six scoreless and strikes out ten batters Troy Stoke Jr. extends his on-base streak to 16 games with an eighth-inning triple.
7/8/2019	W, 4-3	at MIS	Trey Supak (9-4) Marcos Diplan (2)	Trey Supak doubles in the 7th, his third straight game with a hit, while also throwing seven innings and allowing one run on two hits.
7/8/2021	L, 12-2	vs. BIR	Bubba Derby (0-2)	Birmingham scores five in the second and seven in the fifth Bubba Derby charged with 11 runs in 4.0+ innnings.
7/9/2015	W, 6-4	at TNS	Hobbs Johnson (6-4) Damien Magnifico (11)	Orlando Arcia collects three hits, including two doubles, and drives in three to help snap Biloxi's three-game losing streak.
7/9/2016	L, 4-2	at PNS	Angel Ventura (0-1)	In his first Double-A start, Angel Ventura allows four runs in six innings.
7/9/2017	L, 1-0 (11)	at JAX	Javier Salas (1-2)	Corbin Burnes tosses seven shutout innings, striking out six For his effort he earns Southern League Pitcher of the Week for 7/3-7/10.
7/9/2018	W, 12-2	vs. JXN	Zack Brown (8-0)	Biloxi ties their largest margin of victory of the season Corey Ray records five RBI Five Shuckers record multi-hit games.
7/9/2019	L, 7-4	at MIS	Cody Ponce (1-2)	A three-run seventh vaults the M-Braves over Biloxi. Patrick Leonard reaches base four times, going 2-2 with two walks.
7/9/2021	L, 5-2	vs. BIR	Noah Zavolas (2-5)	Biloxi commits three errors in the loss.
7/10/2015	W, 6-4	at TNS	Brent Suter (5-3)	Orlando Arcia's second hit of the game in the eighth inning gives the young
			Damien Magnifico (12)	shorstop 100 hits on the season, becoming the first Biloxi player to reach the triple digit mark for hits.
7/10/2016	L, 4-3	at PNS	Stephen Kohlscheen (2-3)	Taylor Jungmann sets a career-high with 12 strikeouts Johnny Davis cracks h first career home run in a pinch-hit role in the top of the ninth to tie the game at 3-3.
7/10/2017	W, 8-4	at JAX	Aaron Wilkerson (7-4)	Michael Choice becomes second player in Shuckers history to hit three home runs in one game. He goes 4-for-4 with 3 HR's, 2B, 4 RBI & 14 total bases.
7/10/2018	L, 6-1	vs. JXN	Trey Supak (0-6)	Corey Ray homers in the sixth, one of just three hits in the game.
7/10/2010	W, 6-5	vs. BIR	J.T. Hintzen (2-0)	Biloxi and Birmingham each score two in the eight and Luis Castro wins it in the ninth with a walk-off RBI single, the first walk-off of the year for the Shuckers.
		170		2022 Bij oxi Shuckers

				This Date in Shuckers History
Date	Result	Opponent	Shuckers Decision(s)	Notes
7/11/2015	L, 6-1	at TNS	Tyler Wagner (6-4)	
7/11/2016	W, 3-1	at PNS	Wei-Chung Wang (4-4) Tayler Scott (1)	The Shuckers snap their season-high six-game losing streak.
7/11/2017	L, 4-3	at JAX	Tayler Scott (4-5)	Michael Choice hits a home run in the 4th inning, his fourth in two days and 8th on the season.
7/11/2018	W, 8-3	vs. JXN	Cody Ponce (5-4)	Corey Ray becomes the first Shuckers player to homer three times at MGM Park Ray homers in the first, third and sixth, claiming 12 total bases.
7/11/2019	W, 6-2	vs. CHA	Cameron Roegner (2-3)	Biloxi scores all six runs in the fifth, sending 10 men to the plate Cooper Hummel's three run homer is the big blow Corey Ray goes 2-for-5 with a stolen base in his first game back with Biloxi following an injury.
7/11/2021	W, 6-3	vs. BIR	Jesus Castillo (1-4) Matt Hardy (2)	Biloxi erases an early 3-0 hole with a three-run bottom of the second. The Shuckers take the lead for good in the bottom of the 3rd on a David Fry double
7/12/2015	L, 8-2	at TNS	Johnny Hellweg (0-2)	·
7/12/2016	L, 9-0	at PNS	Jorge Ortega (1-8)	
7/12/2017	L, 3-2	at JAX	Nick Ramirez (4-3)	Dustin Houle hits his first home run of the season, a go-ahead two-run shot in the eighth inning Biloxi allows a game-tying run in the 8th and walk-off run in the 10th.
7/12/2018	L, 4-3	at JAX	Jon Perrin (0-1)	Troy Stokes Jr. extends his on-base streak to 20 games with a homer in the sixth, going 2-for-4 with a homer and a double.
7/12/2019	W, 4-3	vs. CHA	Johan Belisario (8-0) Nate Griep (16)	The Shuckers and Lookouts are suspended in the top of the 4th due to rain from Hurricane Barry. When the game is resumed on July 15, Cooper Hummel hits a two-run homer in the bottom of the 4th, and Patrick Leonard's solo
7/13/2015	W, 9-2	at TNS	Jorge Lopez (8-3)	our noips the orthoxers prevail.
7/13/2016	W, 1-0	at PNS	Brandon Woodruff (4-6)	Brandon Woodruff ties a career-high with ten strikeouts in seven innings.
7/13/2017	L, 4-1	vs. BIR	Luis Ortiz (3-5)	Birmingham Manager Julio Vinas is ejected in the 9th inning, marking the second straight game the opposing manager was ejected.
7/13/2018	W, 8-6	at JAX	Thomas Jankins (9-5)	Biloxi hits four home runs, including back-to-back homers by Jake Gatewood
1710/2010	.,, 0 0	u. 07 01	Jon Olczak (1)	and Lucas Erceg in a five-run sixth inning Keston Hiura is perfect at the dish, going 4-for-4 with a homer, two RBI and a hit by pitch.
7/13/2019		vs. CHA	Postponed due to Hurricane	
7/13/2021	L, 7-2	at MTG	J.T. Hintzen (2-1)	Cam Devanney goes 2-3, 2B, HR, 2 RBI, BB Niko Hulsizer hits a grand slam for Montgomery in the bottom of the sixth.
7/14/2016	W, 3-2	vs. BIR	Tayler Scott (1-0)	Biloxi's one-run victory secures manager Mike Guerrero's 1,000th career victory.
7/14/2017	L, 3-1	vs. BIR	Jon Perrin (3-2)	Clint Coulter goes 3-for-4 and hits a home run off Michael Kopech in the 4th
7/14/2018	L, 7-4	at JAX	Marcos Diplan (0-1)	Marcos Diplan collects his first professional hit, a two-RBI double.
7/14/2019		vs. CHA	Postponed due to Hurricane	•
7/14/2021	L, 12-3	at MTG	Zach Vennaro (1-2)	Garrett Mitchell leads off the game with his first Double-A home run The Biscuits pull away with a six-run sixth.
7/15/2015	L, 6-5	vs. CHA	Damien Magnifico (3-1)	
7/15/2016	W, 4-3	vs. BIR	Stephen Peterson (8-2) Stephen Kohlscheen (10)	Parker Bereberet slugs a two-run homer in the eighth to give the Shuckers the late lead.
7/15/2017	W, 6-1	vs. BIR	Corbin Burnes (3-1)	Jacob Nottingham enjoys the only four RBI night of the season going 2-for-2 with a three-run home run in the fifth inning.
7/15/2018	W, 6-4	at JAX	Zack Brown (9-0)	Zack Brown records his first professional hit, an RBI single in the fourth.  Despite walking five batters, Brown allows just one hit over six shutout innings Corey Ray steals a career high four bases.
7/15/2019	W, 6-2 (7)	vs. CHA	Dylan File (4-1)	Dylan File allows two runs in six innings The Shuckers score five runs in the bottom of the 6th.
7/15/2021	L, 5-4	at MTG	Braden Webb (2-5)	Mitch Longo goes 4-4 Ruben Cardenas hits a walk off homer for the Biscuits
7/16/2015	W, 3-0	vs. CHA	Derek Eitel (1-1) Mike Strong (4)	Big-league rehabber Wily Peralta strikes out three in 3.1 innings of work in his start.
7/16/2016	L, 9-1	vs. BIR	Wei-Chung Wang (4-5)	
7/16/2017	L, 6-5	vs. BIR	Tayler Scott (4-6)	Tyrone Taylor and Johnny Davis both cap their respective hitting streaks at seven games.
7/16/2018	W, 8-3	at JAX	Trey Supak (1-6) Jon Perrin (1)	In his ninth Double-A start, Trey Supak gets his first Double-A win, allowing two earned runs in five innings Jon Pernin throws four innings to get the save.
7/16/2019	W, 8-0 (7)	vs. CHA	Trey Supak (10-4)	Trey Supak takes a no-hitter to two outs in the 7th in Game One of a double header before Jose Siri breaks it up with a single Supak still finishes off the complete game shutout, the first complete game of his career.
	W, 4-1 (7)	vs. CHA	Bowden Francis (5-6) Marcos Diplan (3)	The Shuckers sweep the doubleheader behind five innings of one-run work from Bowden Francis.
7/16/2021	L, 9-8 (11)	at MTG	Matt Hardy (1-2)	Trailing 8-1 heading into the seventh, Biloxi scores one in the seventh and six in the 8th to send the game to extras Montgomery walks off Biloxi for a second straight night on a throwing error.
7/17/2015	L, 6-5	vs. CHA	Jed Bradley (0-1)	
7/17/2016	L, 6-0	vs. BIR	Jorge Ortega (1-9)	
2022 Pi	OYI SHIIC	/ED0		171

Opponents

<b>Date</b> 7/17/2017	Result W, 8-2	Opponent vs. BIR	Shuckers Decision(s) Aaron Wilkerson (8-4)	Notes Freddy Peralta allows one hit over four shutout innings of relief, earning firs
7/47/0004		- MTO	Freddy Peralta (1)	save of the season.
7/17/2021 7/18/2015	L, 5-3	at. MTG vs. CHA	Tyler Wagner (6-5)	Game postponed due to rain, doubleheader scheduled for 7/18 With an RBI groundout in the ninth inning, Orlando Arcia becomes the first Biloxi player to reach 50 RBI in a season.
7/18/2016	L, 2-0	vs. BIR	Tayler Scott (1-1)	Brooks Hall carries a no-hitter into the sixth before Keenyn Walker breaks up the bid with a single to right.
7/18/2018		vs. TNS		The game is postponed to 7/19 due to rain.
7/18/2019	W, 7-3	at MOB	Cameron Roegner (3-3) Devin Williams (3)	Biloxi scores all seven runs between the 6th & 7th C.J. Hinojosa goes 2-for- with a home run, raising his batting average for July to .410.
7/18/2021	L, 2-1 (7)	at. MTG	Jesus Castillo (1-5)	The game is delayed 35 minutes after Montgomery's Dalton Moats sustains a fractured leg in the sixth Chad Spanberger's fifth inning homer is the only rur of the game.
	L, 5-6 (7)	at. MTG	Matt Hardy (1-3)	Biloxi scores three runs in the first, but after the top of second, the game is suspended due to rain and resumed in Biloxi When the game is picked up at MGM Park on 7/27, Biloxi takes a 5-2 lead into the bottom of the seventh inning, but Montgomery scores four runs, including the winning run on a dropped infield pop up to win in walk-off fashion at MGM Park it is the 11th straight loss to the Biscuits for Biloxi and goes down as their second sweep b the Biscuits on the season.
7/19/2017	L, 3-2	at MIS	Quintin Torres-Costa (0-1)	Mike Soroka strikes out a season-high 12 Biloxi hittersShuckers tie a season worst with 16 strikeouts.
7/19/2018	W, 2-1 (7)	vs. TNS	Nate Griep (2-1)	Jake Gatewood hits a two-run homer in the bottom of the seventh, his 17th of the season, giving him the most homers in a single season in Shuckers histor. There is a two hour rain delay between Game One and Game Two of a doubleheader.
7/19/2018	W, 4-1 (7)	vs. TNS	Kodi Medeiros (7-4) Jon Olczak (2)	Luis Aviles Jr. hits an inside-the-park home run in the second Corey Ray hif his 17th homer of the season in the third Jake Gatewood homers in the sixt the 100th home run of the season for Biloxi and his 18th of the year.
7/19/2019	W, 12-7	at MOB	Marcos Diplan (2-4)	Every Shuckers batter reaches base in the longest nine-inning game of the season, lasting 4:02 Dillon Thomas records five RBI, going 3-for-5 with a hor run Luis Aviles Jr. leaves the game in the 6th, his first game since 7/7.
7/20/2015	L, 4-0	vs. MOB	Jorge Lopez (8-4)	
7/20/2016	L, 6-4	at PNS	Angel Ventura (0-2)	
7/20/2017 7/20/2018	L, 5-4 (12) W, 8-2	at MIS vs. TNS	Jorge Lopez (5-7) Cody Ponce (6-4)	Mississippi scores in the bottom of the 12th, walking off for the second straight nig Biloxi scores three runs in the 7th and and five in the 8th Corey Ray goes 3-for-4 with an inside-the-park home run, coming up a triple shy of the cycle
7/20/2019	W, 12-3	at MOB	Dylan File (5-1)	Bruce Caldwell and Dillon Thomas both homer in a five-run third inning Caldwell finishes with 4 RBI Dylan File tosses 7.0 innings.
7/20/2021	W, 1-0	at MIS	Noah Zavolas (3-5)	Noah Zavolas throws 7.0 scoreless innings Biloxi's only run comes on a Mitch Longo sac fly Justin Topa throws a perfect inning on Major League reha
7/21/2015	W, 5-4	vs. MOB	Jacob Barnes (2-4)	
7/21/2016	L, 3-0	at PNS at MIS	Taylor Jungmann (0-2)	
7/21/2017 7/21/2018	L, 6-4 W, 4-1	vs. TNS	Corbin Burnes (3-2) Marcos Diplan (1-1) Nate Griep (25)	Trent Grisham homers for the second straight game Marcos Diplan allow just one run in 6.2 innings to pick up his first Double-A win.
7/21/2019	W, 8-5 (10)	at MOB	Nate Griep (5-1)	In the last game at Hank Aaron Stadium for Biloxi, the Shuckers score threruns in the 10th to set a new franchise record with their 9th straight win.
7/21/2021	W, 14-3	at MIS	Bubba Derby (1-2)	Chad Spanberger goes 5-for-6 with three home runs and a franchise-recon 9 RBI He becomes the fourth player with five hits in a game and the fourt player with three homers in a game Biloxi also ties a franchise record with 20 hits.
7/22/2015	L, 6-4	at PNS	Johnny Hellweg (0-3)	
7/22/2016	W, 3-2	at PNS	Wei-Chung Wang (5-5) Stephen Kohlscheen (11)	
7/22/2017 season.	L, 8-0	at MIS	Freddy Peralta (1-2)	Shuckers tally seven hits, all singles, in their tenth shutout loss of the
7/22/2018	W, 7-5	vs. TNS	Brad Kuntz (3-2)	Zack Brown exits in the fourth after twisting his ankle Trailing 5-1 going in the eighth, Biloxi scores four runs in the frame, including Jake Gatewood's 19th homer of the year to tie the game Troy Stokes Jr. hits a walk-off two run homer in the ninth to give the Shuckers a sweep of Tennessee.
7/22/2019	W, 3-2	at JAX	Trey Supak (11-4) Devin Williams (4)	In his last appearance with the Shuckers, Trey Supak throws 5.2 innings at allows two runs Biloxi wins their franchise-record 10th straight game.
7/22/2021	W, 5-4	at MIS	Robbie Hitt (1-1) Matt Hardy (6)	Brice Turang and Ryan Aguilar both hit two run homersNick Bennett doesn't allow a hit over 4.1 innings but walks six batters.
7/23/2015 7/23/2016	L, 2-1 L, 7-3	at PNS at PNS	Brooks Hall (7-6) Brooks Hall (3-2)	
<b>3</b> :		172		2022 Biloxi Shuckers

				THIS DATE IN SHUCKERS HISTORY
Date 7/23/2017	Result W, 7-0	Opponent at MIS	Shuckers Decision(s) Aaron Wilkerson (9-4)	Notes  Aaron Wilkerson throws the first nine-inning complete game in Shuckers
112012011	vv, r-0	at wild	Adion Wilkerson (5-4)	history, striking out seven, to end longest road losing streak of the season (6 games) Javier Betancourt hits a grand slam.
7/23/2018	L, 2-1	at JXN	Jon Olczak (5-3)	Trey Supak ties a career-high with eight innings, allowing just one unearned run. Marty Herum hits a walk-off single in the ninth.
7/23/2019	L, 2-0	at JAX	Cameron Roegner (3-4)	The game goes into a rain delay with runners on 1st & 2nd and one out in the top of the ninth When the game is resumed, Tommy Eveld strikes out two to
7/23/2021	W, 4-2	at MIS	Braden Webb (3-5) Zach Vennaro (1)	save the game for Jacksonville.  Alexander Palma hits a pinch-hit, go-ahead 2 RBI single in the ninth to give  Biloxi a lead late and the victory.
7/24/2015	W, 3-2	at PNS	Tyler Wagner (7-5) Mike Strong (5)	Tyler Wagner sets a career-high with 11 strikeouts in seven innings.
7/24/2016	W, 1-0	at PNS	Brandon Woodruff (5-6) Stephen Kohlscheen (12)	In his first game back since the death of his brother, Brandon Woodruff dominates the Blue Wahoos with six shutout innings and nine strikeouts. On top of that, the pitcher provides the only offense in the game with his first career home run with two outs in the third.
7/24/2017				Aaron Wilkerson earns Southern League Pitchers of the Week following his complete game shutout. Week totals: 2-0, 14 IP, 1.29 ERA
7/24/2018	W, 7-3	at JXN	Luis Ortiz (2-4)	Corey Ray hits a home run on the third pitch of the game, his 20th homer of the season. Ray becomes the first player in Minor League Baseball to have 20+ home runs and 20+ stolen bases in 2018 Jake Gatewood exits in the 8th inning with what would later be revealed as a torn ACL.
7/24/2019		at JAX	Game Postpostponed	
7/24/2021	W, 13-1	at MIS	Jesus Castillo (2-5)	The top three in the lineup; Garrett Mitchell (4), Brice Turang (3) & David Fry (3) drive in 10 of the Shuckers 13 runs.
7/25/2015	W, 4-2	at PNS	Hobbs Johnson (7-4) Yhonathan Barrios (1)	
7/25/2017	W, 5-4	at PNS	Luis Ortiz (4-5)	Luis Ortiz works longest outing of the season, tossing seven innings and striking out seven without a walk.
7/25/2018 7/25/2019	L, 3-0 W, 6-1 (7)	at JXN at JAX	Kodi Medeiros (7-5) Alec Bettinger (5-5)	Corey Ray goes 2-for-4 with a double, recording two of the Shuckers four hits.  Alec Bettinger throws the first complete game of his career, allowing one run in  7.0 innings while striking out nine, retiring 13 of the final 14 batters.
	L, 3-1 (7)	at JAX	Tyler Spurlin (1-1)	Jake Gatewood homers as a pinch hitter in the top of the seventh.
7/25/2021	W, 4-3	at MIS	Robbie Hitt (2-1) Matt Hardy (5)	Alexander Palma drives in two runs in the top of the eighth to help the Shuckers seal a six-game sweep of the M-Braves.
7/26/2015 7/26/2016	W, 10-2 W, 2-0	at PNS at MOB	Jorge Lopez (9-4) Angel Ventura (1-2)	
7/26/2017	L, 4-1	at PNS	Stephen Kohlscheen (13) Nick Ramirez (4-4)	In Design works his first approlace start of the appears completing six insigns
7/26/2018	L, 9-5	at JXN	Thomas Jankins (9-6)	Jon Perrin works his first scoreless start of the season completing six innings and striking out five.  After scoring three runs in the top of the first inning, the Shuckers see Jackson
				score seven unanswered runs.
7/26/2019	W, 3-1	at JAX	Dylan File (6-1) Nate Griep (17)	Max McDowell is robbed of a home run in the bottom of the 2nd by Stone Garrett, a play that is rated #1 on 'Sportscenter' that night Dylan File throws 6.0 scoreless innings All three runs for Biloxi top of the seventh
7/27/2016	L, 2-1	at MOB	Stephen Peterson (8-3)	
7/27/2017	L, 5-1	at PNS	Corbin Burnes (3-3)	Corbin Burnes struggles through shortest start of the season allowing four runs on five hits over two innings.
7/27/2018	W, 15-7	at JXN	Jon Olczak (6-3)	Jackson and Biloxi go to the eighth inning tied at four Luis Aviles Jr. hits a two-run homer to break the tie In the ninth, Biloxi sends 14 batters to the plate, including four walks, three hit by pitch and two home runs, scoring nine runs. Corey Ray hits a grand slam in the ninth off catcher turned reliever Jose Queliz.
7/27/2019	W, 3-2	vs. JXN	Marcos Diplan (3-4)	Jake Gatewood hits a walk-off two-run homer to become the franchise leader in home runs with 32.
7/27/2021	W, 5-4 (7)	vs. MTG	Carlos Luna (1-0) Zach Vennaro (2)	After losing the completion of 7/18 game, Carlos Luna makes his Double-A debut and allows one run in five innings Chad Spanberger and Cam Devanney both drive in two in the win, snapping an 11-game losing streak to the Biscuits.
7/28/2015	L, 7-5	vs. JXN	Johnny Hellweg (0-4)	
7/28/2016	W, 2-1	vs. MOB	Wei-Chung Wang (6-5) Stephen Kohlscheen (14)	
7/28/2017	L, 4-3	at PNS	Freddy Peralta (1-3)	Reds top prospect Nick Senzel goes 4-for-4 with two RBI falling a double shy of the cycle.
7/28/2018	W, 9-6	at PNS	Trey Supak (2-6) Nate Griep (27)	Trey Supak gets his first professional hits, going 2-for-3 at the plate while also pitching five innings Troy Stokes Jr. homers twice for Biloxi, part of a four homer night for the Shuckers.
2022 D	1 OVI C	KEDO		170
2022 Bl	LOXI SHUC	KERS		173

Date	Result	Opponent	Shuckers Decision(s)	Notes
7/28/2019	L, 3-1	vs. JXN	Cody Ponce (1-3)	Drew Ellis' two-run homer in the ninth downs Biloxi.
7/28/2021	L, 13-5	vs. MTG	Lucas Erceg (0-3)	Niko Hulsizer hits a grand slam in 1st & the Biscuits steal seven bases
7/29/2015	L, 3-2	vs. JXN	Brooks Hall (7-7)	
7/29/2016	L, 1-0	vs. MOB	Tristan Archer (3-4)	
7/29/2017	W, 2-1 (10)	at PNS	Josh Uhen (3-2)	Jacob Nottingham scores game-winning run in the top of the tenth with an RBI sac-fly.
7/29/2018	W, 4-3	at PNS	Luis Ortiz (3-4)	Trey Supak is named the Southern League Pitcher of the Week In his last
			Danny Reynolds (2)	start for the Biloxi Shuckers, Luis Ortiz tossed six innings, allowing one run
			• • • • • • • • • • • • • • • • • • • •	on just two hits He is traded to the Orioles on 7/31 as part of a trade for
				Jonathan Schoop.
7/29/2019	L, 5-1	vs. JXN	Johan Belisario (8-1)	In a bizarre sequence in the sixth, Johan Belisario is ejected after arguing a home
			, ,	run hit by Mark Karaviotis The umpires confere and the home run is ruled a foul
				ball As Daniel Brown comes to enter the game, a light at MGM Park goes out,
				causing another delay All told, the delay lasts 46 minutes.
7/29/2021	W, 8-3	vs. MTG	Jesus Castillo (3-5)	Mitch Longo has a career-high 5 RBI including a go-ahead three-run homer in
			, ,	the sixth.
7/30/2016	L, 5-4	vs. MOB	Jorge Lopez (0-1)	In his first start with Biloxi, Jorge Lopez allows two runs in five innings in the
	-,		9()	loss.
7/30/2017	W, 4-3	vs. JAX	Quintin Torres-Costa (1-1)	Troy Stokes Jr. hits first home run with the Shuckers following promotion
1700/2017	11, 40	vo. 0/ 0/	Jorge Lopez (2)	from the Carolina Mudcats on 7/27.
7/30/2018	L, 6-3	at PNS	Jon Perrin (0-2)	On his 25th birthday, Clint Coulter hits a home run in the ninth inning.
7/30/2019	L, 5-3	vs. JXN	Alec Bettinger (5-6)	Alec Bettinger allows three home runs in six innings of work.
7/30/2019	L, 5-3 W, 4-1 (7)	vs. MTG	Justin Bullock (1-0)	Justin Bullock makes his Double-A debut and throws six innings, allowing just
110012021	vv, <del>-</del> -1 (1)	vo. IVI I G	Matt Hardy (6)	one run on three hits and seven strikeouts Matt Hardy records a save in his
			matt riardy (0)	fourth consecutive outing and five in his last seven outings.
7/30/2021	W 3_1 /7\	vs. MTG	LT Hintzon (2.1)	Biloxi scores all three runs in the bottom of the first Shuckers' pitchers allow
113012021	W, 3-1 (7)	va. IVI I U	J.T. Hintzen (3-1) Peter Strzelecki (1)	just five hits Biloxi takes the series against Montgomery with the win.
7/24/2015	M = 0 (7)	IVN	Peter Strzelecki (1)	,
7/31/2015	W, 5-0 (7)	vs. JXN	Tyler Wagner (8-5)	Tyler Wagner takes a no-hitter into the sixth inning before giving up a leadoff
				single to Tyler Bortnick. That single would be the lone hit allowed by the
				Las Vegas native, as the right-hander tosses a complete game shutout in the
	144 5 0 (7)	13/41		doubleheader opener.
	W, 5-3 (7)	vs. JXN	Jacob Barnes (3-4)	
			Yhonathan Barrios (2)	
7/31/2016	L, 5-2	at JAX	Angel Ventura (1-3)	The Shuckers finish off their worst month in team history with an 11-18
				record.
7/31/2017	W, 3-2	vs. JAX	Jon Perrin (4-2)	Neither pitching staff allows a walk during the game.
7/31/2018	L, 3-2	at PNS	Thomas Jankins (9-7)	Cam Roegner makes his Double-A debut, but pitches just one inning before
				the rain suspends the Shuckers and Blue Wahoos When the game is
				resumed on 8/1, Thomas Jankins pitches 7.1 innings and allows a two-run
				walk-off homer to Aristides Aquino.
7/31/2019	W, 6-2	vs. JXN	Dylan File (7-1)	Behind six scoreless innings from Dylan File, the Shuckers get their 20th win
				July, setting a new franchise record for wins in a month (20-8).
7/31/2021	L, 6-4	vs. MTG	Noah Zavolas (3-6)	In his last game with the Shuckers, Brice Turang hits a solo home run.
8/1/2015	W, 2-0	vs. JXN	Jorge Lopez (10-4)	Jorge Lopez becomes the first Biloxi Shuckers pitcher to reach 10 wins in a
			Damien Magnifico (13)	season with eight shutout innings and six strikeouts Brett Phillips goes
				0-for-4 with three strikeouts in his Biloxi debut.
8/1/2016	W, 3-0	at JAX	Taylor Jungmann (1-2)	
			Stephen Kohlscheen (15)	
8/1/2017	W, 3-1	vs. JAX	Hiram Burgos (1-0)	
8/1/2018	L, 7-0 (7)	at PNS	Cody Ponce (6-5)	
8/1/2019	L, 4-0	vs. JAX	Bowden Francis (5-7)	After being traded from the Diamondbacks to the Marlins, Jazz Chisolm makes
	-,			his debut with the Jumbo Shrimp, going 3-for-4 and finishing a double shy of the
				cycle. All told, Chisolm spends 10 straight days in Biloxi as a visiting player.
8/1/2021	L, 11-2	vs. MTG	Carlos Luna (1-1)	Garrett Mitchell hits his second home run at Double-A The Biscuits score
U, 1/2U2 I	L, 11"Z	vo. 1V/ 1 G	Garios Luria (1-1)	seven runs in the ninth.
0/2/2045	1 2 2	at MOD	Issah Parnes (2.5)	SEVELLIUMS III UIE IIIIUI.
8/2/2015	L, 3-2	at MOB	Jacob Barnes (3-5)	In his final start for the Churchara hefers heins assessed to Trials A. W. Olympia
8/2/2016	L, 7-2	at JAX	Tayler Scott (1-2)	In his final start for the Shuckers before being promoted to Triple-A, Wei-Chung
	W 40 0	1637	Mist Dentine (5.4)	Wang allows two runs on five hits in four innings in a no-decision.
0/0/0047	W, 13-0	vs. JAX	Nick Ramirez (5-4)	Johnny Davis goes 5-for-6 as Shuckers rack up a season-high 20 hits in their
8/2/2017	,			largest win of the season.
				Corey Ray is named the Southern League Player of the Month for July after
8/2/2017 8/2/2018	L, 5-1	vs. JAX	Marcos Diplan (1-2)	
		vs. JAX	Marcos Diplan (1-2)	slashing .282/.333/.628/.961 with 11 home runs, 27 RBI, 25 runs scored,
		vs. JAX	Marcos Diplan (1-2)	slashing .282/.333/.628/.961 with 11 home runs, 27 RBI, 25 runs scored, eight doubles and 13 stolen bases His 11 homers and 20 extra-base hits
		vs. JAX	Marcos Diplan (1-2)	
		vs. JAX	Marcos Diplan (1-2)  Cameron Roegner (4-4)	eight doubles and 13 stolen bases His 11 homers and 20 extra-base hits were the most in Minor League Baseball in the month of July.
8/2/2018	L, 5-1			eight doubles and 13 stolen bases His 11 homers and 20 extra-base hits
8/2/2018	L, 5-1			eight doubles and 13 stolen bases His 11 homers and 20 extra-base hits were the most in Minor League Baseball in the month of July.  Ryan Aguilar collects his first AA hit, a leadoff homer against rehabbing Pablo
8/2/2018	L, 5-1			eight doubles and 13 stolen bases His 11 homers and 20 extra-base hits were the most in Minor League Baseball in the month of July.  Ryan Aguilar collects his first AA hit, a leadoff homer against rehabbing Pablo Lopez Cooper Hummel homers in the second and sixth, making him the

				This Date in Shuckers History
Date	Result	Opponent	Shuckers Decision(s)	Notes
8/3/2015	L, 4-3	at MOB	Martin Viramontes (0-1)	In his first start with the Biloxi Shuckers, Adrian Houser allows three runs in 5.2
			, , , , , , , , , , , , , , , , , , , ,	innings on seven hits and six strikeouts.
8/3/2016	W, 3-1	at JAX	Brandon Woodruff (6-6)	With a run allowed in the second inning, Brandon Woodruff's team-record of
			Stephen Kohlscheen (16)	25.2 consecutive scoreless innings comes to an end.
8/3/2017	L, 3-0	vs. JAX	Travis Hissong (0-1)	Chris Mazza throws 8.1 shutout inningsShuckers load the bases in the
				bottom of the 9th but are unable to score.
8/3/2018	W, 3-0	vs. JAX	Trey Supak (3-6)	Trey Supak tosses six scoreless innings Nate Griep records his 28th save,
				becoming the all-time saves leader in Shuckers history.
8/3/2019	L, 5-0	vs. JAX	Drew Rasmussen (1-3)	On Mardi Gras Night, the Shuckers are held to one hit, a single by C.J.
0/2/2021	1.50	DNC	L	Hinojosa to lead off the eighth.
8/3/2021	L, 5-2	vs. PNS	Lucas Erceg (0-4)	Lucas Erceg throws what is a career-high 4.2 innings at the time Garrett Mitchel homers for a second straight day David Hamilton goes 1-3 in his
				Double-A debut.
8/4/2015	W, 3-0	at MOB	Josh Hader (1-0)	In his first start with the Biloxi Shuckers, Josh Hader earns the win with nine
0/ 1/2010	,	at mos	Damien Magnifico (14)	strikeouts in five scoreless innings, while giving up just one hit and walking one.
8/4/2016	L, 8-5	at JAX	Junior Rincon (0-1)	canced an interest of the second seco
8/4/2017	W, 7-6	at MIS	Jorge Lopez (6-7)	Shuckers tie a singe-game high with four stolen basesJohnny Davis
			Matt Ramsey (22)	swipes 34th and 35th of the season.
8/4/2018	L, 5-1	vs. JAX	Daniel Reynolds (2-1)	Nick Neidert strikes out 13 Shuckers over eight innings The lone run is a
				Clint Coulter homer in the second.
8/4/2019	L, 3-1	vs. JAX	Alec Bettinger (5-7)	On Major League rehab with the Shuckers, Brent Suter throws a scoreless 8th
8/4/2021	L, 9-6	vs. PNS	Jesus Castillo (3-6)	Pensacola hits five home runs, including four off Jesus Castillo Both
				Peyton Burdick and Griffin Conine hit two home runs.
8/5/2015	W, 6-2	at MOB	Tyler Wagner (9-5)	With a double to right field in the sixth inning, Orlando Arcia becomes the first
0.000				Shuckers player to reach 30 two-base hits in a season.
8/5/2016	W, 5-4 (10)	vs. PNS	Brooks Hall (4-2)	Biloxi's first-ever bobblehead giveaway features Orlando Arcia's likeness Clint
0/5/0047	W 2.0	-+ 1410	Niels Dessieur (C. 4)	Coulter scores the game-winning run as a pinch runner in the 10th.
8/5/2017	W, 3-2	at MIS	Nick Ramirez (6-4)	Blake Allemand singles home the go-ahead run in the top of the eighth inning.
8/5/2018 8/5/2019	L, 5-4 W, 2-0	vs. JAX vs. JAX	Cody Ponce (6-6) Dylan File (8-1)	Clint Coulter homers for a third consecutive day with a two-run bomb in the 7th.
0/3/2019	VV, Z-U	VS. JAA	Nate Griep (18)	Dylan File extends his scoreless innings streak to 19.1 innings with a seven-inning shutout performance, his third consecutive scoreless outing of at least six frames
			reate onep (10)	Patrick Leonard commits an error in the 2nd, his first error of the year, giving him the I
				ongest errorless streak in SL history (98 games)
8/5/2021	W, 10-2	vs. PNS	Justin Bullock (2-0)	David Hamilton hits a leadoff homer in the bottom of the first, his first
	, =		()	Double-A homer Biloxi hits four home runs and scores five in the seventh.
8/6/2015	L, 4-2	at MOB	Hobbs Johnson (7-5)	
8/6/2016	W, 7-2	vs. PNS	Tayler Scott (2-2)	In his first start since being acquired from the Texas Rangers' organization, Luis
				Ortiz tosses three shutout innings while giving up a hit, issuing three walks and
				striking out three Clint Coulter reaches base all four times and scored a team-
				record four runs.
8/6/2017	W, 6-4	at MIS	Hiram Burgos (2-0)	Troy Stokes Jr. hits second home run of the season, a solo home run in the
0.0.00.0			Jorge Lopez (S, 4)	first inning off Touki Toussaint.
8/6/2018	W, 2-1	vs. JAX	Jeff Ames (1-0)	Trent Grisham singles in Corey Ray in the eighth to give the Shuckers the
0/0/0004	W 4.0	DNO.	Jon Olczak (3)	go-ahead run.
8/6/2021	W, 4-0	vs. PNS	Noah Zavolas (4-6)	Noah Zavolas throws seven scoreless innings David Hamilton homers and
8/7/2015	L, 7-0	vs. MIS	Jorge Lopez (10-5)	Zack Brown throws two perfect innings to finish the game.
8/7/2016	L, 7-0 L, 4-1	vs. PNS	Stephen Peterson (8-4)	
8/7/2017	L, T-1	at MIS	Otephen reterson (0-4)	Game Postponed due to rain
8/7/2019	W, 6-5 (11)	at TNS	Tyler Spurlin (2-1)	Biloxi overcomes a 3-0 first inning deficit with 2 runs in the 2nd and 2 in the 5th A
	, ( )		Daniel Brown (1)	solo homer by Eddy Martinez in the 9th sends the game to extras Each team
			( /	scores a run in the 10th Joantgel Segovia's RBI double gives Biloxi the win.
8/7/2021	L, 4-0	vs. PNS	Carlos Luna (1-2)	David Hamilton steals his first base at Double-A as the Shuckers are held to
				three hits.
8/8/2016	W, 3-1	vs. PNS	Brandon Woodruff (7-6)	
			Stephen Kohlscheen (18)	
8/8/2017		at MIS		Double-Header postponed due to rain.
8/8/2018	L, 6-1	at TNS	Marcos Diplan (1-3)	Corey Ray hits a leadoff home run for the only run of the game for the Shuckers.
8/8/2019	W, 7-4	at TNS	Cameron Roegner (5-4)	Biloxi hits into it's first triple play in franchise history in the top of the sixth.
8/8/2021	W, 5-2	vs. PNS	Braden Webb (4-5)	Six Shuckers' pitchers combine for the victory David Fry doubles and homers.
8/9/2015	W, 7-6	vs. MIS	Yhonathan Barrios (1-0)	
	L2-1	vs. MIS	Brooks Hall (7-8)	
8/9/2016	L, 7-4	vs. PNS	Jorge Lopez (0-2)	
8/9/2018	W, 5-0	at TNS	Conor Harber (1-0)	Conor Harber throws 6.2 scoreless innings in his Double-A debut Corey
0/0/2040	W E O	of TNC	Johan Polinaria (0.4)	Ray comes up a home run shy of the cycle, going 3-for-4.
8/9/2019	W, 5-2	at TNS	Johan Belisario (9-1) Nate Griep (19)	Joantgel Segovia hits his first AA homer in the third Cooper Hummel &
2 2000			Hare Olleh (13)	Weston Wilson go back-to-back in the ninth.
2022 Bil	oxi Shuci	KERS		175
				•

Opponents

<b>Date</b> 8/10/2015	Result W, 5-4	Opponent vs. MIS	Shuckers Decision(s) Damien Magnifico (4-1) Yhonathan Barrios (3)	Notes
8/10/2017	W, 3-2 (11)	vs. TNS	Josh Uhen (4-2)	Dustin DeMuth hits an 11th inning walk-off double scoring Clint Coulter
8/10/2018	W, 3-2 (11)	at TNS	Brad Kuntz (3-2)	Corey Ray homers in the eighth to tie the game Richie Shaffer delivers the
8/10/2019	W, 7-3	at TNS	Jon Olczak (4) Daniel Brown (2-0)	game-winning hit, an RBI double, in the top of the ninth.  With the game tied at 3-3 going to the 9th, Biloxi sends 10 men to the plate, going in front on a C.J. Hinojosa pinch-hit two-RBI double.
8/10/2021	L, 8-2	at MIS	Jesus Castillo (3-7)	Mississippi hits five home runs, including two by Shea Langeliers and two from Drew Lugbauer.
8/11/2015	L, 10-3	vs. MIS	Hobbs Johnson (7-6)	non blew Eughadel.
3/11/2016	W, 4-3	at JXN	Tristan Archer (4-4)	
3/11/2017	L, 6-0	vs. TNS	Luis Ortiz (4-6)	Duane Underwood Jr. allows just one hit over seven shutout innings and the Shuckers are held to just two hits in a shutout loss.
8/11/2018	L, 7-0	at TNS	Zach Davies (0-1)	In a Major League rehab start, Zach Davies allows four runs in five innings of work
8/11/2019	W, 11-7 (10)	at TNS	Nate Griep (6-1)	Dylan File's scoreless inning streak ends in the second when he allows a ru to score Biloxi scores five runs in the 10th on only two hits to complete sweep of the Smokies, the Shuckers 5th sweep of the season.
8/11/2021	L, 6-0	at MIS	Justin Bullock (2-1)	The Shuckers are held to two hits and strikeout 17 times.
8/12/2015	W, 4-1	vs. PNS	Jorge Lopez (11-5)	Brett Phillps puts together a 4-for-4 night, falling a home run shy of the first cycle in Shuckers history.
8/12/2016	L, 3-2	at JXN	Taylor Jungmann (1-3)	
8/12/2017	W, 5-0	vs. TNS	Aaron Wilkerson (10-4)	Aaron Wilkerson strikes out eight over seven shutout innings, becoming the first Shuckers pitcher to reach ten wins on the season.
8/12/2018	L, 5-0	at TNS	Thomas Jankins (9-8)	Biloxi is shutout for a second straight game despite a quality start from Thomas Jankins.
8/12/2021	L, 5-4	at MIS	Braden Webb (4-6)	David Hamilton drives in three with a 3 RBI triple in the fourth With the game tied at 4-4 in the ninth, Wendell Rijo hits a walk off two-run homer However, it is ruled that Rijo did not touch first and he is called out on a challenge, making the scoring play a 'fly out.'
8/13/2015	W, 6-5	vs. PNS	Adrian Houser (1-0) Damien Magnifico (15)	challenge, making the cooling play a my cat.
8/13/2016	L, 5-3	at JXN	Brandon Woodruff (7-7)	Clint Coulter clubs his first Double-A home run for a three-run shot in the 9th.
8/13/2017	2,00	Tennessee	Dianaon modulum (1 1)	Game postponed to 8/14 due to rain
8/13/2019	W, 7-1	vs. MOB	Bowden Francis (6-7)	Bowden Francis allows one hit in five innings and strikes out 11. Biloxi pitching combines to strikeout 18 batters, a season high.
8/13/2021	L, 4-1	at MIS	Carlos Luna (1-3)	The only hit of the game for Biloxi is a solo home run by David Hamilton to lead off the ninth.
8/14/2015	L, 1-0	vs. PNS	Josh Hader (1-1)	Despite out-hitting Pensacola 5-2, Biloxi falls to the Blue Wahoos 1-0.
8/14/2016	L, 5-1	at JXN	Jorge Lopez (0-3)	
8/14/2017	L, 4-1 (7)	TNS	Matt Ramsey (3-3)	lan Rice hits a go-ahead home run in the seventh inning and the Smokies score three runs in the frame.
	W, 1-0 (7)	TNS	Forrest Snow (5-2)	Hiram Burgos, Forrest Snow, Nick Ramirez and Jorge Lopez combine for a
8/14/2018	W, 4-3 (8)	vs. MOB	Jorge Lopez (5) Jon Olczak (7-3)	seven inning no-hitter, the first in Shuckers history. In a makeup game of their 7/2 game, Braden Webb makes his Double-A debut,
				throwing four innings and allowing three runs Trent Grisham comes a triple shy of the cycle and drives in the winning run in the eighth with a two-RBI double.
0/4/4/00/40	L, 4-1 (7)	vs. MOB		One and the state of the state of
8/14/2019 8/14/2021	L, 4-0	vs. MOB at MIS	Lucas Erceg (0-5)	Game postponed due to rain  Biloxi goes 0-for-7 with runners in scoring position as they are held to four hits and strike out 16 times.
8/15/2015	L, 2-1	vs. PNS	Yhonathan Barrios (1-1)	into and other out to times.
8/15/2016	W, 8-3	at JXN	Brooks Hall (5-2)	In his last start with Biloxi before being promoted to Triple-A, Brooks Hall allows two runs in five frames in a winning effort.
8/15/2018	W, 6-5	vs. MOB	Jon Olczak (8-3) Nate Griep (29)	Biloxi scores four runs in the bottom of the sixth to tie the game, sparked by a bases-clearing triple by Clint Coulter Blake Allemand scores the winning run in the eighth on a throwing error by the pitcher.
8/15/2019	W, 3-2 (7)	vs. MOB	Rodrigo Benoit (1-0)	Weston Wilson's delivers a walk off RBI single in the bottom of the 7th
	W, 7-3 (7)	vs. MOB	Clayton Andres (1-0)	Biloxi sends nine men to the plate and scores five runs in the 1st.
8/15/2021	W, 11-3	at MIS	J.T. Hintzen (4-1)	David Hamilton extends his hitting streak to 12 games, going 2-5, 2B, 3B, RBI, 2 R The Shuckers go 9-for-18 w/RISP with 14 singles of 16 hits.
8/16/2015	W, 5-3	vs. PNS	Drew Gagnon (1-0) Damien Magnifico (16)	The Biloxi Shuckers close out their first 10-game homestand with a 5-5 record after going 2-3 against Mobile and 3-2 against Pensacola.
8/16/2017	W, 6-4	at JXN	Quintin Torres-Costa (2-1) Matt Ramsey (24)	Troy Stokes Jr. and Johnny Davis both go 3-for-5 Shuckers score two run in the top of the tenth.
8/16/2018	W, 3-1	vs. MOB	Matt Albers (1-0) Jeff Ames (1)	Blake Allemand reaches base safely four times, going 3-for-3 with a double, an RBI and a run scored In a rehab appearance, Matt Albers throws two perfect innings, striking out five of the six batters he faces.
<b>3</b> *		176		2022 BILOXI SHUCKERS
Sep.				

				This Date in Shuckers History
Date	Result	Opponent	Shuckers Decision(s)	Notes
8/16/2019	W, 8-4	vs. MOB	Daniel Brown (3-0) Nate Griep (20)	Biloxi hits four home runs, including back-to-back homers by Bruce Caldw and C.J. Hinojosa in the 3rd for their 10th straight win, tying a franchise record set earlier in the season.
8/17/2016	W, 3-2	vs. MOB	Luis Ortiz (1-0)	
8/17/2017	W, 4-2	at JXN	Stephen Kohlscheen (19) Jorge Lopez (7-7)	Shuckers tie the game in the top of the ninth and Troy Stokes hits a go-
8/17/2019	L, 4-2	vs. MOB	Rodrigo Benoit (1-1)	ahead solo home run in the tenth.  Mobile scores two in the eighth to snap the Shuckers 10-game winning streak and win the final game ever against the Shuckers.
8/17/2021	L, 2-1	at PNS	Justin Bullock (2-2)	The Shuckers turn four double plays and David Hamilton's hit streak ends 12 games as he goes 0-4.
8/18/2015	W, 3-1	at JXN	Jorge Lopez (12-5) Yhonathan Barrios (4)	· ·
8/18/2016	W, 7-1	vs. MOB	Tayler Scott (3-2)	
8/18/2017	L, 2-1	at JXN	Freddy Peralta (1-4)	Jackson's Frank Duncan throws 8.1 innings allowing just one run on two h
8/18/2018	L, 7-1 (7)	vs. MOB	Cam Roegner (0-1)	The BayBears score five runs in the second before a 1:52 rain delay Blake Allemand has his on-base streak end at nine consecutive plate appearances when he strikes out in the sixth. Jo Adell goes 3-for-4 with two doubles, a hom run and three runs scored for Mobile.
	W, 6-0 (7)	vs. MOB	Thomas Jankins (10-8) Nate Griep (30)	Thomas Jankins becomes the first Shuckers pitcher to double-digit wins in 201 Nate Griep ties a career-high with his 30th save of the season.
8/18/2019	L, 4-0	at MTG	Bowden Francis (6-8)	Three Biscuits pitchers combine to shutout the Shuckers.
8/18/2021	L, 4-3 (13)	at PNS	J.T. Hintzen (4-2)	In his first start, Hayden Cantrelle triples for his first Double-A hit Brian Navaretto hits a game-tying homer in the ninth for Pensacola and the Blue Wahoos win it in the 13th on a J.J. Bleday double.
8/19/2016	L, 10-3	at MOB	Brandon Woodruff (7-8)	
8/19/2017	W, 7-2	at JXN	Jon Perrin (5-2)	In his third game since promotion from Carolina, Jake Gatewood's first hit with th Shuckers is a three-run home run in the second Biloxi scores all seven of their runs in the first two innings.
8/19/2018	W, 4-3	vs. PNS	Jon Olczak (9-3)	Braden Webb allows one run in six innings of work Trent Grisham hits a walk-o home run in the first at-bat of the ninth.
8/19/2019	L, 4-1	at MTG	Dylan File (8-2)	Dylan File takes his first loss since July 7. A Cooper Hummel RBI single breaks uthe shutout in the 8th.
8/19/2021	W, 2-1	at PNS	Leo Crawford (2-5) Braden Webb (3)	Chad Spanberger hits a go-ahead home run in the ninth inning.
8/20/2015	W, 5-1	at JXN	Adrian Houser (2-0)	
	L, 4-0	at JXN	Josh Hader (1-2)	
8/20/2016	W, 7-1	at MOB	Jorge Lopez (1-3)	T T 1 17 5 11
8/20/2017	L, 6-2	at JXN	Forrest Snow (5-3)	Tyrone Taylor hits first home run of the season for the Shucker. The offens
8/20/2018	W, 6-5	vs. PNS	Marcos Diplan (2-4)	collectively goes 0-for-10 with RISP.  In his return from the disabled list, Zack Brown pitches four innings and allows one run Corey Ray drives in a run in the seventh, his 70th RBI of
				the season, becoming the Shuckers single-season RBI leader. Clint Coult hits a go-ahead three-run homer in the eighth. Nate Griep records his 31s
8/20/2019	L, 8-1	at MTG	Cameron Roegner (5-5)	save, setting a new career high in saves. Biloxi is held to one run for a second straight day.
8/20/2021	W, 4-1	at PNS	Lucas Erceg (1-5)  J.T. Hintzen (1)	Lucas Erceg throws five innings and allowes one unearned run on one hit, the longest outing of his career and also pickes up his first career win In
8/21/2015	W, 3-0	at JXN	Tyler Wagner (10-5)	second game back from the IL, Tristen Lutz drives in two.
8/21/2016	L, 11-6	at MOB	Damien Magnifico (17) Angel Ventura (1-4)	
8/21/2017	L, 0-1 (12)	vs. MOB	Jorge Lopez (7-8)	Corbin Burnes allows two hits over eight shutout inningsShuckers are he scoreless on 12 hitsMobile breaks up scoreless tie in the 12th, scoring
8/21/2018	W, 2-1	vs. PNS	Trey Supak (4-6) Nate Griep (32)	a fielding error.  Trey Supak spins six scoreless innings. Corey Ray hits his 26th homer of the year to leadoff the first for Biloxi Trent Grisham's second inning home
8/21/2019	L, 6-5	at MTG	Johan Belisario (9-2)	proves to be the difference.  The benches clear after Ivan Pelaez throws over Alexander Alvarez' head in the
8/21/2021	L, 3-2	at PNS	Braden Webb (4-7)	8th Both Pelaez & Alvarez are ejected Biloxi drops their fifth straight game. Gabe Holt drives in both Shuckers' runs Griffin Conine hits a game tying homer in the ninth for the Wahoos and Demetrius Sims walks off Biloxi wit
				an RBI single.
8/22/2015	W, 2-1	at JXN	Jacob Barnes (4-5)	
8/22/2016	W, 2-1	vs. MIS	Yhonathan Barrios (5) Luis Ortiz (2-0) Stephen Kehleebeen (20)	Stephen Kohlscheen becomes the second reliever in Shuckers history to reco
2 2000			Stephen Kohlscheen (20)	20 saves in a season
2022 Bi	Loxi Shuci	KERS		177

**Shuckers History** 

<b>Date</b> 8/22/2017	Result W, 6-5	Opponent vs. MOB	Shuckers Decision(s) Quintin Torres-Costa (3-1)	Notes  Matt Ramsey records his 25th save of the season.
			Matt Ramsey (25)	•
8/22/2018	W, 6-3	vs. PNS	Zach Davies (1-1) Miguel Sanchez (1)	In a rehab start, Zach Davies throws six innings and allows one run while striking out nine Corey Ray hits his 27th homer of the year and Troy Stokes Jr. hits his 18th
8/22/2019	W, 6-5	at MTG	Clayton Andrews (2-0)	Max McDowell draws a bases-loaded walk in the ninth to force in the winning
8/22/2021	L, 9-1	at PNS	Nate Griep (21) Justin Bullock (2-3)	run and help the Shuckers avoid a sweep.  Griffin Conine hits two homers for Pensacola against the Shuckers The
0/22/2021	2,0 .	arrio	Sustain Bulliotic (2 S)	loss is Biloxi's 61st of the season, guaranteeing the first losing season in
8/23/2015	L, 3-2	vs. MOB	Manny Barreda (1-1)	franchise history.  Orlando Arcia collects two solo homers, but the Shuckers fall in 11 innings.
8/23/2016	W, 2-0	vs. MIS	Taylor Jungmann (2-3) Stephen Kohlscheen (21)	Grando Atola Colloca (No Solo Horioro, Sat the Grando Collando) History
8/23/2017	L, 0-2	vs. MOB	Luis Ortiz (4-7)	Freddy Peralta throws four shutout innings.
8/23/2018	W, 3-2	vs. PNS	Cody Ponce (7-6)	Cody Ponce collects his first professional hit, a double in the sixth. He scores one of the two runs in the inning to put the Shuckers ahead of Pensacola Nat
				Griep locks down his 33rd save to give Biloxi a sweep of Pensacola, the first sweep of the Blue Wahoos in franchise history.
8/23/2019	L, 3-2	vs. MIS	Tyler Spurlin (2-2)	Greyson Jenista hits a pinch-hit solo home run in the 9th to win the game for MI
8/24/2015	W, 2-1	vs. MOB	Jed Bradley (1-1)	Croyour contour no a pinor rin colo none rair in the our to win the gaine for this
8/24/2016	W, 5-0	vs. MIS	Brandon Woodruff (8-8)	
8/24/2017	L, 12-5	vs. MOB	Jon Perrin (5-3)	All five Biloxi pitchers allow at least one run. Shuckers commit three errors
8/24/2018	L, 3-0	at MIS	Thomas Jankins (10-9)	in series loss to Mobile.  Weston Wilson makes his Double-A debut with Biloxi and picks up his first
				Double-A hit in the sixth inning with a single.
8/24/2019	W, 13-4	vs. MIS	Dylan File (9-2)	Trailing 3-0 going to the fifth, the Shuckers score 3 in the 5th, 4 in the 6th
			Jon Olczak (2)	and 6 in the 8th Ryan Aguilar hits a grand slam in the 7th, the lone grand slam of the season for Biloxi and one of just two extra-base hits for the
				Shuckers in the game.
8/24/2021	L, 4-3	vs. RCT	Noah Zavolas (4-7)	Thomas Dillard goes 3-for-4 and doubles twice while scoring a run.
8/25/2015	W, 9-0	vs. MOB	Adrian Houser (3-0)	Nick Ramirez breaks a 36-game homerless drought to start a four-run fourt
				fourth inning.
8/25/2016	W, 3-2	vs. MIS	Josh Uhen (1-0)	Mississippi strikes for two runs in the eighth, ending a stretch of 26 consecutiv scoreless innings pitched by Biloxi.
8/25/2017	W, 4-0	vs. MOB	Cody Ponce (1-0)	Cody Ponce hurls 6.1 shutout innings in first start with the Shuckers since
			Nick Ramirez (3)	promotion from High-A Carolina.
8/25/2018	L, 3-1	at MIS	Zack Brown (9-1)	Zack Brown suffers his only loss of the season, allowing three runs in four innings of work.
8/25/2019	W, 1-0	vs. MIS	Clayton Andrews (3-0)	Biloxi wins on a walk-off wild pitch in the bottom of the ninth.
8/25/2021	W, 1-0	vs. RCT	J.T. Hintzen (5-2) Taylor Floyd (1)	The only run scores in the first on a balk that forces in a run Taylor Floyd records his first Double-A save.
8/26/2015	L, 4-3	vs. MOB	Yhonathan Barrios (1-2)	
8/26/2016	W, 10-6	vs. MIS	Junior Rincon (1-1)	The Shuckers set a team-record with a seven-run eighth inning to turn a 6-deficit into a 10-6 to complete the team's first-ever five-game sweep.
8/26/2017	L, 6-7	vs. JAX	Forrest Snow (5-4)	Johnny Davis goes 4-for-4 with a walk and RBI, his third game with at least four hits on the year.
8/26/2018	L, 2-0	at MIS	Marcos Diplan (2-5)	Biloxi is held to just three hits by Ian Anderson, who strikes out nine in 6.2 inning
8/26/2019 8/26/2021	W, 6-2	vs. MIS vs. RCT	Lucas Erceg (2-5)	Game postponed due to rain  Korry Howell goes 2-for-5 with his first Double-A homer and has a career \
0/20/2021	11, 0 2	VO. 110 1	20000 2100g (2 0)	best 5 RBI.
8/27/2015	W, 8-1	vs. MOB	Tyler Wagner (11-5)	
8/27/2016	L, 4-1	vs. JXN	Luis Ortiz (2-1)	Luis Ortiz allows a run in the first inning, breaking a streak of 17.1 innings without allowing an earned run.
8/27/2017	W, 10-5	vs. JAX	Nick Ramirez (7-4)	The Shuckers offense ties a single-game high with four home runs (Ortega, Betancourt, Nottingham (2))
8/27/2018	W, 7-1	at MIS	Trey Supak (5-6)	Keston Hiura goes 2-for-5 with a triple, a home run and two runs scored.
8/27/2019	W, 3-1 (7)	vs. MIS	Tyler Spurlin (3-2)	Dillon Thomas' two-run homer in the third is the deciding hit.
	L, 9-5 (7)	vs. MIS	Justin Topa (0-2)	After the M-Braves score five runs in the first, Biloxi comes back to tie the game with 2 in the 2nd and 3 in the 3rd Mississippi goes back in front for good with a two-run top of the fourth Mario Feliciano makes his AA debut and reaches base then times, the HDD and a triple in the 6th.
8/27/2021	L, 4-3	vs. RCT	Jesus Castillo (3-8)	three times, two HBP and a triple in the 6th. Jansen Junk of the Trash Pandas takes a perfect game into the ninth inning Korry Howell hits a three-run homer in the ninth, his second straight night with a homer.
8/28/2015	L, 7-1	at MIS	Hobbs Johnson (7-7)	
8/28/2017	W, 7-1	vs. JAX	Freddy Peralta (2-4) Jorge Lopez (6)	Freddy Peralta strikes out 12 batters over six inning, the most strikeouts by a starting pitcher in 2017.

				This Date in Shuckers History
Date	Result	Opponent	Shuckers Decision(s)	Notes
8/28/2018	W, 6-3 (10)	at MIS	Jeff Ames (2-0)	Gabriel Noriega ties the game in the ninth with an RBI single Biloxi scores
0/00/0040				four runs in the top of the tenth to take the series finale from Mississippi.
8/28/2019				Trey Supak is named the Southern League's Most Outstanding Pitcher  Patrick Leonard, Trey Supak and Nate Griep are named Southern League
				Postseason All-Stars.
8/28/2021		vs. RCT		The game is cancelled with the approach of Hurricane Ida
8/29/2015	L, 8-2	at MIS	Drew Gagnon (1-1)	Orlando Arcia sets a team record by extending his hitting streak to 13 games with
				a leadoff double in the ninth inning. The extra-base hit allows the shortstop
				to pass Nathan Orf's 12-game streak from May 25-June 8.
8/29/2016	W, 5-3	vs. JXN	Taylor Jungmann (3-3)	Brandon Woodruff tosses a seven-inning complete game over the Jackson
	111.0.4	0.01	Stephen Kohlscheen (22)	Generals in game two of the doubleheader to become the first Shuckers
0/00/0017	W, 6-1	vs. JXN	Brandon Woodruff (9-8)	pitcher to toss a complete game on the season.
8/29/2017 8/29/2018		vs. JAX		Game Postponed to 8/30 due to weather.  Corey Ray is named the Southern League MVP, Zack Brown is named the
0/23/2010				Southern League's Most Outstanding Pitcher and Mike Guerrero is named the
				Southern League Manager of the Year. It is just the fourth time in Southern
				League history one team has swept all three major awards. Additionally,
				Nate Griep is named a Southern League Postseason All-Star, while Ray and
				Brown are both named to the Postseason All-Star team as well.
8/29/2019	W, 5-3 (11)	at BIR	Tyler Spurlin (4-2)	Biloxi scores two runs in the 11th to claim their 81st win of the season, tied
				for the most in franchise history Cooper Hummel walks three times, Weston
				Wilson hits his team-leading 18th home run and Alec Bettinger doesn't receive
0/00/0004		DOT		a decision after throwing six scoreless innings.
8/29/2021 8/30/2015	W, 4-3	vs. RCT at MIS	Adrian Houser (4.0)	The game is cancelled with Hurricane Ida approaching the Gulf Coast.
0/30/2013	VV, 4-3	at iviio	Adrian Houser (4-0) Yhonathan Barrios (6)	
8/30/2016	L, 3-1	vs. JXN	Jorge Lopez (1-4)	
8/30/2017	L, 1-0 (11)	vs. JAX	Quintin Torres-Costa (3-2)	Shuckers pitching staff combines for 10 scoreless innings before allowing only
	, . ( )		(. ,	run of the game to Jacksonville in the 11th inning.
	L, 4-1 (7)	vs. JAX	Cody Ponce (1-1)	Both defenses commit a combined seven errors with the Shuckers committing four.
8/30/2018	W, 3-2 (10)	ve BID	Jon Olczak (10-3)	Zack Brown throws six innings and allows just one run on four hits Gabriel
0/30/2010	VV, 3-2 (10)	VS. DIIX	3011 Olc2ak (10-3)	Noriega delivers a two-RBI single in the 10th, giving Biloxi their 79th win, the
				most in a single seaon in franchise history.
8/30/2019	L, 6-5	at BIR	Justin Topa (0-3)	After scoring five runs in the first, the Shuckers are held hitless the rest of the
				game Despite the loss, Biloxi clinches the second half South Division Title,
				their fourth consecutive half title.
8/31/2015	L, 3-0	at MIS	Josh Hader (1-3)	Orlando Arcia's team-leading 14-game hitting streak comes to an end with an
				0-for-3 night at the plate.
8/31/2016	W, 2-0	vs. JXN	Angel Ventura (2-4)	Biloxi caps off a 10-game home stand with an 8-2 record to climb back into
			Stephen Kohlscheen (23)	the playoff race. The victory also secures the most wins in a month in
0/04/0047	W 5 0	-+ MOD	A (44. 4)	Shuckers history (18).
8/31/2017	W, 5-2	at MOB	Aaron Wilkerson (11-4)	Wilkerson allows two runs and strikes out six over six innings, concluding his
8/31/2018	W, 7-0	vs. BIR	Braden Webb (1-0)	regular season with a team high 11 wins.  Braden Webb allows just one hit over six shoutout innings. He strikes out ten,
0/31/2010	VV, 1-0	V3. DIIV	Braderi Webb (1-0)	tying a career high, as part of his first Double-A win, including six straight strikeouts
				in the fourth and fifth.
8/31/2019	L, 6-5 (12)	at BIR	Anthony Bender (0-1)	Birmingham scores four unearned runs Weston Wilson hits his team-leading
				19th home run in the fourth.
8/31/2021		vs. MIS		The game is cancelled with the M-Braves dealing with a COVID-19 outbreak.
9/1/2015	W, 5-4	at MIS	Brooks Hall (8-8)	The Shuckers win their final road game of the season to finish with a mark of
			Damien Magnifico (18)	39-30 as the visitors for their inaugural campaign. Orlando Arcia's single in
				the third inning gives the 21-year-old shorstop 150 hits on the season In just
				his fourth Double-A game, Garrett Cooper becomes the first Shucker to record
0/1/2016	1 5 1	ot MIC	Luio Ortin (2.2)	five hits in a game.  A loss ensures the Shuckers will finish with their first losing half in team
9/1/2016	L, 5-1	at MIS	Luis Ortiz (2-2)	history.
9/1/2017	W, 5-2	at MOB	Forrest Snow (6-4)	For the only time in 2017, the Shuckers beat the same opponent by the same
0/ 1/20 11	11,02	at mos	· orroot orion (o 1)	score as the previous night.
9/1/2018	W, 4-0	vs. BIR	Trey Supak (6-6)	Trey Supak tosses six shutout innings, allowing just four hits. Biloxi wins
-			, , v. v.	their 81st game.
9/1/2019	L, 3-0	at BIR	Cameron Roegner (5-6)	Cooper Hummel singles in the first to extend his on-base streak to 24 games.
9/1/2021		vs. MIS		The game is cancelled due to unplayable grounds, the fourth consecutive
				game cancelled for the Shuckers.
9/2/2016	L, 10-0	at MIS	Jon Perrin (0-1)	
9/2/2017	L, 7-3	at MOB	Freddy Peralta (2-5)	
9/2/2018	L, 6-3	vs. BIR	Marcos Diplan (2-6)	
	oxi Shuck		r (= -)	179

## THIS DATE IN SHUCKERS HISTORY...

<b>Date</b> 9/2/2019	Result W, 6-1	Opponent at BIR	Shuckers Decision(s) Bowden Francis (7-8) Luis Contreras (1)	Notes  The Shuckers pick up their 82nd win, a new franchise record With a hit-by-pitch in the fifth, Cooper Hummel's on-base streak moves to 25 games, tied for the longest in Shuckers franchise history Drew Rasmussen throws three hitless frames & Bowden Francis comes out of the bullpen and to earn the win.
9/2/2021	L, 16-8	vs. MIS	Justin Bullock (2-4)	Mississippi hits seven home runs, the most allowed in a game in Shuckers' history Biloxi hits two homer, giving the game nine combined homers.
9/3/2015	L, 11-3	vs. TNS	Hobbs Johnson (7-8)	
9/3/2016	L, 6-2	at MIS	Taylor Jungmann (3-4)	A loss knocks the Shuckers out of the playoff race.
9/3/2017	W, 4-2 (13)	at MOB	Jorge Lopez (8-8) Matt Ramsey (27)	Johnny Davis ties a single-game high with four stolen bases, capping his at 52 swipes on the year.
9/3/2018	L, 6-4	vs. BIR	Conor Harber (1-1)	Despite falling on the final day of the regular season, Biloxi locks up the second half title when Pensacola losses to Tennessee. Corey Ray becomes the first player in Southern League history to lead the league in home runs and stolen bases in a season.
9/3/2021	W, 9-2	vs. MIS	Andy Otero (4-0)	Andy Otero allows one run in 6.0 IP Five Biloxi batters have multiple hits
9/4/2015	W, 7-3	vs. TNS	Yhonathan Barrios (2-2) Damien Magnifico (19)	Orlando Arcia's double in the first inning is the 37th two-bagger by the shortstop on the season. The 21-year-old finishes with three more than Tennessee's
				Willson Contreras to lead the league.
9/4/2016	W, 7-0	at MIS	Brandon Woodruff (10-8)	Brandon Woodruff strikes out nine in seven shutout innings. The Wheeler, Miss. native finishes the season with 173 strikeouts in his time between
				Brevard County and Biloxi, the most in the minors.
9/4/2017	W, 5-0	at MOB	Cody Ponce (2-1) Jon Perrin (1)	Shuckers wrap up the regular season with 14th shutout win on the year, finish with 35-33 second-half record and 71-66 overall record.
9/4/2019	W, 11-10 (10)	vs. PNS	Justin Topa (1-0)	Dillon Thomas hits a walk-off homer in the 10th to win Game 1 against Pensacola.
9/4/2021	L, 6-4	vs. MIS	Zach Vennaro (1-3)	Thomas Dillard hits his first Double-A homer Mississippi scores four in the
				top of the ninth including a go-ahead three-run homer by Drew Lugbauer.
9/5/2015	L, 7-2	vs. TNS	Adrian Houser (4-1)	Adrian Houser's four-game winning streak to start his Biloxi career is snapped as the right-hander allows seven runs (five earned) in two innings.
9/5/2016	W, 4-1	at MIS	Jorge Lopez (2-4) Angel Ventura (1)	Biloxi's win and a loss by the Pensacola Blue Wahoos grants Pensacola the second-half championship, as the Mississippi Braves lose the division title by half a game. The Shuckers finish a half game behind the Braves for the Wild
9/5/2018	W, 4-3	vs. PNS	Cody Ponce (1-0)	Card spot in the South.  Lucas Erceg hits a solo home run in the eighth inning to tie the game at 3-3.  With the bonus runner eliminated in the postseason, Biloxi plays their longes innings game, a 12-inning affair with Pensacola. With the bases loaded in the bottom of the 12th, Max McDowell comes off the bench to deliver a walk-off single.
9/5/2019	W, 4-1	vs. PNS	Dylan File (1-0) Clayton Andrews (1)	Dylan File takes a one-hitter into the ninth inning before giving up a solo hor run to Alex Kiriloff with one out Dillon Thomas and Jake Gatewood both
				homer for a second straight day.
9/5/2021	L, 7-2	vs. MIS	Lucas Erceg (2-6)	Mitch Longo homers for a third time in four games.
9/6/2018	L, 4-1	vs. PNS	Thomas Jankins (0-1)	Vladmir Gutierrez shuts down the Shuckers bats, allowing one run in 7.1 innings Gutierrez also drives in two runs for the Blue Wahoos with a double.
9/6/2019	L, 3-2	at PNS	Bowden Francis (0-1)	After tying the game in the top of the fifth, the Shuckers fall behind for good on a Travis Blankenhorn RBI single in the bottom of the frame.
9/7/2015	L, 2-0	vs. TNS	Josh Hader (1-4)	Despite finishing the season with a 2.79 ERA for Biloxi, Josh Hader finishes with a 1-4 record, including losing his final four decisions.
	W, 3-2	vs. TNS	Yhonathan Barrios (3-2) Damien Magnifico (20)	Needing a win to finish above .500, the Shuckers come away with a 3-2 victor to finish the second half with a 35-34 record Biloxi finishes the year with a 38-30 home record, including 23-20 at MGM Park. Damien Magnifico becomes the first Shuckers' reliever to record 20 saves in a season.
9/7/2018	W, 3-2	at PNS	Jeff Ames (1-0) Nate Griep (1)	Trey Supak walks six batters, but allows just one run in three innings.  Trailing 2-1 in the eighth, Biloxi scores two runs, one on a sacrifice fly by  Trent Grisham and the other on an RBI double by Keston Hiura. Nate Griep
9/7/2019	L, 10-5	vs. PNS	Nate Griep (0-1)	locks down the save in the ninth.  Pensacola scores five in the top of the ninth to force a winner-take-all Game 5
9/7/2021	W, 4-2	at PNS	Jesus Castillo (4-8)	the following night at MGM Park.  Alexander Palma hits a three-run homer in the third Mitch Longo goes 4-for-twith a chapter page 4-for-twith a chapter page 4-for-twith a chapter page 4-for-twith a chapter page 5-for-twith a chapter page 5-for-twith a chapter page 6-for-twith a chapter p
9/8/2018	W, 9-1	vs. PNS	J.T. Hintzen (2) Marcos Diplan (1-0)	with a double and a run scored.  Keston Hiura propels the Shuckers to victory with six RBI in his first two at bats, a three-run homer in the first and a bases-clearing double in the second Marcos Diplan allows just one run on one hit while striking out ten in six innings of work. The Shuckers clinch their second ever trip to the Southern League Championship series.

				This Date in Shuckers History
Date	Result	Opponent	Shuckers Decision(s)	Notes
9/8/2019	W, 8-4	vs. PNS	Anthony Bender (1-0)	After Dillon Thomas is struck in the face with a pitch in the 8th, the Shuckers
				rattle off five runs in the frame to storm back and win the South Division,
				sending them to the Southern League Championship Series for a second straight season.
9/8/2021	W, 5-3	at PNS	Andy Otero (5-0)	The Shuckers tie a franchise record with six stolen bases, including four from
0/0/0004	144.5.0		Robbie Hitt (1)	David Hamilton, tying the individual franchise record for steals in a game.
9/9/2021	W, 5-2	at PNS	Noah Zavolas (5-7) J.T. Hintzen (3)	Noah Zavolas strikes out 11 over 7.0 IP, Thomas Dillard, Korry Howell and Cam Devanney all homer The win is Mike Guerrero's 1,300th regular
			0.1.111112611 (0)	season win.
9/10/2015	W, 4-2	vs. PNS	Jorge Lopez (1-0)	The Biloxi Shuckers win their first ever playoff game thanks to Southern League
0/40/0040	W 0.7	IVAI	Yhonathan Barrios (1)	Pitcher of the Year Jorge Lopez allowing just an unearned run in 6.2 innings.
9/10/2019	W, 9-7	vs. JXN	Clayton Andrews (1-0) Nate Griep (1)	Luis Aviles, playing in centerfield for the first time in his career, goes 5-for-5, scoring four runs and driving in one as the Shuckers claim Game One of the SL
				Championship Series.
9/10/2021	W, 4-2	at PNS	Robbie Hitt (3-1)	Korry Howell homers for a second straight day Zack Brown throws 2.2
9/11/2015	W, 6-0	vs. PNS	Taylor Floyd (2) Adrian Houser (1-0)	scoreless in the start The win gives Biloxi the series win over PNS Adrian Houser dominates Pensacola, becoming the first Biloxi pitcher to record
3/11/2013	¥¥, O-O	V3. 1 1VO	Adrian model (1-0)	a nine-inning complete game. The right-hander takes a perfect game into the
				seventh inning before allowing a leadoff single to Phillip Ervin.
				The Locust Grove, Okla. native finishes the night with only three hits allowed
9/11/2018	W, 7-0	at JXN	Braden Webb (1-0)	and 10 strikeouts.  Biloxi scores two batters into the game on an RBI double by Troy Stokes Jr.
	,			Braden Webb doesn't allow a hit until the seventh inning, throwing six
				shutout frames and striking out seven. Biloxi puts the game out of reach
9/11/2019	L, 6-2	vs. JXN	Anthony Bender (0-1)	with a three-run fifth inning, chasing Generals starter Taylor Widener from the game.  Cooper Hummel ties the game in the bottom of the eighth with a two-RBI
0/11/2010	L, 0 L	VO. 07(14	rataiony bondor (o 1)	single Jackson responds with a four run top of the ninth, including three
				straight RBI doubles.
9/11/2021	L, 6-0	at PNS	Justin Bullock (2-5)	Chad Spanberger's single in the second inning is Biloxi's only hit of the game
9/12/2015	W, 7-5	at PNS	Tyler Wagner (1-0)	The Biloxi Shuckers finish off their first playoff series with a sweep over the Pensacola Blue Wahoos. Biloxi pounds out five runs in the fourth to jump out
				to a 6-0 lead, but Pensacola tallies five runs of its own in the seventh to cut the
0/40/0040	. 70		7.15 (0.4)	game to two.
9/12/2018	L, 7-3	at JXN	Zack Brown (0-1)	Biloxi scores three runs in the top of the first, chasing starter Jon Duplaintier from the game after just 0.2 innings In his last start for the Shuckers, Zack
				Brown allows five runs in 2.1 innings of work without registering a strikeout
				Jackson scores seven unanswered runs to even the series.
9/12/2021	L, 3-2	at PNS	Jesus Castillo (4-9)	Alexander Palma hits a two-run homer in the ninth but the Shuckers drop their series finale against the Wahoos.
9/13/2019	L, 2-0	at JXN	Bowden Francis (0-1)	With a runner at third and two outs in the ninth, Joantgel Segovia lines a ball
				to right field that is caught at a full stretch dive by Ben DeLuzio, keeping the
9/14/2018	L, 12-7	vs. JXN	Thomas Jankins (0.1)	shutout and sealing Game 3 for Jackson.  Jackson scores five in the third thanks in part to back-to-back home runs by
9/14/2010	L, 12-1	VS. JAIN	Thomas Jankins (0-1)	Domingo Leyba and Rudy Flores The Shuckers are held off the board until
				the seventh The teams combine to score 13 runs in the final three innings,
0/44/0040	W 4.2	-4 IVAI	T. I O (4. O)	seven for Biloxi and six for Jackson.
9/14/2019	W, 4-3	at JXN	Tyler Spurlin (1-0) Nate Griep (2)	Tyler Saladino, assigned to the Shuckers on ML rehab, is scratched pregame moving Mario Feliciano up to the three spot. Feliciano delivers an RBI and scores
			Nato Grop (2)	a run Jake Gatewood homers in the fourth, giving him four postseason home
				runs, the most in Shuckers postseason history Four relievers combine to throw
9/14/2021		vs. TNS		4.2 hitless innings and force a winner-take-all Game 5.     The game is cancelled due to rain from Tropical Storm Nicholas.
9/15/2018	L, 3-2	vs. JXN	Nate Griep (0-1)	Kevin Medrano hits a two-run homer in the second at bat of the game Trey
				Supak only allows three more hits in the remainder of his outing, throwing
				5.1 innings Troy Stokes Jr. hits a solo home run in the fourth, and Keston Hiura ties the game in the sixth with an RBI single In the ninth, Marty
				Herum and Dominic Miroglio both single and Evan Marzilli hits a pinch-hit
				double, driving in the winning run for the Generals.
9/15/2019	L, 6-2	at JXN	Drew Rasmussen (0-1)	Biloxi strikes first with a run in the top of the first on an RBI single from
				Weston Wilson In the bottom of the first, Drew Rasmussen allows five runs, recording just one out in the six batters he faces Jackson holds on to clinch
				their second straight SL Championship Series win over Biloxi.
9/15/2021		vs. TNS		The game is cancelled as Tropical Storm Nicholas sits & rains over the Gulf
9/16/2015	W, 7-2	vs. CHA	Jorge Lopez (2-0)	Coast.  The Shuckers continue their perfect start to the postseason with a series-
3/ 10/2013	**, 1-L	13. UIIA	00190 LOPOZ (Z=U)	opening win over the Chattanooga Lookouts in the Championship Series.
				<u> </u>
2022 Bil	oxi Shuci	KERS		181

#### THIS DATE IN SHUCKERS HISTORY...

Date	Result	Opponent	Shuckers Decision(s)	Notes
9/16/2021	L, 6-4	vs. TNS	J.T. Hintzen (5-3)	Mitch Longo goes 2-for-4 with a double, a homer and 2 RBI Andy Otero strikes out nine in five scoreless innings of relief.
9/17/2015	L, 6-1	vs. CHA	Adrian Houser (1-1)	Biloxi suffers its first playoff loss to close out the 2015 season at MGM Park.
9/17/2021		vs. TNS		The game is postponed due to unplayable grounds stemming from rain from the aftermath of Tropical Storm Nicholas.
9/18/2021	W, 4-2 (7)	vs. TNS	Taylor Floyd (1-0)	Chad Spanberger hits a walk-off two-run homer in the bottom of the seventh.
	W, 1-0 (7)	vs. TNS	Robbie Hitt (4-0)	Thomas Dillard draws a bases-loaded walk in the bottom of the seventh to force in the only run of the game and give Biloxi a walk-off in both legs of their doubleheader.
9/19/2015	W, 2-0	at CHA	Tyler Wagner (2-0) Yhonathan Barrios (2)	Yadiel Rivera collects three hits and scores twice to help bring the Shuckers within a win of completing their inaugural season with a championship.
9/19/2021	W, 5-0	vs. TNS	Jesus Castillo (5-9)	Hayden Cantrelle goes 3-for-5 with a triple, 2 RBI and a run scored Mitch Longo triples in a run and is taken out in the sixth Biloxi pitching combines for it's second straight shutout to close the season with a victory.
9/20/2015	L, 4-2	at CHA	Jacob Barnes (0-1)	The Shuckers carry a 2-0 lead into the sixth inning, but the Lookouts strike for four runs in the home half of the frame to help force a game five.
9/21/2015	L, 4-0	at CHA	Jorge Lopez (2-1)	Biloxi drops a winner-take-all match with Chattanooga Jorge Ortega makes his Double-A debut in relief of Jorge Lopez, allowing a run in 3.2 innings.

# MGM PARK FIRSTS SHUCKERS

SHUCKERS	
First Game	6/6/2015 vs Mobile (7:08 first pitch by Tyler Wagner to Jack Reinheimer, K)
	Tyler Wagner (6/6/2015 MOB)
	Kyle Wren, 6/6/2015 vs Mobile (1st inning, R.J. Hively)
First Double	Tyler Wagner, 6/6/2015 vs Mobile (6th inning, Derek Eitel)
First Triple	Nathan Orf, 6/6/2015 vs Mobile (5th inning, R.J. Hively)
	Orlando Arcia, 6/8/2015 Mobile (6th, Shipley)
First Grand Slam	Nick Ramirez, 6/19/2015 Montgomery (8th, Colton Reavis)
	Taylor Green, 6/6/2015 vs Mobile (5th inning, R.J. Hively)
	Nathan Orf, 6/6/2015 vs Mobile (2nd inning, R.J. Hively)
First Strikeout	Nick Ramirez, 6/6/2015 vs Mobile (2nd inning, R.J. Hively)
First Hit by Pitch	Taylor Green, 7/2/2015 vs Mississippi (6th inning, Bryton Trepagnier)
First Stolen Base	
First Caught Stealing	
First Sacrifice Fly	Orlando Arcia, 6/6/2015 vs Mobile (6th, Derek Eitel)
First Sacrifice Bunt	Tyrone Taylor, 6/6/2015 vs Mobile (11th, Keith Hessler)
First Error	
First Cycle	
First 2-Hit Game	Kyle Wren, 6/6/2015 vs Mobile
First 3-Hit Game	
First 4-Hit Game	Brett Phillips, 8/12/2015
First 5-Hit Game	
First Inside-the-Park Home Run	Blake Allemand, 6/9/2017 vs. Jacksonville
	Orlando Arcia, 8/23/2015 vs. Mobile
First 3-Home Run Game	
First 2-RBI Game	
First 3-RBI Game	
First 4-RBI Game	Nick Ramirez (6), 6/19/2015 Montgomery
First Win	Trevor Seidenberger, 6/6/2015 vs Mobile
First Loss	Manny Barreda, 6/7/2015 vs Mobile
First Save	
	Tyler Wagner, 7/31/2015 vs. Jackson
First Nine-Inning Complete Game	Zack Brown, 6/15/18 vs. Mississippi
First Extra-Inning Win	
First Walk-Off Win	

182

MGM PARK FIRSTS	
OPPONENTS	
Opponent First Run	Jack Reinheimer (MOB, 6/6/2015, 1st, Tyler Wagner)
Opponent First Hit	Jack Reinheimer (MOB, 6/6/2015, 1st, Tyler Wagner)
Opponent First Double	Socrates Brito (MOB, 6/6/2015, 1st, Tyler Wagner)
Opponent First Triple	
Opponent First Home Run	Sean Jamieson (MOB, 6/10/21015, 6th, Manny Barreda)
Opponent First Grand Slam	Brennon Lund (MOB, 6/30/18, 9th, Nate Griep)
Opponent First RBI	
Opponent First Walk	Ronnie Freeman (MOB, 6/6/2015, 2nd, Tyler Wagner)
Opponent First Strikeout	
	Joe Maloney (CHA, 4/7/2015, 1st, Josh Hader)
Opponent First Stolen Base	Sean Godfrey (MIS, 7/2/2015, 1st, Jorge Lopez and Parker Berberet)
Opponent First Caught Stealing	Mitch Haniger (MOB, 6/7/2015, 6th, Martin Viramontes/Parker Berberet)
Opponent First Sacrifice Fly	Ronnie Freeman (MOB, 6/6/2015, 9th, Austin Ross)
Opponent First Sacrifice Bunt	Aaron Blair (MOB, 6/7/2015, 3rd, Hobbs Johnson)
Opponent First Error	Brandon Drury (MOB, 6/6/2015, 6th)
	Brandon Drury (MOB, 6/6/2015, Tyler Wagner)
	Gerson Montilla (MOB, 6/10/2015)
Opponent First 4-Hit Game	Phillip Ervin (PNS, 7/17/2016)
Opponent First 5-Hit Game	
	Greyson Jensita (9/2/2021, Mississippi)
Opponent First Win	
	Jimmy Sherfy (6/7/2015, Mobile)
11 0 1	
11	
Opponent First No-Hitter	


## SHUCKERS FIRSTS SHUCKERS

### 

First Pitch	Brooks Hall, 4/9/15 at Pensacola
First Run	
First Hit	
First Double	
First Triple	Orlando Arcia, 4/11/15 at Pensacola (1st, Timothy Adleman)
First Home Run	
First Home Run by Pitcher	Brooks Hall, 4/21/15 G1 vs. JAX in JAX (2nd, Trevor Williams)
First Grand Slam	Nick Ramirez, 6/19/15 Montgomery (8th, Colton Reavis)
First RBI	Orlando Arcia, 4/9/15 at Pensacola (3rd inning, Robert Stephenson)
First Walk	
First Strikeout	Kyle Wren , 4/9/15 at Pensacola (1st inning, Robert Stephenson)
First Hit by Pitch	
First Stolen Base	
First Caught Stealing	
First Sacrifice Fly	Nick Shaw, 4/10/15 at Pensacola (3rd, Daniel Wright)
First Sacrifice Bunt	Brooks Hall, 4/9/15 at Pensacola (3rd, Robert Stephenson)
First Error	Orlando Arcia, 4/10/15 at Pensacola (1st)
First Triple Play	7/19/19 at MOB (1st Inning)
First Cycle	
First 2-Hit Game	Orlando Arcia, 4/9/15 at Pensacola
First 3-Hit Game	
First 4-Hit Game	
First Inside-the-Park Home Run	Blake Allemand, 6/9/17 vs. Jacksonville
	Orlando Arcia, 4/9/15 at Pensacola
	Orlando Arcia, 4/9/15 at Pensacola
First 4-RBI Game	Nick Ramirez (6), 6/19/15 Montgomery
2022 Bil OXI SHUCKERS	183

	Shuckers Firsts
First Win	Brooks Hall, 4/9/15 at Pensacola
First Loss	Jorge Lopez, 4/12/15 at Pensacola
First Save	Wirfin Obispo, 4/17/15 at Mobile
	Tyler Wagner (6 innings), 4/10/15 at Pensacola
First Nine-Inning Complete Game	
First Shutout Win	4/9/15 at Pensacola, 4-0
First No-Hitter	Burgos/Snow/Ramirez/Lopez, 8/14/17 (2) vs. Tennessee (7 inn.)
First Extra-Inning Game	5/1/15 vs Mobile
First Walk-Off Win	

OPPONENTS	
	Beau Amaral (PNS, 4/10, 1st, Tyler Wagner)
The state of the s	Seth Mejias-Brean (PNS, 4/9, 2nd, Brooks Hall)
• • • • • • • • • • • • • • • • • • • •	Sean Buckley (PNS, 4/10, 4th, Tyler Wagner)
	Socrates Brito (MOB, 4/16, 4th, Brooks Hall)
**	
	Jabari Blash (JXN, 5/13, 9th, Eric Marzec)
	Sean Buckley (PNS, 4/10, 1st, Tyler Wagner)
• • • • • • • • • • • • • • • • • • • •	Kyle Skipworth (PNS, 4/9, 2nd, Brooks Hall)
	Jesse Winker (PNS, 4/9, 1st, Brooks Hall)
• • • • • • • • • • • • • • • • • • • •	Rudy Flores (PNS, 4/16, 2nd, Jacob Barnes)
	Socrates Brito (MOB, 4/16, 2nd off Jacob Barnes and Parker Berberet)
	Mitch Haniger (MOB, 4/16, 1st, Brooks Hall and Adam Weisenburger)
Opponent First Sacrifice Fly	Brandon Drury (MOB, 4/16, 4th, Brooks Hall)
• •	
Opponent First Triple Play	
Opponent First Cycle	
Opponent First 2-Hit Game	Sean Buckley (PNS, 4/10, Tyler Wagner)
Opponent First 3-Hit Game	
Opponent First 4-Hit Game	
Opponent First 5-Hit Game	
Opponent First Inside-the-Park Home Run	
Opponent First 2-Home Run Game	Jabari Blash (JXN, 5/13)
Opponent First 3-Home Run Game	
	Robert Stephenson (PNS, 4/9 5.2 IP, 4 H, 3 R, 3 ER, 2 BB, 7 K)
Opponent First Save	Chad Rogers (4/12, Pensacola)
Opponent First Complete Game	
Opponent First Shutout Win	Pensacola Blue Wahoos, 4/12
The state of the s	
11	5/1 vs Mobile BayBears
Opponent First Walk-Off Win	4/16, Mobile BayBears



#### **APRIL 9, 2015 - FIRST GAME AT PENSACOLA**

The Shuckers rode the arm of right-hander Brooks Hall and a 3-for-4 night from Orlando Arcia, which included a pair of doubles and three RBI in a 4-0 shutout win at Pensacola. A pretty good omen for what was to come in the remaining 137 games. Catcher Adam Weiseburger collected the first hit in franchise history with a single in the top of the second inning. The Shuckers wrapped up the historic win and recorded their first of what would tie for a league-best 14 shutouts of the 2015 season.



Adam Weisenburger collects the first hit in team history

# APRIL 14,2015 - BILOXI MEETS ITS TEAM FOR THE FIRST TIME AT "MEET THE SHUCKERS"

For the first time ever, the Shuckers met their fans. More than 1,000 crammed into Beau Rivage's Coast Restaurant for an event that exceeded expectations. Players and coaches were introduced and then signed autographs for the large gathering. Shuck Nation was born! Photos courtesy of Beau Rivage.

#### APRIL 9TH - JUNE 5TH - A 54-GAME ROAD TRIP

The most iconic portion of the 2015 season was probably the historic road trip. The Inaugural Biloxi Shuckers endured a seemingly endless 58-day, 54-game, eight-city road trip that spanned 2,800 miles. The historic road trip was chronicled by numerous publications, which included ESPN. The Worldwide Leader in Sports dedicated time on Sports Center, Baseball Tonight and nine pages in an August edition of ESPN The Magazine to the Shuckers.

The Shuckers won over 60% of the games while on the road (33-21).





Brooks Hall throws the first pitch in franchise history











The team traveled from Pensacola to Mobile, back to Pensacola, to Huntsville, Jackson (TN), back to Huntsville, then Chattanooga, Birmingham and finally ending up in Biloxi on June 6. Over the 2,800-mile pilgrimage 32 players suited up for the Shuckers.

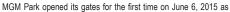
#### JUNE 6, 2015 - THE FIRST GAME AT MGM PARK

It was one of the most historic days for Biloxi, and for that matter, Minor League Baseball. The Shuckers came off the road on June 5th - winning an extra-inning game in Birmingham - loading the bus to Biloxi for the first time since the brief visit on April 14. The Shuckers arrived just before 4 am and would have a full day of ceremony, which served as an end to the 54-game road trip, but beginning of what no one could of ever expected.



The team began their day around

11 am and was part of the GameDay Experience with Biloxi Main Street, including a parade to their new home. The pregame festivities featured Southern League President Lori Webb, Brewers General Manager Doug Melvin, Minor League Baseball Presidnt Pat O'Conner, Mississippi Governor Phil Bryant and many more. ESPN concluded their features of the club on this date and the final piece could not have been scripted any better.





Tyler Wagner threw the first pitch to Mobile's Jack Reinheimer at 7:07 p.m. CT. The Shuckers fell behind by a run in the top of the 14th inning, but Nick Shaw followed a single by Parker Berberet with one of his own, scoring pinch runner and pitcher Brent Suter from second base. Suter took a detour around third base coach and skipper Carlos Subero, but the grinning southpaw eventually scored. Let the celebration begin!



After the season, MiLB.com writers and readers named the Shuckers' homecoming its 2015 "Game of the Year", earning the MiLBy award. Out of over 20,000 games played around Minor League Baseball in 2015 - that was the pinnacle.

#### SOUTHERN LEAGUE RECORD 10 SHUCKERS PLAY IN ALL-STAR GAME

The Shuckers made history with a league-record 10 participants in the Southern League All-Star Game on June 23 at Riverwalk Stadium in Montgomery, AL. Relievers Austin Ross (2/3 IP, 2SO), Damien Magnifico (1/3 IP, 3R, 4H, SO) and 80% of the starting rotation, Brooks Hall (2/3 IP, 2 SO), Hobbs Johnson (2/3 IP, BB),



Jorge Lopez (IP, 2H, R, BB, 2SO) and Tyler Wagner (IP, 2H). Position players Orlando Arcia (0x3, BB), Michael Reed (0x2), Nick Ramirez, 0x3, BB), Adam Weisenburger (1×1) played.

Despite a 9-0 walloping that the North put on the South, the 10 Shuckers broke a Southern League record for participants from one club in an All-Star Game. Kyle Wren and Jaye Chapman were named All-Stars, but had been promoted. The 12 selections tied the 2011 Tennessee Smokies for most since Division vs. Division formatting began in 1999.

#### SHUCKERS WIN FIRST HALF SOUTH CHAMPIONSHIP



The Shuckers clinched the first half South Division title on June 14 at Trustmark Park in Pearl after a 9-0 rout of the Mississippi Braves. The Shuckers won three-straight games against the Braves to clinch what was the clubs sixth straight series. Biloxi outscored their inter-state rival 22-2 and pounded out 42 hits. The Shuckers clinched with six games remaining in the first half and joined only the Double-A Corpus Christi Hooks (HOU) of the Texas League as the first teams in Minor League Baseball to clinch a title in 2015.

The first half title earned MiLB.com's midseason MiLby Award for "Midseason Team of the Year".

#### ARCIA BECOMES MINOR LEAGUE BASEBALL'S BREAKOUT PROSPECT

No player in baseball improved their stock more than Biloxi Shuckers shortstop Orlando Arcia. In December, Arcia was named "Breakout Prospect" of the Year by MiLB.com andis now rated as the 6th-best prospect in all of baseball according to MLB.com. Arcia was named the 2015 Brewers Minor League Player of the Year and was the re-



cipient of the Rawlings Minor
League Gold Glove Award®
for excellence in defense at
shortstop.

Arcia finished the 2015 season with the Shuckers batting .307/.347/.453 with 37 doubles.



seven triples, 8 homers, 69 RBI and 25 stolen bases in 129 games. The 21-year-old finished his campaign leading the Southern league in doubles and ranked among the leaders in several categories including at-bats (2nd, 512), total bases (2nd, 232), extra-base hits (3rd, 52), RBI (4th), batting average (5th), slugging percentage (5th) and runs (5th, 74). He set new career-highs in almost every hitting category including runs, hits, doubles, triples and home runs.

He was named both a midseason and postseason Southern League All-Star in 2015. Arcia was honored with the League's Player of the Week award for May 25-June 1 when he batted .400 (10-25) with 6 runs, 5 doubles, a homer, 5 RBI and 2 walks in 6 games. In addition, he was selected to represent the World Team in the 2015 Futures Game at Great American Ball Park in Cincinnati. Arcia is also ranked as the top prospect in the Milwaukee Brewers organization according to MLB.com.

He was also named the Southern League Player of the Postseason by MiLB.com after going 12-for-30 with 7 extra-base hits and 10 RBI in eight games.

#### SUBERO, LOPEZ EARN YEAR-END AWARDS

2015 Shuckers manager Carlos Subero was named the 2015 Southern League manager of the year and guided the Shuckers to a league-best 78-59 record, South Division title and berth in the Southern League Championship series In early December the Brewers announced that Subero would join Craig Counsell's staff in Milwaukee as first base and infield coach.



Right-handed pitcher Jorge Lopez went 12-5 with a 2.26 ERA in 24 starts for the Shuckers in 2015 and was named the Southern League's Most Outstanding Pitcher and Brewers



Minor League Pitcher of the Year. His 2.26 ERA was only behind teammate Tyler Wagner for the league-lead. The Cayey, Puerto Rico native struck out 137 batters, while walking 52. After going 5-2 with a 3.02 in 12 starts in the first half, the 22-year-old went 7-3 with a 1.59 ERA in his final 12 starts of the year. He finished his campaign tied for the league-lead in wins, placed third in strikeouts and led the league in WHIP (1.10), batting average against (.205) and fewest baserunners per nine innings ratio (10.05).

Lopez was named Brewers Minor League Pitcher of the Month for each of the final three months of the season.

#### SIX SHUCKERS PROMOTED TO MILWAUKEE AFTER CHAMPIONSHIP SERIES

Biloxi pitchers Yhonathan Barrios, Adrian Houser, Jorge Lopez and Tyler Wagner joined infielder Yadiel Rivera and outfielder Michael Reed etched their names in Shuckers' lore as the first six to be promoted to the majors. Wagner became the first and the answer to the trivia question: Who was the first Biloxi Shucker to debut in the majors? His MLB debut was somewhat unforgettable, giving up a first inning long ball to Paul Goldschmidt and suffering through a 3.2 inning performance, yielding five runs. But,

the Brewers won a 17-inning marathon over Arizona, 7-6 and Wagner was immediately optioned back to the minors. Not 12 hours removed from the final game on September 21, the bus swung by Chattanooga's airport, dropping off players who were headed abroad and the six headed for the bigs. The "Biloxi 6" joined the Brewers on the road in Chicago.

Less than 24 hours removed from losing in the Southern League Championship, the "Biloxi 6" were at Wrigley Field, full fledged major league baseball players.



The first of the debuts would come two days later, and from Yadiel Rivera. He started as short and in the top of the second inning against All-Star Michael Wacha, he worked an 11-pitch at-bat and eventually singled through the left side of the infield.

The next debut and third for the Shuckers was reliever Yhonathan Barrios in the eighth inning of the same game. The right-hander acquired by Milwaukee on July 23 struck out Matt Carpenter with an 87 mph changeup.

In two games against the Cardinals, Barrios struck out five over 2.2 shutout innings, 3 hits and no walks.

On September 26th, five Biloxi Shuckers appeared in Milwaukee's 5-1 loss to the Cardinals at Busch Stadium. Wagner started the game and struggled through 4.0 innings, giving up 5 earned runs on 6 hits, 4 walks and no strikeouts, suffering the



loss. Wagner, Barrios, Reed, Rivera and Houser would make an appearance.

In three MLB starts, Wagner, who was the Southern League ERA Champ at 2.25, is 0-2 with an 7.24 ERA, 7 walks and 5 strikeouts in 13 2 IP

The fourth Shucker to debut and second position player was Reed. The 22-year-old from Cedar Park, TX made the of his pinch-hit opportunity with nobody out in the sixth, doubling off of lefty Jaime Garcia.









**y** Follow

With their stadium unfinished, the "Homeless Shuckers" embarked on a 58-day, 54-game road trip es.pn/1WArgT4 9:07 PM - 17 Aug 2015

₹₹ 255 ♥ 502



Fans can relive the enire journey of the Inaugural season and journey to MGM Park with ESPN's Digital Documentary "Home". The feature combines a written story by ESPN's David Fleming, behind the scenes photos from Bill Frakes and Joe Amon, as well as exclusive video and narration from Will Cain. Access the video by visiting BiloxiShuckers com

# BILOXI PRO BASEBALL HISTORY



The 2015 relocation of the Huntsville Stars to Biloxi marked the arrival of the first professional team in the area in almost 90 years. While minor league records were not as exhaustive then as they are today (and many physical documents were lost during Hurricane Katrina in 2005), local historians have been able to piece together the story of Biloxi baseball through newspaper archives and eyewitness accounts.

The history of baseball in the Biloxi area dates back to at least 1892, when amateur teams were first recorded to have played the sport. The first professional baseball team arrived in 1906 as the Gulfport Crabs, an entrant in the Class D Cotton States League. As the lowest level in the minor league system, Class D teams were limited to 14 players, including a player-manager, and required their pitchers to play other positions. The Crabs likely played on a large plot of land bound by 12th Street, 38th Avenue, 15th Street and 42nd Avenue in Gulfport, just south of the present-day Milner football stadium.

After two years of low attendance in Gulfport, half of the team's stake was sold to a group from Biloxi. As a consequence, the team spent the 1908 season split between Gulfport and Biloxi as the Gulfport-Biloxi Sand Crabs. When in Biloxi, the team played at Point Comfort Park (bound by Oak and Maple Streets on the east and west, and 8th and 9th Streets on the south and north). Though the move helped increase attendance, the Cotton States League folded before the 1909 season and Biloxi was once again left without a team.

While there was no permanent baseball in Biloxi for many years, several teams visited the area for Spring Training. The Detroit Tigers prepared for the season in Gulfport from 1913 to 1915, and the Atlanta Crackers of the Southern Association trained in nearby Bay St. Louis.

By 1922, the Cotton States League had been revived and in 1926 the Brookhaven (MS) Truckers moved to the Coast area to become the **Gulfport Tarpons**. The new franchise played on the same grounds in Gulfport, which had by then been built up to a fairground that seated 2,500 spectators. Despite the improved accommodations, Gulfport's population was simply too small to support a team. Ownership once again proposed an agreement with Biloxi to split the team, but Biloxi instead devoted their baseball funds toward the creation of a new facility in the hopes of attracting Spring Training teams. The Tarpons moved to El Dorado, Arkansas to become the Lions before the 1929 season. Economic stress brought about by the Great Depression caused the Cotton States League to fold once again in 1932.

After its final brush with full-time professional baseball, the coast area became a frequent Spring Training site for several Major and Minor league teams in the days before the Cactus and Grapefruit Leagues. The Baltimore Orioles and Albany Senators of the International League called Gulfport their southern home, as did the aforementioned Atlanta Crackers. The new stadium in Biloxi, built on Naval Reserve land populated with oak trees for ship construction, hosted the Casey Stengel-managed Toledo Mud Hens (American Association) for its first two springs. Joe Cronin and the major league Washington Senators (American League) occupied Biloxi Stadium for the next six springs, including their pennant-winning 1933 season (The last pennant for any D.C. baseball team until the 2019 Washington Nationals World Series Title). The Milwaukee Brewers of the American Association, market predecessors of the current Shuckers parent club, trained in Biloxi in 1937 before the Philadelphia Phillies (National League) closed out the Spring Training era in 1938. In 1941, the land surrounding Biloxi Stadium was claimed by the Department of War for the construction of Keesler Air Force Base.

Several semi-pro teams kept baseball alive in Biloxi, Gulfport and D'Iberville in the years that followed, and Biloxi hosted the Southern Negro League's Biloxi Dodgers from the 1940s to the 1980s. After the turn of the 21st century, an effort spearheaded by Biloxi native and former MLB catcher Barry Lyons scheduled regular exhibition games between local teams in order to generate interest in a revival of professional baseball.

Though preliminary efforts to move a Southern League franchise to Biloxi were put on hold after the devastation of Hurricane Katrina, allocation of funds from a BP response grant following an oil spill allowed for the construction of a state-of-the-art stadium in downtown Biloxi. With a home in place, the sale of the Huntsville Stars to food services executive Ken Young on December 18, 2014 brought a team to MGM Park and began a new era of Biloxi baseball. An exciting 2015 season saw the Biloxi Shuckers reach the Southern League championship and 2016 was highlighted by an exhibition game against the Milwaukee Brewers, the first visit by an MLB team since 1937. Moving forward, the Shuckers will honor their history while looking to make history of their own.

#### BILOXI/GULFPORT PROFESSIONAL BASEBALL

Year	League	CLASS	W-L	Finish	Manager	Stadium
1906	Gulfport Crabs/Cotton States League	D	58-61	4th	Lincoln Stickney, John Bolin, Earlie Miller	Gulfport Fairgrounds
1907	Gulfport Crabs/Cotton States League	D	68-67	4th	George Leidy, Link Stickney	Gulfport Fairgrounds
1908	Gulfport-Biloxi Sand Crabs/Cotton States League	e D				Gulfport Fairgrounds Point Comfort Park
1926	Gulfport Tarpons/Cotton States League	D	1H 31-31	5th	Henry "Cotton" Knaupp,	Gulfport Fairgrounds
			2H 26-36	8th	Jack Ryan, Clarence Nemitz	
1927	Gulfport Tarpons/Cotton States League	D	1H 31-29	3rd	Joe P. "Doc" Evans	Gulfport Fairgrounds
			2H 26-35	5th		
1928	Gulfport Tarpons/Cotton States League	D	1H 34-21	2nd	Henry "Cotton" Knaupp	Gulfport Fairgrounds
			2H 16-44	7th		

#### Players of Note

#### Orth "Buck" Collins (OF. P)

1906 Gulfport Crabs

1904 New York Highlanders (now Yankees)

1909 Washington Senators

#### Art Goodwin (P)

1907 Gulfport Crabs

1905 New York Highlanders (now Yankees)

#### Henry "Jack" Lively (P)

1906 Gulfport Crabs

1907-08 Gulfport-Biloxi Sand Crabs 1911 Detroit Tigers

#### Thomas "Tom" Reilly (SS)

1906 Gulfport Crabs 1907-08 Gulfport-Biloxi Sand Crabs 1908-09 St. Louis Cardinals

1914 Cleveland Naps (now Indians)

#### Jack Ryan (P)

1906-07 Gulfport Crabs 1908 Cleveland Naps (now Indians)

1909 Boston Red Sox 1911 Brooklyn Dodgers

## Virgil "Spud" Davis (C)

1926 Gulfport Tarpons 1928 St. Louis Cardinals 1928-33 Philidalphia Phillies 1933-36 St. Louis Cardinals 1937 Cincinnati Reds

1938-39 Philadelphia Phillies 1940-41, 1944-45 Pittsburgh Pirates Grand Celebration Fourth of July Firemen's Picnic t Comfort Park, Bilox

Come one! Come all!



#### Joe P. (Doc) Evans (3B. OF)

1915-22 Cleveland Indians

1923 Washington Senators 1924-25 St. Louis Browns (now Baltimore Orioles)

1927 Gulfport Tarpons

#### Don Flinn (OF)

1917 Pittsburgh Pirates 1926 Gulfport Tarpons

#### Henry "Cotton" Knaupp (SS)

1910-11 Cleveland Naps (now Indians) 1911-17, 1919-23 New Orleans Pelicans 1926, 1928 Gulfport Tarpons

- Helped the Pelicans to three Southern Association Championships (1911, 1915, 1923)

Holds records for most games played (1,476), most sacrifices (333) and most put-outs for second basemen (3,198) in Pelicans history - Only player in the history of the Southern Association credited with an unassisted triple play.

#### Fred "Dixie" Walker (OF, 3B)

1928 Gulfport Tarpons (First minor league team) 1933-36 New York Yankees 1936-37 Chicago White Sox 1938-39 Detroit Tigers 1939-47 Brooklyn Dodgers

1948-49 Pittsburgh Pirates



Murch; 3, Krebs; 4, Schultz; 5, Halland; 6, Reney; Mascot; 10, Carlin; 11, McManus; Roberts; 2, Murch; 3, Krebs; 4, Schultz; 5, Hahand, J. Lively; 8, Tenney; 9, Gardner, Mascot; 10, Carlin; 11, McManus; Gilks, Mgr.; 13, Gettinger; 14, Groffus.

GULFFORT (MISS.) TEAM—COTTON STATES LEAGUE.

Thalmann & Hannie, Photo.

The 1908 Gulfport-Biloxi Sand Crabs

**Shuckers History** 

1908 Roster and Stats from BaseballReference.com						
BATTERS	Age	G	AB	Н	AVG	
Walter Blanchfield	21	58	204	54	.265	
James Boyd		75	254	61	.240	
William Bruner		15	42	5	.119	
Oscar Burkett		30	99	17	.172	
Tom Carlin		17	73	16	.219	
Daniel Daley		50	168	28	.167	
William Evans		74	249	55	.221	
*Tom Gettinger	39	53	194	43	.222	
*#Bob Gilks	43	98	366	84	.230	
William Graffius		79	268	67	.250	
Joe Holland		118	454	115	.253	
Raymond Krebs	24	98	337	69	.205	
*Jack Lively	23	68	208	62	.298	
Red Murch	30	114	390	96	.246	
*Tom Relly	23	95	365	100	.274	
Henry Schultz		39	118	15	.127	
Pitchers	Age	G	W	L	W-L%	
William Bruner		15	7	8	.467	
Oscar Burkett		26	14	10	.583	
*Jack Lively	23	37	20	15	.571	
Harry Roberts	13	13	7	4	.636	
Henry Schultz		36	18	18	.500	

\*Played in Major League Baseball #Player/Manager

#### 1908 Cotton States League

Columbus Discoverers Jackson Senators Meridian Ribboners Monroe Municipals Vicksburg Hill Climbers The New York Times, August 22nd, 1944

#### ROBERT J. GILKS, 78, OLD BASEBALL STAR

BRUNSWICK, Ga., Aug. 21 (#)

—Robert J. (Bobby) Gilks, former
scout for the New York Yankees and a Southern Association manager, died at his home near here last night at the age of 78.

In 1903, 1904 and 1906 he piloted the Shreveport club of the Southern Association, and in 1914, the Montgomery team in the same league.

For many years Mr. Gilks was Southern section scout for the Yankees, being succeeded in 1923 Yankees, being succeeded in 1923 by Johnny Nee, present scout. George Pipgras, noted Yankee pitcher and now an umpire-in the American League, was one of the outstanding players signed by Mr. Gilks.

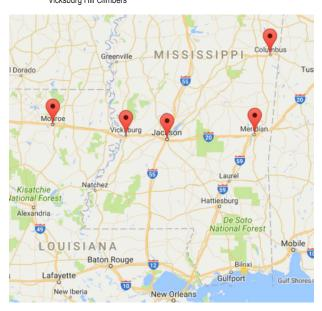
Mr. Gilks was one of the "Old Orioles," having played with Bal-timore in the National League in 1892 and 1893 when John J. Mc-Graw, Willie Keeler and Joe Kel-Graw, Willie Reeler and Joe Rel-ley and Wilbert Robinson were breaking in as youngsters. One of his teammates was Bill Clarke, the veteran baseball coach at Prince-

veteran baseball coach at Princeton.


Before playing in Baltimore,
however, Mr. Gilks had become famous as a pitcher and outfielder at
Cleveland. He was the first outfielder to make the play—regarded then as most daring—of trapping a ball to gain a force play on
the bases. He was so skillful at it
that he figured in double plays on
many occasions. He was also one
of the first outfielders to make an
unassisted double play.

of the first outriences to make an unassisted double play.

Mr. Gilks was the first player to make two two-base hits with the bases full in one game, performing the feat on Aug. 5, 1890, at Cleveland. It has been equaled only three times in fifty-four years.







During the 1953 offseason, Jackie Robinson embarked on what would be his final barnstorming tour, and made a stop in Biloxi on November 2, 1953. The tour went through 32 cities across Virginia, North Carolina, Tennessee, Alabama, Mississippi, Louisiana and Florida.

On the tour, Robinson played against a team of Negro League All-Stars. His team featured plenty of Major Leaguers, including 2022 Hall of Fame inductee Gil Hodges, Luke Easter and Al Rosen of the Cleveland Indians, Bobby Young of the Baltimore Orioles and Ralph Branca of the Detroit Tigers.

Robinson and his All-Stars got underway at 8 pm on November 2. 1953 at the Lee Street Diamond. It was estimated by the Sun Herald that over 9.000 fans turned out to see the contest. Luke Easter hit a two-run homer in the bottom of the first inning and Jackie Robinson

drove in Gil Hodges in the bottom of the eighth inning to give his All-Stars a 6-5 victory.

Already a National League MVP and five-time All-Star by the time he passed through Biloxi, Robinson would help the Dodgers to their first World Series title two years later, defeating the New York Yankees in seven games in the 1955 World Series.

Along with being retired by every team in Major League Baseball, Robinson's number 42 is the only number retired for the Biloxi Shuckers.



Jackie Robinson and Luke Easter in Norfolk, VA during their 1953 tour (Photo: Linwood B. Maddrey)

The Sun Herald, Nov. 3, 1953

# Robinson Stars Edge Negro Nine 6 To 5 At Biloxi

Big Luke Easter of the Cleveland Indians blasted a home run, Gil Hodges of the Brooklyn Dodgers rapped a double off the boards, and Jackie Robinson drove in the winning run with a sharp single through the box Monday night as Jackie Robinson's All-Stars edged past the Negro League All-Stars 6-5, at Biloxi.

One of the largest crowds ever Robinson's stars knotted the to witness any sport activity on count in their half of the sixth the Biloxi High School athletic with a single tally and scored the field turned out to the Lee Street diamond to see the Big Leaguers in action. An announcement in- came in the eighth when Hodges formed the fans that over 9,000 walked to open the inning, stole were in attendance.

Playing without the services of Al Rosen of the Cleveland In-Al Rosen of the Cleveland In- fans by King Tut, the Clown dians who had been listed on the Prince of Baseball, who works roster, but who had not joined the team because of a back ailment, the Robinson Stars exploded for four runs in the first frame and dwarf. Their entics provided the crowd with laughs when the game added single tallies in the sixth and eighth to eke out their 6-5 ver-

The Negro stars opened the scor- Stars would probably make Biing in the top half of the hello loxi a regular stop on the winter frame when they pushed across two runs with the aid of only one hit. A hit batsman, a single, a fielders choice and two walks accounted for the runs.

But in the bottom half of the initial frame the crowd got its moneys worth when Luke Easter uncorked on a two-one pitch to send it sailing over the right field fence for a home run, the only four ply blast of the game.

Bobby Young, Baltimore Oriole (formerly St. Louis Browns) second baseman, had walked just prior to Easter's four master, so when Big Luke uncorked his powerful drive, the score was knotted at 2-2.

The Robinson squad went on to add two more runs in the first frame. Gil Hodges reached first on an error and scored on Neil's double to right. McNeil later scored on Glenn's sharp single over second. However, the Negro League stars

caught up in the second frame when they pushed across two markers, and later took a brief lead in the sixth inning when they scored one more run.

winning run in the eighth.

A fitting climax to the game second, and scored on Robinson's sharp single through the box.

Entertainment was provided with the Indianapolis Clowns during the regular season, and his sidekick, BeBop, a pocket size dwarf. Their entics provided the was progressing slowly. Sidney Wasserman, road man-

ager for the troup, said that the circuit in the future. He said that he was well pleased with the turnout and that Biloxi's ball diamond was as good as he had seen in the south.



A postgame autograph session of Jackie Robinson in Norfolk, VA (Photo: Virginian-Pilot File Photo)

**Shuckers History** 

#### BILOXI DODGERS (SOUTHERN NEGRO LEAGUE)

The Negro Southern League, sometimes known as the Gulf Coast Negro League, operated as a semi-professional league from 1936 to 1986, with league entrants from Mobile, Alabama to Jackson, Mississippi. The Biloxi Dodgers, Pascagoula Merchants, Moss Point Monarchs and Gulfport Angels represented the Coast area in the league.

The Biloxi Dodgers played their home games at Lee Street Diamond on the land currently occupied by the southern end of the Ray and Joan Kroc Corps and Community Center, generally playing doubleheaders on Sunday's between 2 pm and 8 pm. The Dodgers were owned by Roselle Horne, who ran and owned the Streamline Barber Shop. According to Roselle's daughter, Kay, "My dad ate and slept baseball. The barbershop was a hub to come and talk baseball."

Roselle had a color TV in the barber shop partially to bring in business but also so people could watch baseball on TV. Horne was a massive Los Angeles Dodgers fan, hence the reason for choosing the name for the Biloxi franchise. More than owning the team, Horne loved mentoring young men in the community and used the Dodgers to help do that.

Many former Dodgers' players went on to professional success. Lionel Antoine played for the Dodgers before going on to play tight end at Southern Illinois. He was drafted third overall by the Chicago Bears in the 1972 Draft and was converted to offensive tackle. He played for the Bears from 1972 to 1978, appearing in 68 games, including 39 starts. Nathaniel Puryear, a right-handed pitcher, went to Stillman College after playing with the Dodgers and was selected in the second round of the 1976 draft by Cleveland. Puryear would pitch in the Southern League on two occasions, starting 20 games for the Chattanooga Lookouts in 1978 before returning to Chattanooga in 1982. The righty actually concluded his career in the Brewers' organization, pitching for Class-A Stockton in the California League in 1983.

The Dodgers also featured Johnny Thompson, Randolph 'Kitty Kat' Peyton, Shelby Barnes, Ephron Lee, Stanley Buckley, Gary Dronet and Kevin Burdine and were led for most of their time by manager William Windham.

The Negro Southern League holds the unique distinction of being integrated in reverse. Some white baseball players, like former Braves and Cardinals scout Lefty O'Neal, played on teams that were predominantly black in a transition period after Jackie Robinson broke the color barrier. O'Neal detailed his experience with the Biloxi Dodgers in his book "Dreaming of the Majors - Living in the Bush," in which he said "I will forever be grateful to Mr. Horne the barber, who was willing to break the color barrier and allow us to play for his team. He saw talent and didn't worry about color... A part of me will always be at Main Street and Lee Street, in Biloxi, Mississippi, and the players and fans will always have a special place in my heart."







League jerseys on May 12, 2016

#### **Spring Training Sites**

-	Biloxi Stadium (on sit	e of Keesler Air Force B	ase)		
Year	Team	League	Level	Year	٦
1928	Toledo Mud Hens	American Association	AA	*1913	[
1929	Toledo Mud Hens	American Association	AA	1914	
1930	Washington Senators	American League	MLB	1915	[
1931	Washington Senators	American League	MLB	1920	1
1932	Washington Senators	American League	MLB	**1920s	1
**1933	Washington Senators	American League	MLB	1931	E
1934	Washington Senators	American League	MLB	1932	E
1935	Washington Senators	American League	MLB	1935	1
1937	Milwaukee Brewers	American Association	AA	1935	F
1938	Philadelphia Phillies	National League	MLB		

\*\* In 1933, Washington won its last American League pennant while training in Biloxi that spring. No other Washington D.C. club in either the American or National League has won another one since that season.

#### Gulfport Fairgrounds Ballpark

el_	Year	Team	League	Level
Ā	*1913	Detroit Tigers	American League	MLB
Α	1914	Detroit Tigers	American League	MLB
В	1915	Detroit Tigers	American League	MLB
В	1920	Milwaukee Brewers	American Association	AA
В	**1920s	Memphis Chicks	Southern Association	Α
В	1931	Baltimore Orioles	International League	AA
В	1932	Baltimore Orioles	International League	AA
В	1935	Atlanta Crackers	Southern Association	Α
Α	1935	Albany (NY) Senators	International League	AA

- \* The Tigers included Hall of Famer Ty Cobb, manager Huey Jennings, Sam Crawford, George Moriarty and many others.
- \*\* The Chicks trained in Gulfport sometime between 1921 and 1930 according to Ray M. Thompson's article of April 18, 1958 on the Washington Senators training at Biloxi.



Thousands came from across the region and neighboring Louisiana and Alabama to watch professional baseb at the Gulfport grass diamond created on the county Fair Grounds to lure the national teams. This circa-1915 posteard shows the entrance.



om the Airport Light I ower and next to this tower was the Biloxi Airport Hangar, a building which still exists at present-day Keelser, Just so Photo by Tony Ragu Photo by Tony Ragu





other nationally-prominent baseball teams trained there. The tents on the field were those of

## 1933 Washington Senators



2022 BILOXI SHUCKERS

195

SUN	MON	TUE	WED	THU	FRI	SAT
					1	2
)	4	5	6	7	e PNS	PNS
PNS	11	MIS 6 York	MIS 6 Years	MIS 6:35au	MIS	MIS
MIS 105mm	10	BIR	BIR	BIR	BIR	BIR
BIR	25	PNS 6-Year	PNS 6 Hear	PNS 635es	PNS	PNS

SUN	MON	TUE	WED	THU	FRI	SAT
PNS		MTG	MTG	MTG	MTG	MTG
MTG	9	BIR 6.05He	BIR	BIR	BIR	BIR Elicat
BIR	16	MIS	MIS	MIS	MIS	m MIS
MIS	23	MTG 6 Mere	MTG	MTG	MTG	MTG
MTG SOSee	30	PNS				

## JUINE

SUN	MON	TUE	WED	THU	FRI	SAT
			PNS	PNS	PNS	PNS
PNS	4	TNS	TNS GENERAL	TNS	TNS	TNS
TNS	D	cha	SHA	CHA	CHA	čha
CHA	10	PNS	PNS	PNS	PNS	PNS
PNS SOUR	27	MIS MIS	MIS G Year	MIS G Sten		



**BIR BIRMINGHAM BARONS CHA CHATTANOOGA LOOKOUTS** 

RCT ROCKET CITY TRASH PANDAS THE TENNESSEE SMOKIES



SUN	MON	TUE	WED	THU	FRI	SAT
					MIS	MIS
MIS	MTG	5	MTG	MTG	MTG	MTG
MTG	11	TNS	TNS	TNS	TNS	INS TNS
TNS	58	19	20	23.	PNS	PNS
PNS	25	MTG	MTG	≓ MTG	MTG	MTG
MTG						

SUN		TUE	WED	THU	FRI	SAT
	1	MIS	MIS	MIS	MIS	MIS
MIS	8	RCT	RCT	RCT 635mm	RCT	RCT
RCT	15	MTG	MTG	MTG	MTG	MTC
m MTG	22	CHA	CHA	CHA	CHA	CHA
CHA	29	RCT	RCT			-

## SEPTEMBER

SUN	MON	TUE	WED	THU	FRI	SAT
				RCT	RCI	RCT
RCT	5	MIS 635es	MIS 635m	MIS	MI	MIS 6 Flow
MIS	13	PNS	PNS	PNS	PN:	PNS
PNS	FIR	EWO	RKS	HOM	E /	AWAY



**BLX BILOXI SHUCKERS** 

MIS MISSISSIPPI BRAVES

MTG MONTGOMERY BISCUITS PNS PENSACOLA BLUE WAHOOS



